















2009 Arizona State Sun Devil Baseball Statistics Summary for Arizona State (as of Jun 09, 2009) (All games)

		Reco	rd: 49-12 Home: 36-4 A	way: 10-	-6 Neu	tral: 3-2	2 Pa	c-10:	21-6							
Date	Opponent	Score	Player	avg	gp-gs	ab	r	h	2b	3b	hr	rbi	bb	hbp	so	sb-att
2/20	WISCONSIN-MILWAUKEE	w 15-3	28 Kipnis, Jason	.385	59-58	221	71	85	20	4	16	71	48	7	30	26-30
2/21	WISCONSIN-MILWAUKEE	w 13-5	23 Ruettiger, Johnny	.356	46-25	87	25	31	4	2	1	13	23	4	16	12-15
2/21	WISCONSIN-MILWAUKEE	w 14-1	55 Ramirez, Carlos	.349	61-61	218	59	76	13	2	18	72	42	8	48	3-4
2/22	WISCONSIN-MILWAUKEE	w 11-0	20 Ruiz, Abe	.345	32-14	55	10	19	4	2	1	19	9	1	12	2-2
2/24	#15 MISSOURI TIGERS	w 3-1	37 Maggi, Drew	.319	57-45	163	60	52	5	5	0	21	38	4	28	20-22
!2/26	#15 MISSOURI TIGERS	w 2-1	11 Newman, Matt	.315	60-57	219	41	69	15	1	7	54	33	0	46	20-22 5-8
!2/27	NORTHERN ILLINOIS	w 6-1	•						_			-			_	
!2/28 !3/1	#22 OREGON STATE #15 MISSOURI TIGERS	w 6-3 L 2-5	30 Torrez, Riccio	.298	50-38	141	24	42	8	2	6	37	16	6	34	4-4
3/5	HOLY CROSS	L 2-5 w 15-0	49 Calhoun, Kole	.292	59-52	195	49	57	15	2	9	42	39	5	32	10-15
3/6	HOLY CROSS	w 13-0 w 12-1	46 Workman, Andy	.292	32-13	48	11	14	4	0	0	7	10	4	9	2-4
3/7	HOLY CROSS	w 12-1 w 11-3	25 Wilson, Zach	.269	36-26	78	7	21	3	1	0	8	6	3	18	0-0
#3/10	vs Kansas State	L 2-6	2 MacPhee, Zack	.266	60-56	192	46	51	6	1	4	36	37	7	35	7-14
#3/11	vs Kansas State	w 12-1	29 Torrez, Raoul	.250	56-51	168	39	42	7	1	1	26	23	11	45	15-21
#3/13	vs Kansas Jayhawks	w 9-4	22 McDonald, Jared	.246	54-34	118	24	29	5	4	5	20	23	1	24	4-7
#3/14	vs Kansas Jayhawks	L 2-3														
#3/15	vs Kansas Jayhawks	w 12-10	13 Barnes, Austin	.438	19-1	16	4	7	0	1	0	2	1	0	2	1-1
*3/20	ARIZONA WILDCATS	w 4-1	8 Leake, Mike	.303	15-8	33	10	10	4	1	0	4	2	0	7	0-0
*3/21	ARIZONA WILDCATS	w 7-3	4 Murphy, Mike	.222	9-6	18	1	4	1	0	0	5	1	1	3	0-0
*3/22	ARIZONA WILDCATS	w 23-9	3 Swagerty, Jordan	.147	20-5	34	7	5	1	0	3	10	5	1	8	0-0
*3/27	at USC Trojans	w 2-1	15 Magee, Brandon	.000	13-0	12	3	0	0	0	0	0	2	2	10	0-0
*3/28	at USC Trojans	w 10-1	Totals	.305	61	2016	491	614	115	29	71	447	358	65	407	
*3/29	at USC Trojans	L 2-8														
3/31 4/1	#1 CAL STATE FULLERTON #1 CAL STATE FULLERTON	L 5-7 W 3-1	Opponents	.233	61	2031	221	473	80	8	29	200	145	53	561	34-52
4/1 ?*4/3	at Washington	w 3-1 w 3-1		(400) 5			,			-\	_					
*4/4	at Washington	w 3-1 w 12-1	LOB - Team (489), Opp	` '			,	, .		,		•	, .			
*4/5	at Washington	w 6-2	Ramirez 1, Barnes 1, O										2,			
4/7	at #1 Arkansas	L 3-7	McDonald 1, Ruettiger	1, Swage	erty 1, R	amirez	1, O	pp (4).	Pick	ed off	- Ru	iz 2,				
4/8	at #1 Arkansas	L 7-8	McDonald 1, Calhoun 1	, Torrez,	Ra. 1.											
*4/10	WASHINGTON STATE	w 13-3														
*4/11	WASHINGTON STATE	w 11-1	Player	era	w-I	арр	gs (cg sh	sv		ip	h	r	er	bb	so
*4/12	WASHINGTON STATE	L 4-10	8 Leake, Mike	1.36	16-1	17	16	7 2	: 0	132	2.2	79	23	20	21	<u>150</u>
*4/17	STANFORD CARDINAL	w 14-6	45 Spence, Josh	2.33	9-1	16	13	2 0	1	88	8.2	78	29	23	25	109
*4/18	STANFORD CARDINAL	w 7-2	56 Franzblau, Jason	2.40	3-2	19	6	1 1			8.2	51	18	13	15	42
*4/19	STANFORD CARDINAL	w 6-3	40 Lambson, Mitchell	2.77	8-3	29	1	1 0	-		4.2	50	26	23	23	86
4/21	HAWAI'I RAINBOWS	w 17-2	43 Blair, Seth	3.16	7-2	16	13	0 0			7.0	68	40	27	29	78
*4/24	at Cal Golden Bears	w 3-1	3 Swagerty, Jordan	4.55	4-1	23	5	0 0			7.0 5.1	63	34	28	13	47
*4/25	at Cal Golden Bears	L 6-10	0 ,													
*4/26	at Cal Golden Bears	w 6-5	11 Newman, Matt	4.59	2-1	11	7	0 0	-		3.1	47	21	17	5	22
4/29	at Arizona Wildcats	w 20-3	48 Annino, Tony	0.00	0-0	1	0	0 0	0		1.0	1	2	0	0	1

ı iayei	CIA	44-I	app	<u>yə</u>	<u> </u>	311	31	ıρ			CI	טט	30
8 Leake, Mike	1.36	16-1	17	16	7	2	0	132.2	79	23	20	21	150
45 Spence, Josh	2.33	9-1	16	13	2	0	1	88.2	78	29	23	25	109
56 Franzblau, Jason	2.40	3-2	19	6	1	1	0	48.2	51	18	13	15	42
40 Lambson, Mitchell	2.77	8-3	29	1	1	0	5	74.2	50	26	23	23	86
43 Blair, Seth	3.16	7-2	16	13	0	0	1	77.0	68	40	27	29	78
3 Swagerty, Jordan	4.55	4-1	23	5	0	0	4	55.1	63	34	28	13	47
11 Newman, Matt	4.59	2-1	11	7	0	0	0	33.1	47	21	17	5	22
48 Annino, Tony	0.00	0-0	1	0	0	0	0	1.0	1	2	0	0	1
35 Preach, RJ	0.00	0-0	1	0	0	0	0	1.0	0	0	0	1	0
51 Borup, Jake	2.25	0-0	8	0	0	0	0	8.0	4	4	2	3	6
58 Brule, Kyle	2.79	0-0	10	0	0	0	1	9.2	11	8	3	1	7
36 Ishida, Jeeter	3.52	0-0	7	0	0	0	0	7.2	10	5	3	7	7
49 Calhoun, Kole	11.57	0-1	11	0	0	0	0	7.0	11	11	9	2	6
Totals	2.78	49-12	61	61	11	6	12	544.2	473	221	168	145	561
Opponents	7.78	12-49	61	61	1	0	8	513.1	614	491	444	358	407

PB - Team (5), Ramirez 5, Opp (15). Pickoffs - Team (13), Lambson 5, Leake 3, Spence 2, Borup 1, Ramirez 1, Blair 1, Opp (5). SBA/ATT - Ramirez (33-48), Spence (8-10), Lambson (7-9), Blair (5-9), Leake (3-6), Swagerty (3-5), Newman (3-4), Franzblau (1-4), Ishida (4-4), Barnes (1-1), Borup (0-1).

Score by innings	1	2	3	4	5	6	7	8	9	EX	Total
Arizona State	56	62	62	50	59	64	37	66	34	1	491
Opponents	11	22	21	25	22	25	32	35	28	0	221

at #22 Oregon State

at #22 Oregon State

at #22 Oregon State

SAN DIEGO TOREROS

SAN DIEGO TOREROS

WINTHROP EAGLES

WINTHROP EAGLES

5/10 WINTHROP EAGLES

*5/15 OREGON DUCKS

*5/16 OREGON DUCKS

*5/17 OREGON DUCKS

5/20 at Arizona Wildcats

*5/22 UCLA BRUINS

*5/23 UCLA BRUINS

*5/24 UCLA BRUINS

~5/31 ORAL ROBERTS

~5/29 KENT STATE

w 4-2

L 3-4

L 5-10

w 8-7

w 7-6

w 14-3

w 10-9

w 5-0

w 9-0

w 10-2

w 8-0

w 9-3

w 4-0

L 4-10

w 6-5

w 17-6

w 8-3

w 7-4

w 8-2

4-1

ORAL ROBERTS

#13 CLEMSON

#13 CLEMSON

*5/1

*5/2

*5/3

5/5

5/8

5/9

~5/30

86/6

Attendance: Home 125082 (avg 3207); Away 59520 (avg 2834); Total 184602 (avg 3076).

^{~ =} NCAA Tempe Regional (Tempe, Ariz.)

^{! =} DeMarini Invitational (Tempe, Ariz.)

^{# =} Coca-Cola Classic (Surprise, Ariz.)

^{? =} Safeco Field (Seattle, Wash.)

^{* =} Conference game

Win-loss breakouts: Day 15-5; Night 34-7; vs Left 15-1; vs Right 34-11;

[&]amp; = NCAA Tempe Super Regional (Tempe, Ariz.) 1-run games 7-3; 2-run games 6-1; 5+run games 28-4; Extra inns 1-0; Shutouts 6-0. Current streak: Won 6; Longest winning streak: 10; Longest losing streak: 2.





Arizona S	State	Universit	y Quick	Facts
-----------	-------	-----------	---------	--------------

Location	Tempe, Ariz.
Enrollment	67,082
Founded	1885
Nickname	Sun Devils
Colors	Maroon and Gold
Conference	Pacific-10
Home Field (Capacity)	Packard Stadium(3,879)
Packard Dimensions	LF: 339 CF: 395 RF: 339
President	Dr. Michael Crow
Vice President of Athletics	Lisa Love

Baseball Staff

Duoobuii Otaii	
Head Coach	Pat Murphy
Record at ASU (years)	627-282-1 (14+)
Div. I Career Record (years)	945-398-2 (21+)
Overall Career Record (years)	998-455-4 (24+)
Assistant Head Coach	Tim Esmay (9th year)
Assistant Coach	Andy Stankiewicz (3rd year)
Assistant Coach	Josh Holliday (2nd year)
Athletic Trainer	Kenny McCarty (11th year)
Strength Coach	Jim Mancuso
Baseball Office Number	(480) 965-3677

2009 Team Quick Facts

2009 Record	49-12 (.803)
Home Record	36-4
Away/Neutral Record	13-8
2009 Pac-10 Record (Finish)	
Home Record	
Away Record	8-4
National Seeding	#5

Arizona State Postseason History

NCAA Tournament Appearances	33 (including 2009)
NCAA Tournament Record	153-64 (.705)
CWS Appearances	21 (including 2009)
National Championships	5 (1981, '77, '69, '67, '65)
CWS Runner-Up Finishes (last)	
CWS Third-Place Finishes (last)	5 (2005)
College World Series Record	59-34 (.634)
Regional Titles	17
Last Time to Host Regional	

Baseball History

First Year of Baseball	1907 (7-2); 1959 (28-18)
Overall All-Time Record	2,577-1,236-6 (1907-P)
Early Record	333-345-5
Modern Record	2,244-890-1 (1959-P)
Packard Stadium Record	999-269-1 (1972-P)

Media Relations Information

Assistant Director (Baseball Contact)	Randy Policar
Policar's E-Mail	randy.policar@asu.edu
Policar's Direct Line	(480) 965-6594
Policar's Cell Phone	(480) 734-7793
Address	Carson Center; Room 131
	Tempe, AZ 85287-2505
Media Relations Phone	
Media Relations Fax	(480) 965-5408
ASU Athletic Website	www.thesundevils.com

2009 COLLEGE WORLD SERIES June 13-24, 2009 Omaha, Nebraska

Johnny Rosenblatt Stadium





CREDITS:

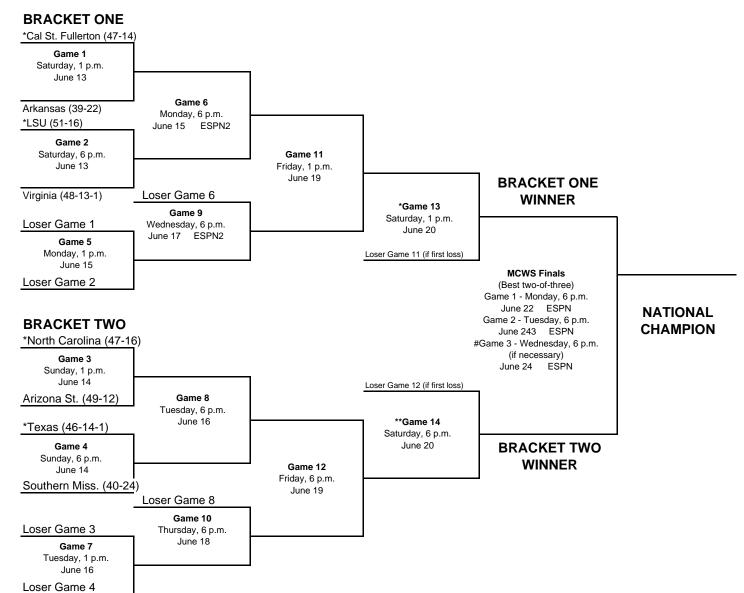
THE 2009 COLLEGE WORLD SERIES MEDIA GUIDE WAS COMPILED BY RANDY POLICAR AND MATT STOREY...ALL PHOTOGRAPHS BY JASON WISE AND NATE POLICAR...SPECIAL THANKS TO STEVE KIRKMAN, LESLIE POLICAR, JANET CALDWELL, KAREN CALDWELL, REGINA VERLENGIERE, RONALD HUDSON, BUCKY CUNNINGHAM, TAYLOR RENFRO, MARK BRAND, DOUG TAMMARO AND KATHY ALFORD. THE GUIDE IS DEDICATED TO THE MEMORY OF BOB EGER, WHO WILL BE WITH ARIZONA STATE IN OMAHA IN SPIRIT.





2009 National Collegiate Division I **BASEBALL CHAMPIONSHIP**

Johnny Rosenblatt Stadium, Omaha, Nebraska June 13 - 23/24



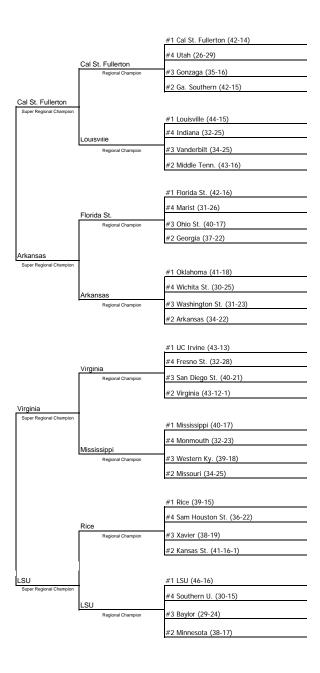


Men's College World Series (MCWS) June 13-23/24 Omaha, Nebraska Double Elimination First-Round Pairings Best-of-Three MCWS Finals



National Top Eight Seeds

- **1.** Texas (41-13-1)
- 2. Cal St. Fullerton (42-14)
- 3. LSU (46-16)
- 4. North Carolina (42-16)
- 5. Arizona St. (44-12)
- 6. UC Irvine (43-13)
- 7. Oklahoma (41-18)
- 8. Florida (39-20)







Arizona State Sun Devil Baseball 2009 Roster

Position Roster (25)

PIT	CHERS	POS	B/T	HT	WT	YR/EXP	Hometown (High School/Last School)
3	Swagerty, Jordan	RHP/UTL	B/R	6-2	170	Fr./HS	Sachse, Texas (Prestonwood Christian Academy)
8	Leake, Mike^C	RHP/UTL	R/R	6-0	170	Jr./2V	Fallbrook, Calif. (Fallbrook)
36	Ishida, Jeeter	RHP	R/R	6-1	200	Fr./HS	Honolulu, Hawai'i (Punahou)
40	Lambson, Mitchell	LHP	L/L	6-1	190	Fr./HS	Tualatin, Ore. (Tualatin)
43	Blair, Seth	RHP	R/R	6-2	190	So./1V	Rock Falls, Ill. (Rock Falls)
45	Spence, Josh^	LHP	L/L	6-1	170	Jr./TR	Victoria, Australia (St. Joseph's College/CAC)
51	Borup, Jake	RHP	R/R	6-5	210	Fr./RS*	Mesa, Ariz. (Mountain View)
56	Franzblau, Jason^	RHP	R/R	5-10	200	Sr./1V	Louisville, Ky. (Trinity/Winthrop)
58	Brule, Kyle	RHP	R/R	6-2	200	So./1V	Chandler, Ariz. (Marcos de Niza)
CAT	CHERS	POS	B/T	HT	WT	YR/EXP	Hometown (High School/Last School)
13	Barnes, Austin	C	R/R	5-9	160	Fr./HS	Riverside, Calif. (Polytech)
55	Ramirez, Carlos^	C	R/R	5-11	210	Jr./TR	Tucson, Ariz. (Sunnyside/Chandler-Gilbert)
76	Pollak, Andrew#	C	R/R	6-0	200	Fr./RS*	Chandler, Ariz. (Corona del Sol)
INF.	ELDERS	POS	B/T	HT	WT	YR/EXP	Hometown (High School/Last School)
2	MacPhee, Zack	INF	R/R	5-9	180	Fr./HS	Phoenix, Ariz. (Sandra Day O'Connor)
20	Ruiz, Abe	INF	L/R	6-3	215	Fr./HS	Pacific Grove, Calif. (Pacific Grove)
22	McDonald, Jared^	INF	L/R	6-1	180	Jr./TR	Tucson, Ariz. (Sahuaro/Pima CC)
25	Wilson, Zach	INF	R/R	6-1	200	Fr./HS	Long Beach, Calif. (Wilson)
29	Torrez, Raoul^C	INF	R/R	5-11	185	Jr./2V	Phoenix, Ariz. (Brophy Prep)
30	Torrez, Riccio	INF	R/R	6-0	195	Fr./HS	Phoenix, Ariz. (Brophy Prep)
37	Maggi, Drew	INF	R/R	6-0	175	Fr./HS	Phoenix, Ariz. (Brophy Prep)
	FIELDERS	POS	B/T	HT	WT	YR/EXP	Hometown (High School/Last School)
11	Newman, Matt	OF/LHP	L/L	5-10	170	So./1V	Glendale, Ariz. (Brophy Prep)
15	Magee, Brandon	OF	L/R	6-0	230	Fr./HS	Corona, Calif. (Centennial)
23	Ruettiger, Johnny	OF	L/L	6-2	175	Fr./HS	Joliet, Ill. (Joliet Catholic Academy)
28	Kipnis, Jason^	OF/INF	L/R	6-0	180	Jr./1V*	Northbrook, Ill. (Glenbrook North/Kentucky)
46	Workman, Andy	OF	R/R	6-2	195	So./1V	Chandler, Ariz. (Hamilton)
49	Calhoun, Kole^	OF/LHP	L/L	5-10	200	Jr./TR	Buckeye, Ariz. (Buckeye/Yavapai CC)
* - F	las utilized redshirt year, '	^ - Draft eligibl	e in 2009	, # - will n	niss 2009 s	season with inju	ry, C - Team Captain

Head Coach: 42 - Pat Murphy (15th year)

Assistant Head Coach: 10 - Tim Esmay (9th year)

Assistant Coaches: 17 - Andy Stankiewicz (3rd year), 32- Josh Holliday (2nd year)

Sports Medicine/Rehabilitation: Kenny McCarty (12th year)

Strength & Conditioning: Jim Mancuso (14th year), Rich Wenner (14th year)

Pronunciation Guide

Jason FRANZBLAU - Franz - BLOW (like Cow)

Jake BORUP - Bore - up

Kyle BRULE - Brool

Drew MAGGI - Maj-ee

Brandon MAGEE - Muh-gee

Andrew POLLAK - Paul - Luck

RICCIO Torrez - Ree-see-oh

Johnny RUETTIGER - Roo-tig-uhr

Andy STANKIEWICZ - Stank - UH - witz

Numerical

- Zack MacPhee, INF Jordan Swagerty, RHP/UTL
- Mike Leake, RHP/UTL
- 11 Matt Newman, OF/LHP
- Austin Barnes, C
- 15 Brandon Magee, OF
- Abe Ruiz, INF
- Jared McDonald, INF
- 23 Johnny Ruettiger, OF
- 25 Zach Wilson, INF
- Jason Kipnis, OF/INF
- 29 Raoul Torrez, INF
- Riccio Torrez, INF
- Jeeter Ishida, RHP
- Drew Maggi, INF
- Mitchell Lambson, LHP
- 43 Seth Blair, RHP
- 45 Josh Spence, LHP
- Andy Workman, OF 46
- 49 Kole Calhoun, OF/LHP
- Jake Borup, RHP 51
- Carlos Ramirez, C
- Jason Franzblau, RHP Kyle Brule, RHP
- 76 Andrew Pollak, C

By Position

Catchers	. 1
Pitchers	12
Infielders	. 7
Outfielders	. 7
Utility* *players with multi-positions included	. 2
*players with multi-positions include	d

By Class

Semors	1
Juniors	7
Sophomores	4
Freshmen1	

12

By State

California	5
Illinois	3
Texas	1
Kentucky	1
Hawai'i	
Oregon	1
Augtmolia	1

Batting

Lefties9	
Righties 15	
Switch 1	

Pitching

Righties	<u>. A</u>	7
Lefties		4





Arizona State Baseball In Postseason Play

Postseason Summary	
NCAA Appearances	33
All-Time NCAA Record 153-	64
Regional Appearances	.27
Regional Titles	17
Record in Regionals74-	
Record in Super Regionals	7-5
CWS Appearances	
CWS Titles	
Record at CWS59-34 (.63	34)

2009

Regional, at Tempe, Ariz. ASU 17, Kent State 6 ASU 4, Oral Roberts 1 ASU 8, Oral Roberts 3

Super Regional, at Tempe, Ariz. ASU 7, Clemson 4 ASU 8, Clemson 2

Regional, at Tempe, Ariz. ASU 9, Stony Brook 7 ASU 15, Oklahoma 3 ASU 12, Oklahoma 0

Super Regional, at Tempe, Ariz.

ASU 12, Fresno State 4 Fresno State 8, ASU 6 Fresno State 12, ASU 9

Regional, at Tempe, Ariz. ASU 5, Monmouth 3 ASU 9, UC Riverside 2 ASU 19, Nebraska 7

Super Regional, at Tempe, Ariz. ASU 4, Mississippi 3 ASU 7, Mississippi 1

2007 College World Series

ASU 5, UC Irvine 4 Oregon State 12, ASU 6 UC Irvine 8, ASU 7 (10)

Regional, at Houston, Texas Baylor 3, ASU 2 ASU 13, Prairie View A&M 4 Baylor 7, ASU 2

2005

Regional, at Tempe, Ariz. ASU 9, East Carolina 6

ASU 11, Coastal Carolina 3 ASU 9 Coastal Carolina 5

Super Regional, at Fullerton, Calif.

Fullerton 3, ASU 2 ASU 6, CS Fullerton 2 ASU 9, CS Fullerton 8

2005 College World Series

Nebraska 5, ASU 3 ASU 4, Tennessee 2 ASU 8, Nebraska 7 (11) ASU 6, Florida 1 Florida 6, ASU 3

Regional, at Fullerton, Calif.

Pepperdine 15, ASU 5 ASU 6, Minnesota 4 CS Fullerton 5, ASU 0

Regional, at Tempe, Ariz. ASU 14, Central Conn. State 2 ASU 15, New Mexico State 0 ASU 16, UNLV 1

Super Regional, at Fullerton, Calif.

CS Fullerton 5, ASU 1 ASU 7, CS Fullerton 6 CS Fullerton 7, ASU 1

Regional, at Mesa, Ariz. ASU 6, San Diego 3 Houston 8, ASU 4 ASU 11, San Diego 1 Houston 8, ASU 3

Regional, at Fullerton, Calif.

ASU 11, Texas Tech 3 CS Fullerton 13, ASU 3 Texas Tech 9, ASU 8

Regional, at Tempe, Ariz. ASU 15, Miami (Ohio) 7 ASU 3, Texas 1

Texas 6, ASU 4 Texas 9, ASU 7

Regional, at Wichita, Kansas ASU 8, Arkansas 4 Oklahoma St. 13, ASU 8 ASU 6, Wichita St. 4 ASU 13, Oklahoma St. 5 ASU 3, Georgia Tech 1

1998 College World Series May 29 - ASU 11, Florida St. 10 May 31 - ASU 9, Miami 2 June 3 - ASU 14, Long Beach St. 4 June 6 - USC 21, ASU 14 **Second Place**

Regional, at Coral Gables, Fla. ASU 10, Florida International 2 ASU 3, Florida 2 ASU 10, Miami 3 Miami 7, ASU 6 Miami 6, ASU 5

Regional, at Knoxville, Tenn. ASU 8, Western Carolina 6 ASU 7, Wright State 4 ASU 10, Tennessee 5 ASU 5, Tennessee 4 (10)

1994 College World Series June 4th - ASU 4, Miami 0 June 6th - Oklahoma 6, ASU 3 (11) June 7th - ASU 9, Miami 5 June 9th - Oklahoma 6, ASU 1

Regional, at Tempe, Ariz. ASU 13, George Mason 4 ASU 6, Minnesota 5 ASU 9, CS Northridge 0 ASU 12, St. John's 2

1993 College World Series June 5th - Wichita St. 4, ASU 3 (11) June 7th - Oklahoma St. 6, ASU 5

Regional, at Wichita, Kan.

CS Northridge 5, ASU 1 Wichita State 3, ASU 1

Regional, at Tempe, Ariz. ASU 12, Pennsylvania 1 ASU 11, Loyola Marymount 9 Oklahoma State 17, ASU 9 ASU 8, Washington St. 6 (10) Oklahoma State 10, ASU 5

Regional, at Waterbury, Conn. ASU 5, George Washington 0 ASU 15, Pennsylvania 4 LeMoyne 4, ASU 2 Arkansas 1, ASU 0

Regional, at Tempe, Ariz. Evansville 1, ASU 0 ASU 13, Oklahoma 6 ASU 27, UNLV 8 ASU 11, Pepperdine 4 ASU 10, Pepperdine 5

1988 College World Series
June 3rd - ASU 4, California 2
June 5th - Wichita St. 7, ASU 4
June 7th - ASU 10, Florida 1
June 8th - ASU 4, Wichita St. 3 (10)
June 10th - ASU 19, Wichita St. 1
June 11th - Stanford 9, ASU 4
Second Place

Regional, at Tempe, Ariz. ASU 9, SW Missouri 5 ASU 9, UCLA 3

ASU 4, Pepperdine 2 ASU 14, UCLA 4

1987 College World Series May 29th - Oklahoma St. 8, ASU 3 May 31st - Florida St. 3, ASU 0

Regional, at Tempe, Ariz. ASU 8, Washington State 4 ASU 15, Hawaii 11 ASU 5, Stanford 4

1984 College World Series

June 2nd - ASU 9, Miami 6 June 5th - ASU 23, Oklahoma St. 12 June 7th - Texas 8, ASU 4

June 8th - CS-Fullerton 6, ASU 1

Regional, at Tempe, Ariz. ASU 19, Brigham Young 11 ASU 8, CS-Fullerton 0

ASU 7, Fresno State 2

1983 College World Series

June 4th - Alabama 6, ASU 5 (11) June 5th - ASU 7, Maine 0 June 8th - ASU 6, Oklahoma St. 5 June 10th - Alabama 6, ASU 0 **Third Place**

1982

Regional, at Tempe, Ariz.

ASU 6, San Diego State 1 Cal St.-Fullerton 10, ASU 9 ASU 9, Houston 5 Cal St.-Fullerton 8, ASU 7

Regional, at Tempe, Ariz.

ASU 9, Gonzaga 6 ASU 18, Cal St.-Fullerton 9 ASU 12, Cal St.-Fullerton 7

1981 College World Series May 30th - ASU 11, Texas 2 June 2nd - ASU 4, Mississippi St. 3 June 5th - Oklahoma St. 11, ASU 10 June 6th - ASU 10, S. Carolina 7 June 7th - ASU 12, Texas 3 June 8th - ASU 7, Oklahoma St. 4 **Title #5**

1978
Regional, at Tempe, Ariz.
UNLV 17, ASU 10
ASU 14, Washington State 8
ASU 30, UNLV 5
ASU 17, Gonzaga 1
ASU 11, Gonzaga 4

1978 College World Series

June 3rd - ASU 13, St. John's 2 June 4th - ASU 7, Oral Roberts 6 June 6th - USC 5, ASU 2 June 7th - ASU 13, Miami 3 June 8th - USC 10, ASU 3 **Second Place**

Regional, at Tempe, Ariz. ASU 6, Cal State-Fullerton 2 ASU 11, Washington St. 7 ASU 3, Washington St. 2

1977 College World Series

1977 College World Series
June 10th - ASU 10, Clemson 7
June 13th - S. Illinois 3, ASU 2
June 14th - ASU 8, Minnesota 4
June 16th - ASU 6, S. Carolina 2
June 17th - ASU 10, S. Illinois 0
June 18th - ASU 2, S. Carolina 1
Title #4

Regional, at Tempe, Ariz. ASU 13, Gonzaga 2 ASU 11, Memphis St. 4 ASU 12, Minnesota 5

1976 College World Series

June 12th - ASU 7, Arizona 6

June 13th - E. Michigan 2, ASU 1 June 15th - ASU 9, Wash. St. 3 June 16th - ASU 7, Maine 0 June 18th - Arizona 5, ASU 1

ASU 18, Washington St. 2 ASU 20, Puget Sound 3 Washington St. 8, ASU 7 ASU 5, Washington State 1

1975 College World Series June 6th - ASU 5, CS-Fullerton 3 June 8th - ASU 5, Texas 2 June 11th - S. Carolina 6, ASU 3 June 12th - ASU 1, Oklahoma 0 June 13th - S. Carolina 4, ASU 1

District 7, at Mesa, Ariz. ASU 14, Denver 1 ASU 14, Denver 0

1973 College World Series
June 8th - ASU 3, Penn State 1
June 10th - ASU 3, Minnesota 0
June 11th - USC 3, ASU 1
June 12th - ASU 6, Texas 5
June 13th - USC 4, ASU 3
Second Place

District 7, at Mesa, Ariz. ASU 8, Weber St. 1 ASU 5, Weber St. 0

1972 College World Series

June 10th - ASU 2, Iowa 1 June 11th - ASU 1, Oklahoma 0 June 12th - ASU 1, Oklailoline June 12th - ASU 1, Temple 0 June 15th - USC 3, ASU 1 June 16th - USC 1, ASU 0

District 7, at Mesa, Ariz.

Second Place

ASU 7, Idaho 1 ASU 3, Idaho 2

1969 College World Series June 13th - Texas 4, ASU 0 June 14th - ASU 2, UCLA 1 June 17th - ASU 4, Massachusetts 2 June 18th - ASU 4, NYU 1
June 19th - ASU 4, NYU 1
June 20th - ASU 10, Tulsa 1
Title #3

District 7, at Phoenix, Ariz. ASU 11, Air Force 0 Air Force 5, ASU 2 ASU 6, Air Force 0

1967 College World Series June 12th - ASU 7, Oklahoma St. 2 June 13th - ASU 8, Boston College 1 June 14th - ASU 5, Stanford 3 June 16th - Houston 3, ASU 0
June 17th - ASU 4, Stanford 3
June 18th - ASU 11, Houston 2
Title #2

1965

District 7, at Phoenix, Ariz. ASU 7, Colorado St. 2 ASU 12, Colorado St. 3

1965 College World Series June 7th - ASU 14, Lafayette 1 June 8th - ASU 13, St. Louis 3 June 9th - ASU 13, 3t. Louis 3 June 9th - ASU 9, Ohio St. 4 June 10th - ASU 6, 5t. Louis 2 June 11th - Ohio St. 7, ASU 3 June 12th - ASU 2, Ohio St. 1 **Title #1**

District 7, at Colorado Springs, Colo. ASU 6, Air Force 1 ASU 7, Air Force 6

1964 College World Series June 9th - Missouri 7, ASU 0 June 12th - ASU 5, Mississippi 0 June 13th - Maine 4, ASU 2



2009 Sun Devil Baseball

Back-to-Back-to-Back Pac-10 Champions (2007, 2008, 2009)

ASU Media Relations (P) 480-965-6592 (F) 480-965-5408

Baseball Contact: Randy Policar E-Mail: Randy.Policar@asu.edu Website: www.TheSunDevils.com

 2009 Record
 49-12

 Home Record:
 36-4

 Away/Neutral Record:
 13-8

 2009 Pac-10:
 21-6

 Head Coach:
 Pat Murphy

 (15th Season/627-282-1)

2009 Schedule & Results

DATE	OPPONENT	RESULT/TIME
2/20	Wisconsin-Milwaukee	W, 15-3
2/21	Wisconsin-Milwaukee	W. 13-5
2/21	Wisconsin-Milwaukee	W, 14-1
2/22	Wisconsin-Milwaukee	W, 11-0
2/24	Missouri (#15/#10/#17)	W, 3-1
2/26	Missouri (#15/#10/#17)	# W, 2-1 W, 6-1
2/27	Northern Illinois#	W, 6-1
2/28	Oregon State (#22/#14/#	
3/1 3/5	Missouri (#15/#10/#17) Holy Cross	# L, 2-5 (8) W, 15-0
3/6	Holy Cross	W, 12-1
3/7	Holy Cross	W, 11-3
3/10	vs. Kansas State (NR/#1	10/#14)% L. 2-6
3/11	vs. Kansas State (NR/#	10/#14)% W, 12-1
3/13	vs. Kansas (NR/#23/#24	1)% W. 9-4
3/14	vs. Kansas (NR/#23/#24	4)% L, 2-3
3/15	vs. Kansas (NR/#23/#24	4)% L, 2-3 4)% W, 12-10
3/20	Arizona (NR/#29/NR)*	W, 4-1 W, 7-3 W, 23-9
3/21	Arizona (NR/#29/NR)*	W, 7-3
3/22	Arizona (NR/#29/NR)*	W, 23-9
3/27 3/28	at USC (NR/#24/NR)* at USC (NR/#24/NR)*	W, 2-1
3/28	at USC (NR/#24/NR)*	W, 10-1 L, 2-8
3/31	Cal State Fullerton (#1/	#1/#4)\$ I 5-7
4/1	Cal State Fullerton (#1/	
4/3	at Washington (Safeco I	Field)* W. 3-1
4/4	at Washington*	W, 12-1
4/5	at Washington*	W, 6-2
4/7	at Arkansas (#1/#1/#23)	L, 3-7
4/8	at Arkansas (#1/#1/#23)	L, 7-8
4/10	Washington State (NR/#	#24/#24)*W, 13-3
4/11	Washington State (NR/#	
4/12 4/17	Washington State (NR/# Stanford (NR/#5/NR)*	W, 14-6
4/17	Stanford (NR/#5/NR)*	W, 7-2
4/19	Stanford (NR/#5/NR)*	W, 6-3
4/21	Hawai'i (#20/#20/NR)	W, 17-2
4/24	at Cal*	W, 3-1
4/25	at Cal*	L, 6-10
4/26	at Cal*	W, 6-5 W, 20-3
4/29	at Arizona (NR/#29/NR	W, 20-3
5/1	at Oregon State (#22/#1	4/#25)* W, 4-2
5/2	at Oregon State (#22/#1	4/#25)* L, 3-4 4/#25)* L, 5-10
5/3	at Oregon State (#22/#1	4/#25)* L, 5-10
5/5 5/6	San Diego (NR/#11/NR San Diego (NR/#11/NR	
5/8	Winthrop	W 14-3
5/9	Winthrop	W, 10-9
5/10	Winthrop	W, 5-0
5/15	Oregon*	W, 9-0
5/16	Oregon*	W, 10-2
5/17	Oregon*	W, 8-0
5/20	at Arizona (NR/#29/NR	.) W, 9-3
5/22	UCLA (NR/#9/NR)*	W, 4-0
5/23	UCLA (NR/#9/NR)*	L, 4-10
5/24	UCLA (NR#9/NR)*	W, 6-5
5/29 5/30	Kent State& Oral Roberts&	W, 17-6 W, 4-1
5/30 5/31	Oral Roberts&	W, 4-1 W, 8-3
6/6	Clemson (#13)~	W, 7-4
6/7	Clemson (#13)~	W, 8-2
6/14	North Carolina^	1 p.m.
	ted are vs. ASU/Highest/Curren	t)

(Rankings listed are vs. ASU/Highest/Current)

*Pac-10 Game, #DeMarini Invitational (Tempe, Ariz.), %Coca-Cola Classic (Surprise, Ariz.), \$DeMarini West Coast Challenge (Tempe, Ariz.), &2009 NCAA Regional (Tempe, Ariz.), ~2009 NCAA Super Regional (Tempe, Ariz.), ^College World Series (Omaha, Neb.)

College World Series

June 14, 1 p.m.- Game One

Arizona State Sun Devils vs. North Carolina

ASU All-Time vs. College World Series Field

vs. North Carolina	3-1
vs. Texas	17-23
vs. Southern Miss	Never Met
vs. Cal State Fullerton	27-25
vs. Arkansas	3-3
vs. Virginia	2-1
vs. LSU	

*All Game Times Are Local To Site

On The Air

Every ASU game in the College World Series can be heard on The Fan 1060 AM.

Leading Off:

Three-time defending Pac-10 Champion Arizona State will make their 21st all-time appearance in the College World Series in Omaha, Nebraska. This is the fourth time under **Pat Murphy** and third time in the last five years that the Devils will make the trip to Rosenblatt Stadium. Arizona State will face North Carolina in the opener. Only two members of the 2009 Sun Devils, **Mike Leake** and **Raoul Torrez**, were part of the 2007 ASU College World Series team.

Pac-10 Champions (Times Three):

Arizona State won their third straight Pacific-10 Conference championship and ninth overall. It is the fourth Pac-10 title for **Pat Murphy** and the 20th overall conference title (11 WAC, 9 Pac-10). ASU becomes the first team since the divisions merged in 1999 to win three straight conference crowns and it is the first time that Arizona State has won three straight Pac-10 titles since they joined the conference in 1979.

Arizona State and the College World Series:

The Sun Devils will appear in their 21st College World Series, tying USC for the third most in college baseball history. The Devils are 59-34 all-time in Omaha with five national titles, five second place finishes and five third place finishes. **Pat Murphy** is 7-5 in Omaha with a second place and a third place finish to his credit.

National Seed:

The Sun Devils earned a national Top Eight seed for the third straight season and fifth time since the NCAA began using the format in 1999. This is the second time Arizona State will be the #5 national seed, joining the 2007 season, when ASU advanced to the College World Series. ASU was the #3 seed last season and #7 in both 2000 and 2004.

Lights, Camera, Action:

The ESPN family of networks will televise every game of the 2009 College World Series from Omaha. **Karl Ravech**, **Robin Ventura** and **Kyle Peterson** will call ASU's game with North Carolina on ESPN.





Head Coach Pat Murphy

Since inheriting the Sun Devil program in August of 1994, Pat Murphy has carefully nurtured the tradition of excellence in Tempe, while at the same time establishing himself as one of the top collegiate head coaches in the nation. He has guided Arizona State University to Top 12 rankings in seven of the past 12 seasons and finished in the top three twice since 1998. In his 14+ seasons in Tempe. Murphy owns a record of 627-282-1. In his 21+ seasons at the Division I level, Murphy has a record of 945-398-2. He has led ASU to CWS berths in 1998, 2005 and 2007, was the Baseball America Coach of the Year in 1998 and was the Pac-10 Coach of the Year in 2000, 2007, 2008 and 2009.

Murphy's Numbers

Record at ASU (years)	627-282-1 (14)
Pac-10 Record	233-153
Div. I Record (years)	945-398-2 (21)
Overall Career Record (years)	998-455-4 (24)
All-Time NCAA Record	44-23

ASU Coaching Staff

Asst. Head Coach	Tim Esmay
Asst. Coach	Andy Stankiewicz
Asst. Coach	Josh Holliday

ASU Media Relations

Media Relations Phone.	(480) 965-6592
Fax	(480) 965-5408
Baseball SID	Randy Policar
E-Mail Address	Randy.Policar@asu.edu
Policar's Direct Line	(480) 965-6594
Press Box	(480) 727-7253
Web Site	www.TheSunDevils.com

Final 2009 Pac-10 Standings						
Pac-10 Overall						
School	W-L	W-L				
Arizona State*^!\$	21-6	49-12				
Washington State^	19-8	32-25				
Oregon State^	15-12	36-19				
UCLA	15-12	27-29				
Arizona	13-14	30-25				
Stanford	13-14	30-25				
USC	13-14	28-28				
Washington	13-14	25-30				
Cal	9-18	24-29				
Oregon	4-23	14-42				
*- Pac-10 Champions, ^- Advanced to NCAA Regional						

!- Advanced to NCAA Super Regional, \$- Advanced to College

Pac-10 Awards Show:

For the third straight season, the Pac-10 baseball awards were dominated by the Arizona State Sun Devils. RHP Mike Leake was named the Pac-10 Pitcher of the Year for the second straight season, the first back-to-back winner in Pac-10 history. **Leake** becomes the fourth all-time two-time winner and it is the fourth time a Sun Devil has won the award. OF **Jason Kipnis** was named the Pac-10 Player of the Year, the third straight season Arizona State has had the winner. Brett Wallace won the previous two. Arizona State was the last school to win three in a row, when Willie Bloomquist won in 1999 followed by Casey Myers in 2000 and 2001. Pat Murphy was named the Pac-10 Coach of the Year for the third straight year, the first time since the merger of the divisions in 1999 a coach has won the award three straight years. It was the fourth overall for **Murphy** and the ninth time in school history. Six Devils earned First Team All-Conference honors: Leake, Kipnis, Josh Spence, Carlos Ramirez, Matt Newman and Mitchell Lambson. Kole Calhoun, Riccio Torrez, Raoul Torrez, Jared McDonald, Jordan Swagerty, Drew Maggi and Seth Blair earned Honorable Mention. Leake was a First Team selection for the third straight year, while **Kipnis** was a First Teamer for the second straight season.

National Honors:

The Sun Devils have been well represented on the national honors front, with four players earning All-American status and another earning Freshman All-American honors. **Mike Leake** and **Jason Kipnis** were both named First Team All-Americans by *Collegiate Baseball*, while **Josh Spence** and **Carlos Ramirez** earned Third Team honors. **Mitchell Lambson** was named a First Team Freshman All-American by both *Collegiate Baseball* and the NCBWA.

Ace In The Hole:

Mike Leake picked up his 16th win of the season against Clemson, going eight innings to give ASU the win in the Super Regional opener. In his 132.2 innings of work, he has struck out 150 batters and walked only 21. The 150 Ks is a new career high, eclipsing the 104 he had last season. He now has 40 career wins at Arizona State. Of his 40 career victories in maroon and gold, five of them have come out of the bullpen. He was named the Pac-10 Pitcher of the Week following the DeMarini Invitational where he nearly no-hit the Missouri Tigers and a National Player of the Week by *Collegiate Baseball* and the Pac-10 Pitcher of the Week following the Arizona series. He earned both awards again for his performance against the Ducks and won the Pac-10 Pitcher of the Week award again following the UCLA series. Leake went 9-0 in Pac-10 play with a 1.27 ERA. He was named the Most Outstanding Player of the Tempe Regional for the second time in his career, joining the 2007 season. The 40 wins ties him with Eddie Bane for the most wins ever by a Sun Devil in a three-year career. Leake is also a finalist for the Pitcher of the Year Award.

The All-American Man:

Mike Leake has been named the Academic All-American of the Year, marking the third time in school history a Sun Devil has earned the distinction. Casey Myers earned the award in both 2000 and 2001. Leake becomes the 12th Academic All-American in program history and the seventh under Pat Murphy. For the second straight season, Mike Leake earned ESPN The Magazine Academic All-District VIII honors. Last season, Petey Paramore was named a Second Team Academic All-American.

Golden Spikes Finalist:

Mike Leake has been named one of five finalists for the Golden Spikes Award, given annually to the top player in college baseball. **Leake** becomes the ninth finalist from Arizona State in school history and the second straight. **Brett Wallace** was a finalist last season. ASU has had three winners, including the first ever in 1978 (**Bob**



World Series



Projected Lineup:

C- Carlos Ramirez

1B- Riccio Torrez

2B- Zack MacPhee

SS- Drew Maggi

3B- Raoul Torrez

LF- Kole Calhoun

CF- Jason Kipnis

RF- Matt Newman

DH- Johnny Ruettiger

	AS	U In T	he Po	ls:	
Week	BA	CB	WA	R	USA
PRE	13	6	7	22	7
2/23	8	4	6	18	7(PS)
3/2	8	5	5	13	5
3/9	7	5	4	8	5
3/16	6	8	8	9	4
3/23	3	7	6	6	2
3/30	3	7	4	5	3
4/6	1	2	1	3	1
4/13	4	6	5	4	2
4/20	3	2	3	1	2
4/27	3	2	2	1	2
5/4	5	4	5	5	5
5/11	3	3	3	4	2
5/18	3	3	3	4	2
5/25 BA- Base			3	4	3
CB- Coll R- Rivals		aseball			
WA- Nati	ional Col		aseball V	Vriters As	SSOC.
USA- US		Coaches	Poll		
-1 reseason	runk				



Horner). Oddibe McDowell won in 1984 and Mike Kelly won in 1991.

Return of the Mate:

Josh Spence battled through a little bit of everything for most of the 2009 season. In his third start of the season, against Missouri on March 1, he took a line drive off the face which knocked him out for 10 days. He returned with no ill effects until mid-April, when he developed a tendon injury on his left middle finger, forcing him to miss a month. He returned in a limited capacity during the final week of the regular season, throwing four innings against UCLA. He threw only three innings in the Regional opener against Kent State before leaving with a back injury. But in Game Two of the Super Regional against Clemson he was back in full force, allowing only four hits and striking out 10 in an Omaha-clinching complete game victory. It was his second complete game of the year and his sixth game with double digit strikeouts. The win over the Tigers was his ninth of the year, and his first since April 17th against Stanford. He threw only 10.1 innings between the win over the Cardinal and his complete game masterpiece against Clemson.

Pat Murphy's Punch Out:

Sun Devil starting hurlers **Mike Leake** and **Josh Spence** have spent the majority of 2009 sending batters back to the dugout. The tandem have each fanned over 100 hitters, with Leake collecting 150 Ks and Spence amassing 109. The two have struck out 10+ batters a combined 14 times. **Mitchell Lambson** also has a 10+ strikeout outing, however his 12 K game came in 5.2 innings of relief work against Kansas. **Spence** has a season high of 14 Ks, while **Leake** has a season and career high 15 Ks, which he did twice. Leake and Spence each striking out over 100 batters marks the first time since 1992 that two Sun Devil pitchers collected triple digit strikeout numbers. **Jeff Matranga** struck out 121 while teammate **Sean Lowe** fanned 111 that year.

Johnny On The Spot:

Since the NCAA Tournament began, **Johnny Ruettiger** has lived on the basepaths for Arizona State. The freshman from Joliet, Illinois has a staggering .667 OBP in tournament play to go along with his team-leading .462 postseason batting average. He has drawn eight walks and stolen four bases in the postseason and scored six runs.

Champions In The Classroom:

Arizona State landed five players on the Pac-10 All-Academic team, including a league-leading three First Team members. **Mike Leake** earned the honors for the second straight year, and he was joined on the First Team by **Seth Blair** and **Andy Workman**. **Matt Newman** earned Second Team honors while **Jason Kipnis** earned Honorable Mention. This marks the 13th straight year that Arizona State has landed at least two student-athletes on the list and the third straight year with at least three.

Maggic Man:

Freshman **Drew Maggi** has solidified himself as the Sun Devil leadoff man and shortstop. Since taking over the leadoff spot before the first game of the Stanford series, **Maggi** has hit .321, collecting 35 hits, drawing 26 walks and has twice been hit by pitches. He's scored 41 runs and stolen 14 bases in the 28 games, tallying a .457 on base percentage. **Maggi's** also recorded one sac fly and five sac bunts as the leadoff man, driving in 11 runs.

ACC On The Mind:

Prior to facing Clemson in the Super Regional, Arizona State had not faced an ACC team since North Carolina in 2005. But ASU will now play a third consecutive game against an Atlantic Coast Conference team, as they will face the Tar Heels in the CWS opener.





2009 Sun Devil Leaders

Batting Average: Jason Kipnis, .385

Slugging Percentage:

Jason Kipnis, .729

Total Bases:

Jason Kipnis,161

Hits:

Jason Kipnis, 85

RBI:

Carlos Ramirez, 72

HR:

Carlos Ramirez, 18

Runs Scored:

Jason Kipnis, 71

X-Base Hits:

Jason Kipnis, 40

Stolen Bases:

Jason Kipnis, 26

Walks:

Jason Kipnis, 48

IP:

Mike Leake, 132.2

Strikeouts:

Mike Leake, 150

Wins:

Mike Leake, 16

ERA:

Mike Leake, 1.36

Saves:

Mitchell Lambson, 5

Appearances:

Mitchell Lambson, 29

Games Started:

Mike Leake, 16

Wx40:

For the third straight season and sixth time in the last seven years, Arizona State has eclipsed the 40-win mark. It is the 30th time in school history that ASU has won 40 or more games and the eighth time in **Pat Murphy's** 15 years.

500 Club:

With the win over Washington State on Friday, April 10, Arizona State Baseball recorded its 500th victory in Pacific-10 Conference play. Arizona State just completed its 31st season of Pac-10 play in 2009. The Sun Devils have won nine Pacific-10 Conference championships, including the last three in a row.

First Year Phenoms:

Drew Maggi has been a terror on the basepaths this season, stealing 20 bases so far. The 20 steals is a new ASU Freshmen record for stolen bases in a season. **Maggi** passed **Barry Bonds** (1983), **Steve Garrabrants** (2001) and **Mike Kelly** (1989), who all stole 16 bases during their rookie seasons in Tempe. **Maggi** has also scored 60 runs this season, tying **Bonds** for the most ever by a freshman. Not to be outdone, lefty hurler **Mitchell Lambson** is also putting his name in the freshmen record book. His eight wins are tied for 10th most by a Sun Devil frosh, while his 86 strikeouts place him fourth place all-time for strikeouts by a Sun Devil freshman. His five saves put him in a tie for fifth most ever by a Sun Devil freshman.

Monster Ram Jam:

Against Winthrop, **Carlos Ramirez** put his name in the Arizona State record books, blasting a home run over the Green Monster in centerfield. **Ramirez** became the 23rd player in history to hit a ball over the batter's eye, joining teammate **Jason Kipnis**, who accomplished the feat last year. **Ramirez** is the 17th Sun Devil to do it. He has 18 homers so far this season, the most by a Sun Devil catcher since **Casey Myers** hit 18 in 2000. **Greg Rohan** of Kent State homered over the Green Monster during the Tempe Regional, becoming the 24th player to do it.

Double Steal:

Jason Kipnis leads the Pac-10 with his 26 stolen bases, but teammate **Drew Maggi** is hot on his heels with 20 steals. The last time Arizona State had two players with 20+ stolen bases was in 1999, when **Jay Sitzman** swiped 33 and **Willie Bloomquist** stole 32. The 111 stolen bases as a team is the most since 2005, when ASU stole 128.

Honoring the Past:

Prior to the April 11 game with the Cougars, Arizona State baseball celebrated the 40th anniversary of the 1969 National Championship team. Several members of the team, including 1969 National Player of the Year **Paul Ray Powell**, team captain **Roger Detter** and head coach **Bobby Winkles**, were honored before the game. **Winkles**, a College Baseball Hall of Famer, threw out the first pitch. Members of the 1969 team will be holding a reunion in Omaha during the College World Series.

Fill It Up:

Winkles Field-Packard Stadium at Brock Ballpark was the place to be the weekend of the Arizona series, as all three games against the Wildcats were sellouts. Over 13,000 fans packed Packard to see the Sun Devils sweep the Wildcats. Over the last two plus seasons, 16 games at Packard have seen crowds of over 4,000 people, including both Super Regional games that were over capacity. ASU, which has led the West Coast in attendance for the past four years, averaged 3,207 fans a game in 2009, the highest average over the past 19 years.

USA! USA!:

Sophomore **Matt Newman** has been selected to participate in the Team USA Trials this summer. **Newman** will participate as both an outfielder and a pitcher.

The Few. The Proud:

The Sun Devils have a 29-man roster, one of the smallest in the country. The NCAA limit is 35, but ASU





Postseason Honors

Pac-10 Player of the Year Jason Kipnis

Pac-10 Pitcher of the Year Mike Leake

Pac-10 Coach of the Year Pat Murphy

All Pac-10

Mike Leake Jason Kipnis Josh Spence Carlos Ramirez Mitchell Lambson Matt Newman

All Pac-10 Honorable Mention

Seth Blair Riccio Torrez Raoul Torrez Drew Maggi Zack MacPhee Jared McDonald Kole Calhoun Jordan Swagerty

Academic All-Pac-10

Mike Leake (1st) Seth Blair (1st) Andy Workman (1st) Matt Newman (2nd) Jason Kipnis (HM)

Academic All-American of the Year Mike Leake

Collegiate Baseball All-Americans

Mike Leake (1st) Jason Kipnis (1st) Josh Spence (3rd) Carlos Ramirz (3rd)

Freshman All-Americans

Mitchell Lambson

Golden Spikes Award Finalist Mike Leake

Pitcher of the Year Award Finalist Mike Leake

All-Tempe Regional

Mike Leake (MOP) Kole Calhoun Jason Kipnis Zack MacPhee Johnny Ruettiger carries only 29, including one, **Andrew Pollak**, who is out for the season and another, **Jeff Lusardi**, who is redshirting. It is the smallest roster in the Pac-10 Conference. Of the 29, only two entered the season having played for two seasons at Arizona State.

Two-Way Street:

While **Mike Leake's** two-way prowess is known, several new Sun Devils are showing their versatility so far this year. Freshman **Jordan Swagerty** has become a key member of the pitching staff, but he also has shown a glimpse of the future at the plate. Against Oregon State on February 28, **Swagerty** pinch hit with ASU down by two and a man on. He stepped right in and tied the game with his first career home run, the catalyst that led to ASU's come-from-behind win.

Debuts:

17 members of the Sun Devils made their ASU debuts so far in 2009. Only **Andrew Pollak** (out for the season) and **Jeff Lusardi** (redshirting) have not played this season. Included in that group is RHP **Jake Borup**, who returned to ASU in 2009 after spending the last two years on a mission. **Borup** is the only player who was at ASU in 2006, a season he redshirted. Only eight members of the 2009 Sun Devils have postseason experience (**Leake, Ra. Torrez, Kipnis, Blair, Franzblau, Workman, Murphy, Newman**).

Family Ties:

Sophomore OF/LHP Matt Newman has Maroon and Gold in his blood. His father, Randy, was a pitcher for the Sun Devils in 1981 and 1982, winning 15 career games and the 1981 National Championship. Redshirt-freshman catcher Andrew Pollak is the brother of former Sun Devil football great Mike Pollak, who played center for the Devils from 2004 to 2007. Mike was a two-time All-Pac-10 performer and currently plays for the Indianapolis Colts. Andrew wears number 76, the same number Mike wore on the gridiron for ASU. UTL Mike Murphy is no relation to head coach Pat Murphy, although he is the first player named Murphy Pat Murphy has ever coached. Assistant coach Josh Holliday is the son of former Oklahoma State head baseball coach Tom Holliday and the brother of current Oakland A's outfielder Matt Holliday. Freshman OF Johnny Ruettiger is the nephew of Rudy Ruettiger, the former Notre Dame football player who had a movie about his life made.

Devil Ties:

While in Surprise in March, head coach **Pat Murphy** visited the Seattle Mariners training facility in Peoria to meet with former Sun Devil great and current Seattle Mariner manager **Don Wakamatsu**. **Wakamatsu** played four years for ASU from 1982 to 1985, earning All-Pac-10 honors in each of his final three seasons. He is the first former Sun Devil player to become a manager in Major League Baseball and the first Asian-American manager in MLB history. **Murph** also visited with many Mariners players and coaches, including future Hall of Famer **Ken Griffey**, **Jr. Wakamatsu** presented **Griffey** with an ASU Baseball cap, which the slugger displayed in his locker.

Brotherly Love:

In addition to the previously mentioned family connections on ASU, the Sun Devils boast a pair of brothers who will see time next to each other in the infield. Junior **Raoul Torrez** mans the hot corner for the Devils, while his brother **Riccio**, a freshman, also plays in the infield. The **Torrez** brothers are the fifth set of brothers to suit up for the same Sun Devil team, and became the first to start next to each other on the diamond. The other Sun Devil brothers to play on the same teams are **Kevin** and **Pat Dukes** (1980-81), **Dale** and **Larry Eiler** (1976-78), **John** and **Tom Sain** (1973) and **Brett** and **Greg Bordes** (2005-06).





School Ties:

Many players on the ASU roster are quite familiar with one another. The Sun Devils have five student-athletes who were all teammates at Brophy Prep in Phoenix. **RJ Preach**, **Raoul** and **Riccio Torrez**, **Drew Maggi** and **Matt Newman** all played together on the Brophy baseball team.

Pac-10 Players of the Week:

Arizona State earned six Player or Pitcher of the Week awards during the 2009 season. **Jason Kipnis** was the Player of the Week following the opening weekend of play, while **Josh Spence** was named Pitcher of the Week following the Washington series. **Mike Leake** was four times named Pitcher of the Week, following the DeMarini Invitational, the Arizona series and each of the last two weeks.

Field of Dreams:

The Sun Devils played at Safeco Field, home of the Seattle Mariners, on April 3 when they beat the Washington Huskies 3-1. It marked the third Major League park ASU has played in since 2007, joining Minute Maid Park (Houston Astros) and Chase Field (Arizona Diamondbacks). ASU is 3-3 in those games (0-2 at Chase Field, 1-0 at Safeco Field, 2-1 at Minute Maid Park).

Pac-10 Picks:

Pac-10 Coaches picked the Sun Devils to win the Pac-10 Championship, and they were correct. This is the second time in school history Arizona State has been picked to win the conference, with the first time being 2007, when they also won. ASU was picked to finish second in 2008, but won the title.

Ay Ay Captain:

Head coach **Pat Murphy** has named junior infielder **Raoul Torrez** and junior RHP/UTL **Mike Leake** as the captains of the 2009 Sun Devils. **Petey Paramore** served as captain last season.

Leader of the Pac:

Since the 2000 season, **Pat Murphy** and the Arizona State Sun Devils have been the most consistent program in the Pac-10 conference. Since 2000, ASU leads the Pac-10 in wins (431), conference wins (157), NCAA Tournament appearances (10), Top 25 finishes (9), All-Americans (29), draft picks (72) and First Team All-Pac-10 players (41). The Devils have won four Pac-10 titles since 2000, including the last three.

Moving On Up:

With his win against Clemson, junior RHP **Mike Leake** now has 40 career pitching victories. That is the second most wins at ASU in the Aluminum Bat Era (1974-Present). Overall, **Leake** is tied for third on the school's all-time list, and is tied for the most wins ever by a three-year pitcher.

ASU Pitching Victories In The Aluminum Bat Era (1974-Present)

1. Kendall Carter, 1981-84	47
2. Mike Leake, 2007-P	40
3. Floyd Bannister, 1974-76	38
4. Ken Jones, 1978-80	29
5. Linty Ingram, 1987-88	27

Overall ASU Pitching Victories

_	
1. Kendall Carter, 1981-84	47
Craig Swan, 1969-72	47
3. Eddie Bane, 1971-73	40
Mike Leake, 2007-P	40
5. Floyd Bannister, 1974-76	38
6. Jim Crawford, 1969-72	33
7. Jeff Pentland, 1966-68	32





Elite Company:

With his 16 victories so far this season, **Mike Leake** has recorded 10+ wins in three straight years. **Leake** became only the second pitcher in Arizona State Baseball history to accomplish the feat, joining **Eddie Bane**, who did it from 1971 to 1973. **Leake** is also only the third Sun Devil to ever win 10+ three times in his career. **Kendall Carter** won 19 in 1981, 12 in 1983 and 10 in 1984. **Carter** won six in 1982.

2009 ASU Baseball Team Award Winners:

Arizona State Baseball held its 25th annual Awards Banquet on May 26, where it announced the winners of the 2009 team awards. The winners were:

Phill Lowery Comeback Players	Kole Calhoun and Jordan Swagerty
Alvin Davis Leadership Award	Raoul Torrez
Newcomer of the Year	Josh Spence and Carlos Ramirez
Outstanding Defensive Player	
Casey Myers Academic Award	Riccio Torrez and Andy Workman
Jim Henderson Courage Award	Josh Spence
Mr. Fireman Award	Mitchell Lambson
Pitcher of the Year	
Developmental MVPs	Austin Barnes and Jeeter Ishida
Outstanding Offensive Player	Jason Kipnis
Jim Brock - Mr. Sun Devil Award	Matt Newman
Bobby Winkles Award	Drew Maggi
The Tillman	Mike Leake
On Deck Circle MVP	Mike Leake

Honoring Pat Tillman:

Former ASU football player and American Hero **Pat Tillman** had strong ties to the ASU Baseball program. In addition to his brother **Kevin** playing for ASU, **Pat** became extremely close with head coach **Pat Murphy**. **Murphy** wears jersey #42 in honor of **Tillman**, and in January 2007, **Murph** donated \$100,000 to the baseball program for the construction of the **Tillman Training Room**, a room that will honor both **Pat** and **Kevin** and their commitment to both Arizona State University and the United States of America. The team wears a memorial "PT*42" patch on their jerseys in honor of **Pat**.

Feeling The Draft:

There are 16 members of the 2009 Sun Devils who have had their name called during the annual Major League Baseball draft, including **Jason Kipnis**, who was drafted last season but opted to return to school.

Player	Round	Team	Year
Jason Kipnis	4th	Padres	2008
Zack MacPhee	22nd	Tigers	2008
Zach Wilson	25th	Pirates	2008
Josh Spence	25th	D-Backs	2008
Riccio Torrez	32nd	D-Backs	2008
Johnny Ruettiger	35th	Rangers	2008
Jared McDonald	40th	Cubs	2008
Jordan Swagerty	44th	Rockies	2008
Abe Ruiz	47th	Giants	2008
Drew Maggi	47th	D-Backs	2008
Kyle Brule	21st	Tigers	2007
RJ Preach	33rd	Rays	2007
Carlos Ramirez	34th	Angels	2007
Seth Blair	47th	Athletics	2007
Matt Newman	49th	D-Backs	2007
Mike Leake	7th	Athletics	2006





Desert or Grass?:

Arizona State will travel 1,467 miles from Tempe, Arizona to Omaha, Nebraska, the happiest 1,467 miles ever traveled. The temperatures in Omaha are expected to be in the mid-80's with high humidity and a chance of thunderstorms, while in Tempe they are expecting temperatures around 100 degrees.

Maroon and Golden Anniversary:

Arizona State is celebrating 50 years of Sun Devil baseball in 2009. The first season of varsity baseball was in 1959, when head coach Bobby Winkles led the Sun Devils to a 28-18 record. ASU was an independent program until joining the Western Athletic Conference in 1963. Arizona State has won five national championships, 20 conference championships, played in 20 College World Series, had 90 Major League players and has had 106 All-Americans in 50 years.

	Weekly Award Winners
Jason Kipnis-	Collegiate Baseball National Player of the Week (2/24) Pac-10 Player of the Week (2/24) Golden Spikes Player of the Week (2/24)
Mike Leake-	Pac-10 Pitcher of the Week (3/3) Pac-10 Pitcher of the Week (3/24) Pac-10 Pitcher of the Week (5/18) Pac-10 Pitcher of the Week (5/25) Collegiate Baseball National Player of the Week (3/23) Collegiate Baseball National Player of the Week (5/18)
Josh Spence-	Pac-10 Pitcher of the Week (4/6)







Last Time it Happened in Sun Devil Baseball...

```
Hitting Categories:
A SUN DEVIL HIT A GRAND SLAM: Riccio Torrez, April 29, 2009 at Arizona
ASU HIT A GRAND SLAM: Riccio Torrez, April 29, 2009 at Arizona
ASU HIT A GRAND SLAM: Riccio Torrez, April 29, 2009 at Arizona
ASU HIT A GRAND SLAM: Riccio Torrez, April 29, 2009 at Arizona
ASU HIT A GRAND SLAM: Riccio Torrez, April 29, 2009 at Arizona
ASU NDEVIL LED OFF A GAME WITH A HR: Brett Wallace, February 24, 2008 vs. Oregon State (DeMarini Invitational, Tempe)
  A SUN DEVIL HIT FOR THE CYCLE: Travis Buck, March 7, 2003 vs. Southern Utah (19-0 win)
THE DEVILS HIT FOR THE CYCLE TO OPEN A GAME: April 27, 2003 vs. Washington State in first inning (HR/2B/1B/3B)
  THE DEVILS HIT BACK-TO-BACK HOME RUNS: Carlos Ramirez and Kole Calhoun, May 16, 2009 vs. Oregon (5th inning)
  A SUN DEVIL HIT TWO HOME RUNS IN ONE GAME: Matt Newman, April 25, 2009 at Cal
  A SUN DEVIL HIT THREE HOME RUNS IN A GAME: Jeff Larish, June 21, 2005 vs. Nebraska (third player in CWS history -- ties ASU record)
 A SUN DEVIL HAD 5 HITS IN A GAME: Matt Newman, April 11, 2009 vs. Washington State (5-5, 5 RBI)
A SUN DEVIL HAD 6 HITS IN A GAME: Matt Newman, April 11, 2009 vs. Western Illinois (6-for-8, 3 RBI)
A SUN DEVIL HAD 7 HITS IN A GAME: Jerry Mantlo, Feb. 6, 1972, vs. Michigan
A SUN DEVIL HAD 3 DOUBLES IN A GAME: Ike Davis, February 3, 2007 vs. Southern Utah (18-4 victory)
A SUN DEVIL HAD 4 DOUBLES IN A GAME: Travis Buck, Feb. 28, 2004 vs. Connecticut (16-5 victory)
A SUN DEVIL HAD 3 DOUBLES IN A CAME: Johnny Publicary May 8, 2009 vs. Winthrop.
  A SUN DEVIL HIT 2 TRIPLES IN A GAME: Johnny Ruettiger, May 8, 2009 vs. Winthrop
  A SUN DEVIL HAD 7 RBI IN A GAME: Ike Davis, April 13, 2008 at Washington State (16-13 win)
  A SUN DEVIL HAD 8 RBI IN A GAME: Kiel Roling, March 17, 2007 vs. Maine (5-for-5, 2 HR, 2B)
  A SUN DEVIL HAD 9 RBI IN A GAME: Jeremy West, April 27, 2003 vs. Washington State
 A SUN DEVIL HAD 9 RBI IN A GAME: Jeremy West, April 27, 2003 vs. Washington State
A SUN DEVIL STOLE 4 BASES IN A GAME: Rocky Laguna, Feb. 7, 2005 vs. New Mexico State (ties school record)
A SUN DEVIL STOLE HOME: Zack MacPhee, April 7, 2009 at Arkansas
A SUN DEVIL STRUCK OUT FOUR OR MORE TIMES IN A GAME: Raoul Torrez, April 23, 2008 at Cal State Fullerton (4 Ks)
A SUN DEVIL WALKED FOUR TIMES IN A GAME: Jason Kipnis, May 3, 2009 at Oregon State
A SUN DEVIL HITTER STRANDED SIX RUNNERS ON BASE: Ike Davis (6), June 8, 2008 vs. Fresno State (Tempe Super Regional)
A SUN DEVIL RECORDED 13 TOTAL BASES: Jeremy West (14), April 27, 2003 vs. Washington State (3 HR, 2 1B)
A SUN DEVIL HAD AN INSIDE THE PARK HOME RUN: Jared McDonald, May 31, 2009 vs. Oral Roberts (Tempe Regional)
A SUN DEVIL WAS HIT BY PITCHES TWO OR MORE TIMES: Ryan Sontag, April 4, 2008 at Stanford (HBP Twice)
AN OPPONENT HIT TWO HOME RUNS IN ONE GAME: Aaron Baker (Oklahoma), May 31, 2008 at Packard Stadium (Tempe Regional)
AN OPPONENT HIT A WALK-OFF HOME RUN: Lucas Duda (USC), March 25, 2007 at Dedeaux Field (2-run HR in 9th inning)
AN OPPONENT HIT A LEADOFF HOME RUN: Andy Lentz (Washington), May 17, 2008 at Packard Stadium (off Josh Satow)
  AN OPPONENT HIT A LEADOFF HOME RUN: Andy Lentz (Washington), May 17, 2008 at Packard Stadium (off Josh Satow)
 Pitching Categories:
A SUN DEVIL PITCHER THREW A NO-HITTER: Kevin Rawitzer, March 2, 1993, vs. Southern Utah (ASU 7, SUU 0)
  A SUN DEVIL PITCHER THREW A PERFECT GAME: Eddie Bane, March 2, 1973, vs. Cal State Northridge (ASU 9, CSUN 0)
  A SUN DEVIL PITCHER THREW A ONE-HITTER: Brian Flores, May 20, 2007 at Oregon State (ASU 8, OSU 1)
 A SUN DEVIL PITCHER THREW A ONE-HITTER: Brian Flores, May 20, 2007 at Oregon State (ASU 8, OSU 1)
A SUN DEVIL PITCHER THREW A TWO-HITTER: Will Waldrip, Jan. 23, 1999, vs. Hawaii-Hilo (ASU 3, Hilo 0)
ARIZONA STATE WAS NO-HIT: Phil Keller (Stanford), March 23, 1970 (Stanford 1, ASU 0)
ARIZONA STATE WAS ONE-HIT: Alan Dunn/Tim Meacham (Alabama), June 10, 1983 (Alabama 6, ASU 0)
A SUN DEVIL PITCHER THREW A COMPLETE GAME: Josh Spence, June 7, 2009 vs. Clemson (8-2 win in Super Regional)
A SUN DEVIL PITCHER THREW A COMPLETE GAME SHUTOUT: Mike Leake, May 22, 2009 vs. UCLA (4-0 win)
A SUN DEVIL PITCHER THREW BACK-TO-BACK COMPLETE GAMES: Mike Leake (5/15, 5/22, 5/30 2009)
AN OPPOSING PITCHER THREW A COMPLETE GAME: Erik Davis (Stanford), April 5, 2008 (12-2 ASU Loss)
THE SUN DEVIL S SHUT OUT AN OPPONENT (1 OR MORE PITCHERS): Mike Leake, May 22, 2009 vs. UCLA (9.0 win)
   THE SUN DEVILS SHUT OUT AN OPPONENT (1 OR MORE PITCHERS): Mike Leake, May 22, 2009 vs. UCLA (9-0 win)
  THE SUN DEVILS WERE SHUT OUT: vs. Washington, April 7, 2006 (Washington 8, ASU 0)

A SUN DEVIL STRUCK OUT 10 OR MORE BATTERS IN A GAME: Josh Spence (10), June 7, 2009 vs. Clemson (CG, 8-2 Win in Super Regional)

A SUN DEVIL STRUCK OUT 15 OR MORE BATTERS IN A GAME: Mike Leake (15), May 30, 2009 vs. Oral Roberts (CG, 4-1 Win in Tempe Regional)
 AN OPPOSING PITCHER STRUCK OUT 10 OR MORE SUN DEVILS: Mark Serrano, Oral Roberts, (13), May 30, 2009

THE SUN DEVIL PITCHING STAFF DID NOT WALK A BATTER: vs. UCLA, May 22, 2009 (4-0 win)

A SUN DEVIL PITCHER RECORDED 10 WINS IN A SEASON: Mike Leake, Currently 16-1 (2009)
  A SUN DEVIL PITCHER HIT THREE BATTERS IN A GAME: Josh Spence (4), April 17, 2009 vs. Stanford (14-6)
Fielding Categories:
THE SUN DEVILS HAD NO ERRORS IN A GAME: June 7, 2009 vs. Clemson (8-2 win in Super Regional)
THE SUN DEVILS COMMITTED FIVE ERRORS IN A GAME: February 23, 2008 vs. Vanderbilt, DeMarini Invitational (W, 18-6) -- six errors A SUN DEVIL COMMITTED THREE OR MORE ERRORS IN A GAME: Andrew Romine, May 19, 2006 at Arizona (3)
A SUN DEVIL HAD 15 OR MORE PUTOUTS IN A GAME: Carlos Ramirez, Catcher (15), May 30, 2009 vs. Oral Roberts
A SUN DEVIL HAD 20 OR MORE PUTOUTS IN A GAME: Jeff Phelps (21), March 6, 1999, vs. Stanford
A SUN DEVIL HAD EIGHT OR MORE ASSISTS IN A GAME: Drew Maggi (SS, 8 assists), May 10, 2009 vs. Winthrop
A SUN DEVIL CAUGHT AND PITCHED IN THE SAME INNING: CJ Retherford, June 3, 2006 vs. Prairie View A&M
THE SUN DEVILS TURNED FIVE DOUBLE PLAYS IN A GAME: March 30, 2008, vs. USC (5)
THE SUN DEVILS TURNED A TRIPLE PLAY: February 27, 2007 at Arizona (Eric Sogard (2B), Brett Wallace (1B) and Andrew Romine (SS))
Scoring and Misc. Categories:
THE SUN DEVILS RECORDED 20 OR MORE HITS: 21, May 22, 2008 at Arizona (13-6 victory)
THE SUN DEVILS RECORDED 20 HITS IN BACK-TO-BACK GAMES: February 3-4, 2007 vs. Southern Utah (22/22)
THE SUN DEVILS SCORED 20 OR MORE RUNS: 20, April 29, 2009 at Arizona (20-3 victory)
THE SUN DEVILS SCORED 30 OR MORE RUNS: 30, March 13, 2005 vs. Western Illinois (30-13 victory in Baton Rouge, La.)
THE SUN DEVILS SCORED 10 OR MORE RUNS IN AN INNING: (13 - 9th), April 29, 2009 at Arizona (W, 20-3)
THE SUN DEVILS LEFT 15 OR MORE RUNNERS ON BASE: vs. Fresno State (15), June 9, 2008 NCAA Super Regional (L, 9-12)
THE SUN DEVILS SURRENDERED A NINTH INNING LEAD: at Oregon State, May 2, 2009 (led 3-2, gave up two in ninth)
ASU SWEPT A THREE-GAME PAC-10 SERIES: Stanford; April 17-19, 2009 (14-6, 7-2, 6-3)
ASU WAS SWEPT IN A PAC-10 SERIES: at UCLA, April 16-18, 1999 (11-10 L, 9-3 L, 8-6 L)
ASU WAS SWEPT IN A PAC-10 SERIES AT HOME: vs. USC, March 27-29, 1997 at Packard Stadium (12-7 L, 15-4 L, 11-7 L)
THE SUN DEVILS PLAYED EXTRA INNINGS: vs. San Diego, May 5, 2009 (W, 8-7 in 11)
```

THE SUN DEVILS PLAYED EXTRA INNINGS: vs. San Diego, May 5, 2009 (W, 8-7 in 11)
THE SUN DEVILS PLAYED 14 OR MORE INNINGS: at Arizona, Feb. 15, 2005 at Kindall Field at Sancet Stadium (7-6 loss on walk-off HR in 14th)
THE SUN DEVILS PLAYED BACK-TO-BACK EXTRA-INNING GAMES: Feb. 27, 2005 (Baylor - 10) and Mar. 4, 2005 (North Carolina - 11)

ASU PLAYED A GAME OVER 5 HOURS: at UCLA, April 23, 2006, 5:04 (11-10 loss in 10 innings)





Where ASU R	anks In Tl	ne Pac-10 (th	rough Supers)
Batting Category		,	Leader
Batting Average	305	.2	Arizona314
Slugging %			
Runs Scored			
Hits	. 614	.1	N/A
RBI	. 447	.1	N/A
Doubles	. 115	.3	Arizona 133
Triples	. 29	.2	Arizona 33
Home Runs			
On Base %			
Walks	. 358	.1	N/A
Hit By Pitch	. 65	.4	WSU89
Stolen Bases			
Pitching Category	ASU	Rank	Leader
ERA	. 2.78	.1	N/A
Opp. Batting Average			
Strike Outs			
Hits Allowed	. 473	.2	Oregon State 455
Runs Allowed			
ER Allowed	. 168	. 1	N/A
Walks			
HR Allowed	. 29	.2	USC28
Wild Pitches			
Fielding %			
Errors			

Devil's At A Glar	100
Sun Devils Score First	
Opponent Scores First	
Leading After 7th	46-0
Leading After 8th	48-0
Tied after 7th	1-4
Tied after 8th	
Trailing after 7th	2-8
Trailing after 8th	1-10
Commit No Errors	16-4
Commit 1 or More Errors	
Starter Pitches 7 or More	27-1
Starter Pitches Less Than 7	
Day Games	
Night Games	34-7
9	



Г
Individual Pac-10 Leaders through Supers
Jason Kipnis
Batting Avg2
Slugging %1
OBP2
Runs1
Hits1
Doubles3
RBI2
HR4
Walks2
Total Bases1611
Stolen Bases1
Carlos Ramirez
Batting Avg7
Slugging %4
OBP4624
HitsT-4
RBI1
HR3
Runs3
Total Bases1472
Matt Newman
RBI545
Drew Maggi
OBP5
TriplesT-4
Runs2
Stolen BasesT-2
Walks8
Kole Calhoun
Walks
Runs9
Individual Pac-10
Pitching Leaders
through Supers
Mike Leake
Wins1
ERA1361
Opp. BA175
IP1
Ks1501
Starts
Pick Offs
Josh Spence
Wins9T-3
ERA
Ks
Mitchell Lambson
Wins8
Opp. BA3
KsT-8
ERA5
Apps
Pick Offs5
Saves8
Jordan Swagerty
SavesT-9





2009 STATISTICS

Record: 49-12 Home: 36-4 Away: 10-6 Neutral: 3-2 Pac-10: 21-6

Player	AVG	GP-GS	AB	R	н	2B	3B	HR	RBI	TB	SLG%	вв	HBP	so	GDP	OB%	SF	SH	SB-ATT	PO	A	E	FLD%
28 Kipnis, Jason	.385	59-58	221	71	85	20	4	16	71	161	.729	48	7	30	3	.496	6	4	26-30	107	2	0	1.000
23 Ruettiger, Johnny	.356	46-25	87	25	31	4	2	1	13	42	.483	23	4	16	1	.509	0	2	12-15	14	1	2	.882
55 Ramirez, Carlos	.349	61-61	218	59	76	13	2	18	72	147	.674	42	8	48	3	.462	5	2	3-4	517	50	3	.995
20 Ruiz, Abe	.345	32-14	55	10	19	4	2	1	19	30	.545	9	1	12	1	.433	2	0	2-2	66	3	3	.958
37 Maggi, Drew	.319	57-45	163	60	52	5	5	0	21	67	.411	38	4	28	3	.456	1	6	20-22	69	139	15	.933
11 Newman, Matt	.315	60-57	219	41	69	15	1	7	54	107	.489	33	0	46	3	.395	6	1	5-8	63	13	0	1.000
30 Torrez, Riccio	.298	50-38	141	24	42	8	2	6	37	72	.511	16	6	34	5	.388	2	5	4-4	276	25	5	.984
49 Calhoun, Kole	.292	59-52	195	49	57	15	2	9	42	103	.528	39	5	32	4	.419	2	3	10-15	76	1	5	.939
46 Workman, Andy	.292	32-13	48	11	14	4	0	0	7	18	.375	10	4	9	1	.452	0	0	2-4	14	0	2	.875
25 Wilson, Zach	.269	36-26	78	7	21	3	1	0	8	26	.333	6	3	18	1	.341	1	1	0-0	0	0	0	.000
2 MacPhee, Zack	.266	60-56	192	46	51	6	1	4	36	71	.370	37	7	35	3	.399	2	7	7-14	85	152	11	.956
29 Torrez, Raoul	.250	56-51	168	39	42	7	1	1	26	54	.321	23	11	45	1	.376	0	11	15-21	27	79	9	.922
22 McDonald, Jared	.246	54-34	118	24	29	5	4	5	20	57	.483	23	1	24	6	.371	1	3	4-7	171	56	3	.987
13 Barnes, Austin	.438	19-1	16	4	7	0	1	0	2	9	.563	1	0	2	2	.471	0	0	1-1	29	1	3	.909
8 Leake, Mike	.303	15-8	33	10	10	4	1	0	4	16	.485	2	0	7	0	.343	0	0	0-0	49	38	2	.978
4 Murphy, Mike	.222	9-6	18	1	4	1	0	0	5	5	.278	1	1	3	0	.286	1	0	0-0	3	19	2	.917
3 Swagerty, Jordan.	.147	20-5	34	7	5	1	0	3	10	15	.441	5	1	8	1	.275	0	0	0-0	48	12	3	.952
15 Magee, Brandon	.000	13-0	12	3	0	0	0	0	0	0	.000	2	2	10	0	.250	0	0	0-0	0	0	0	.000
Totals	.305	61-61	2016	491	614	115	29	71	447	1000	.496		65	407	38	.420	29	45	111-147	1634	654	74	.969
Opponents	.233	61-61	2031	221	473	80	8	29	200	656	.323	145	53	561	40	.299	16	28	34-52	1540	586	79	.964

LOB - Team (489), Opp (420). DPs turned - Team (46), Opp (45). CI - Team (2), Ramirez 1, Barnes 1, Opp (7). IBB - Team (14), Kipnis 5, Calhoun 3, Newman 2, McDonald 1, Ruettiger 1, Swagerty 1, Ramirez 1, Opp (4). Picked off - Ruiz 2, McDonald 1, Calhoun 1, Torrez, Ra. 1.

Player	ERA	W-L	APP	GS	CG	SHO/CBC	sv	IP	н	R	ER	вв	so	2B	3B	HR	AB	B/Avq	WP	HBP	BK	SFA	SHA
8 Leake, Mike	1.36	16-1	17	16	7	2/1	0	132.2	79	23	20	21	150	16	1	2	451	.175	1	13	2	4	5
45 Spence, Josh	2.33	9-1	16	13	2	0/0	1	88.2	78	29	23	25	109	7	2	3	333	.234	3	8	1	1	8
56 Franzblau, Jason.	2.40	3-2	19	6	1	1/2	0	48.2	51	18	13	15	42	6	1	1	190	.268	4	0	0	0	0
40 Lambson, Mitchell	2.77	8-3	29	1	1	0/1	5	74.2	50	26	23	23	86	8	2	6	259	.193	3	6	3	2	6
43 Blair, Seth	3.16	7-2	16	13	0	0/1	1	77.0	68	40	27	29	78	15	0	5	291	.234	4	14	2	3	4
3 Swagerty, Jordan.	4.55	4-1	23	5	0	0/1	4	55.1	63	34	28	13	47	13	0	5	222	.284	6	6	1	4	2
11 Newman, Matt	4.59	2-1	11	7	0	0/1	0	33.1	47	21	17	5	22	7	0	1	144	.326	0	2	0	0	2
48 Annino, Tony	0.00	0-0	1	0	0	0/0	0	1.0	1	2	0	0	1	1	0	0	5	.200	1	1	0	1	0
35 Preach, RJ	0.00	0-0	1	0	0	0/0	0	1.0	0	0	0	1	0	0	0	0	3	.000	0	0	0	0	0
51 Borup, Jake	2.25	0-0	8	0	0	0/0	0	8.0	4	4	2	3	6	1	0	1	27	.148	2	1	0	0	0
58 Brule, Kyle	2.79	0-0	10	0	0	0/1	1	9.2	11	8	3	1	7	2	0	2	41	.268	0	1	0	0	1
36 Ishida, Jeeter	3.52	0-0	7	0	0	0/0	0	7.2	10	5	3	7	7	1	0	1	32	.313	1	0	0	0	0
49 Calhoun, Kole	11.57	0-1	11	0	0	0/1	0	7.0	11	11	9	2	6	3	2	2	33	.333	0	1	0	1	0
Totals	2.78	49-12	61	61	11	6/3	12	544.2	473	221	168	145	561	80	8	29	2031	.233	25	53	9	16	28
Opponents	7.78	12-49	61	61	1	0/0	8	513.1	614	491	444	358	407	115	29	71	2016	.305	74	65	17	29	45

PB - Team (5), Ramirez 5, Opp (15). Pickoffs - Team (13), Lambson 5, Leake 3, Spence 2, Borup 1, Ramirez 1, Blair 1, Opp (5). SBA/ATT - Ramirez (33-48), Spence (8-10), Lambson (7-9), Blair (5-9), Leake (3-6), Swagerty (3-5), Newman (3-4), Franzblau (1-4), Ishida (4-4), Barnes (1-1), Borup (0-1).

RUNS BY INNING

	1	2	3	4	5	6	7	8	9	EX	TOTAL
ASU	56	62	62	50	59	64	37	66	34	1	491
OPP	11	22	21	25	22	25	32	35	28	0	221



.438 160 28 191 18

.334 64 31 255 16

.414

12 28

.305 11 16 17-22

48-64

719 283 22

690 254 27

.979



FINAL 2009 PAC-10 STATISTICS

Home: 13-2 AVG GP-GS SLG% BB HBP SO GDP Player R HR RBI TB OB% SF SH SB-ATT PO E FLD% AB н 2B 3B A 85 28 Kipnis, Jason.... .365 25-24 26 31 9 1 4 24 54 .635 27 4 13 0 .521 3 1 10-11 47 1 0 1.000 37 Maggi, Drew..... .364 25-22 77 27 28 3 2 0 15 35 455 20 1 11 0 - 500 0 5 10-10 34 64 2 .980 55 Ramirez, Carlos.. .356 27-27 101 23 36 0 29 58 .574 16 2 20 .446 2 2-3 242 20 .992 19 31 49 22 0 1.000 11 Newman, Matt.... .313 27-26 0 28 .495 0 2 .385 30 3 22 McDonald, Jared.. .313 27 61 23 23-14 48 10 15 0 9 .563 .411 2-2 1 .988 29 Torrez, Raoul.... .268 25-23 82 18 22 1 18 31 .378 8 24 .368 0 7 9-12 16 31 .904 2 MacPhee, Zack.... .256 26-26 86 18 22 0 1 13 27 .314 16 20 .396 0 4 1-6 30 72 .944 .958 49 Calhoun, Kole.... .250 26-20 80 16 20 0 2 13 32 .400 18 .371 3-5 23 0 30 Torrez, Riccio... .230 24-21 74 10 17 0 2 11 27 .365 10 3 23 .345 1-1 184 12 .995 20 Ruiz, Abe..... .435 14-6 23 4 .652 .517 1-1 1 1 0 1.000 13 Barnes, Austin... .333 7-1 6 1 0 0 0 0 2 .333 0 .429 0 0 1-1 6 1 .875 23 Ruettiger, Johnny .281 19-11 8 0 0 9 .281 11 .500 6-8 0 0 1.000 32 0 1 1 0 5 25 Wilson, Zach.... .235 14-11 34 3 8 Λ Λ 3 10 .294 R .308 Ω 0-0 Ο Ω 0 .000 8 Leake, Mike..... .154 5-3 13 2 0 0 0 0 2 .154 0 4 0 .154 0 0 0-0 15 25 1 .976 46 Workman, Andy.... .133 .200 .435 5 0 1.000 3 Swagerty, Jordan. .000 6-2 12 1 0 0 0 0 0 0 .000 0 3 1 .077 0 0-0 12 4 0 1.000 0 15 Magee, Brandon... .000 3-0 0 0 0 0 .000 0 .333 0-0 0 0 .000


LOB - Team (218), Opp (183). DPs turned - Team (19), Opp (23). CI - Team (1), Ramirez 1, Opp (3). IBB - Team (8), Kipnis 4, McDonald 1, Ruettiger 1, Calhoun 1, Newman 1, Opp (2). Picked off - McDonald 1.

5 23 171 381

5 14 91 294

Player	ERA	W-L	APP	GS	CG	SHO/CBO	sv	IP	H	R	ER	BB	SO	2B	3B	HR	AB	B/Avg	WP	HBP	BK	SFA	SHA
8 Leake, Mike	1.27	9-0	9	9	6	2/0	0	77.2	44	11	11	12	87	6	1	2	260	.169	0	8	1	2	4
40 Lambson, Mitchell	2.64	4-2	14	1	1	0/0	3	44.1	29	15	13	14	43	4	1	4	151	.192	2	5	1	2	5
45 Spence, Josh	3.09	5-1	7	7	1	0/0	0	46.2	46	20	16	14	59	6	0	2	181	.254	1	6	0	1	4
43 Blair, Seth	5.05	2-2	8	7	0	0/1	0	35.2	40	26	20	13	37	11	0	4	140	.286	2	8	0	3	3
58 Brule, Kyle	0.00	0-0	2	0	0	0/0	0	1.0	1	0	0	0	0	0	0	0	4	.250	0	0	0	0	0
36 Ishida, Jeeter	0.00	0-0	1	0	0	0/0	0	0.1	0	0	0	0	0	0	0	0	1	.000	0	0	0	0	0
3 Swagerty, Jordan.	3.91	1-0	9	3	0	0/0	1	23.0	29	15	10	6	18	6	0	0	94	.309	3	3	0	2	0
56 Franzblau, Jason.	5.79	0-0	6	0	0	0/1	0	4.2	6	3	3	2	6	1	1	0	18	.333	0	0	0	0	0
51 Borup, Jake	6.75	0-0	3	0	0	0/0	0	2.2	2	2	2	1	2	0	0	1	10	.200	2	1	0	0	0
49 Calhoun, Kole	16.88	0-0	4	0	0	0/0	0	2.2	6	5	5	1	3	2	2	1	13	.462	0	0	0	1	0
11 Newman, Matt	27.00	0-1	1	0	0	0/0	0	1.0	3	4	3	1	0	0	0	0	8	.375	0	0	0	0	0
Totals	3.12	21-6	27	27	8	3/1	4	239.2	206	101	83	64	255	36	5	14	880	.234	10	31	2	11	16
Opponents	6.77	6-21	27	27	1	0/0	2	230.0	255	192	173	160	191	47	5	23	869	.293	33	28	7	12	28

PB - Team (2), Ramirez 2, Opp (6). Pickoffs - Team (6), Leake 2, Spence 1, Lambson 1, Blair 1, Ramirez 1, Opp (1). SBA/ATT - Ramirez (17-20), Lambson (4-6), Spence (5-5), Blair (3-4), Leake (1-2), Swagerty (2-2), Ishida (2-2), Franzblau (0-1).



869 192 255 47

880 101 206 36

27-27







2009 NCAA TOURNAMENT STATISTICS

Record: 5-0 Home: 5-0 Away: 0-0 GP-GS OB% Player AVG 3B TB SLG% BB HBP SO GDP SF SH SB-ATT PO A E FLD% AB R 2B HR RBI 23 Ruettiger, Johnny .462 5-5 13 6 0 0 0 3 6 .462 8 0 2 0 .667 0 1 4-4 1 0 0 1.000 28 Kipnis, Jason.... .429 5-5 21 5 2 0 2 6 17 . 810 3 n 4 0 - 500 0 1 5-5 1.3 0 0 1.000 49 Calhoun, Kole.... .381 5-5 21 8 0 0 10 .476 0 3 .480 0 0 0-1 7 0 1 .875 55 Ramirez, Carlos.. .375 0 2 0 1.000 5-5 16 0 .438 .583 0 37 Maggi, Drew..... .364 5-5 10 14 22 0 0 .409 .440 2-3 5 .828 11 Newman, Matt.... .333 5-4 18 5 0 0 11 .611 0 0 .381 0 1-1 5 0 0 1.000 2 MacPhee, Zack.... .313 5-5 16 5 0 0 0 5 5 .313 1 1 0 .476 0 0 1-1 10 14 1 .960 22 McDonald, Jared.. .273 4-2 11 1 3 0 3 .636 0 0 2 .273 0 0 0-0 7 1 .917 30 Torrez, Riccio... .250 4-4 16 3 4 0 0 0 3 .250 0 0 2 1 .235 1 1-1 26 0 0 1.000 29 Torrez, Raoul.... .067 .067 0 1.000 20 Ruiz, Abe...... .000 1-1 0 0 0 0 0 0 .000 0 0 .000 0-0 0 .000 5-5 171 44 56 12 Λ 3 39 77 .450 31 36 5 .438 2 5 15-17 135 40 R .956 Opponents..... .197 5-5 173 16 34 5 0 3 16 48 .277 8 1 55 4 .236 0 0 1-1 126 55 9 .953 LOB - Team (43), Opp (31). DPs turned - Team (4), Opp (7). IBB - Team (1), Ramirez 1. Player ERA W-L APP GS CG SHO/CBO SV ΙP н R ER BB SO 2B 3B HR AB B/Avg WP HBP BK SFA SHA 43 Blair, Seth..... 0.00 1-0 1 0/0 6.0 24 40 Lambson, Mitchell 0.00 0/0 4.0 13 .077 0 56 Franzblau, Jason. 0.00 0-0 0/0 2.0 0 0 .000 0 0 8 Leake, Mike..... 2.12 2-0 0/0 0 17.0 3 0 63 .206 0 2 1 13 5 4 22 0 0 0 45 Spence, Josh.... 2.25 1-0 2 1 0/0 0 12.0 9 5 3 1 12 0 0 1 47 .191 0 0 0 0 3 Swagerty, Jordan. 6.75 0/0 20 .350 0 Totals..... 2.00 Opponents..... 8.36 0-5 5 5 0 0/0 0 42.0 56 44 39 31 36 12 0 3 171 .327 5

PB - Team (1), Ramirez 1, Opp (2). SBA/ATT - Ramirez (1-1), Leake (1-1).









2009 Season Results

Game date		Opposing team	Score		e/r h e		Overall	Pac-10	Pitcher of record	Attend Time
Feb 20,	2009	Wisconsin-Milwaukee	W 15-3	15 15	1/33	2 9	1- 0- 0	0- 0- 0	Spence (W 1-0)	2532 2:50
Feb 21,	2009	Wisconsin-Milwaukee	W 13-5	13 11	4/54	0 9	2- 0- 0	0- 0- 0	Leake (W 1-0)	- 2:35
Feb 21,	2009	Wisconsin-Milwaukee	W 14-1	14 13	2/15	4 9	3- 0- 0	0- 0- 0	Blair (W 1-0)	2786 3:00
Feb 22,	2009	Wisconsin-Milwaukee	W 11-0	11 11	1/04	1 9	4- 0- 0	0- 0- 0	Lambson (W 1-0)	2574 2:40
Feb 24,		#15 Missouri	W 3-1	3 5		1 9	5- 0- 0	0- 0- 0	Spence (W 2-0)	2566 2:50
!Feb 26,		#15 Missouri	W 2-1	2 5	2/13		6- 0- 0	0- 0- 0	Leake (W 2-0)	2603 2:20
!Feb 27,		Northern Illinois	W 6-1	6 7		3 9	7- 0- 0	0- 0- 0	Franzblau (W 1-0)	2819 2:55
!Feb 28,		#22 Oregon State	W 6-3	6 9	2/34		8- 0- 0	0- 0- 0	Lambson (W 2-0)	3547 2:45
!Mar 01,		#15 Missouri	2-5 L	2 6		8	8- 1- 0	0- 0- 0	Swagerty (L 0-1)	3168 3:05
Mar 05,		Holy Cross	W 15-0		0/0 3 3	9	9- 1- 0	0- 0- 0	Leake (W 3-0)	2573 2:35
Mar 06, Mar 07,		Holy Cross Holy Cross	W 12-1 W 11-3	12 14 11 12	1/1 5 2/3 5	4 9 0 9	10- 1- 0 11- 1- 0	0- 0- 0	Newman (W 1-0) Lambson (W 3-0)	3160 2:55 2765 2:40
		s Kansas State	2-6 L	2 6		1 9	11- 1- 0	0- 0- 0	Leake (L 3-1)	4375 2:40
-		Kansas State	W 12-1	12 18		2 9	12- 2- 0	0- 0- 0	Spence (W 3-0)	5770 3:27
		s Kansas Jayhawks	W 9-4	9 9		1 9	13- 2- 0	0- 0- 0	Blair (W 2-0)	1462 2:40
		s Kansas Jayhawks	2-3 L	2 7		3 9	13- 3- 0	0- 0- 0	Lambson (L 3-1)	1926 3:00
		s Kansas Jayhawks	W 12-10	12 14	1/10 15	2 9	14- 3- 0	0- 0- 0	Leake (W 4-1)	5946 3:10
*Mar 20,	2009	Arizona	W 4-1	4 7	1/1 5	9	15- 3- 0	1- 0- 0	Leake (W 5-1)	4371 2:30
*Mar 21,	2009	Arizona	W 7-3	7 8	1/35	1 9	16- 3- 0	2- 0- 0	Spence (W 4-0)	4371 3:00
*Mar 22,	2009	Arizona	W 23-9	23 16	0/912	2 9	17- 3- 0	3- 0- 0	Lambson (W 4-1)	4371 3:20
*Mar 27,	2009 a	t USC	W 2-1	2 4	2/17	9	18- 3- 0	4- 0- 0	Spence (W 5-0)	713 2:30
*Mar 28,			W 10-1	10 12		1 9	19- 3- 0	5- 0- 0	Leake (W 6-1)	526 2:44
*Mar 29,			2-8 L	2 7	_, 0	0 9	19- 4- 0	5- 1- 0	Blair (L 2-1)	483 3:00
Mar 31,		#1 CS Fullerton	5-7 L	5 6		2 9	19- 5- 0	5- 1- 0	Franzblau (L 1-1)	3851 3:48
Apr 01,		#1 CS Fullerton	W 3-1	3 9		9	20- 5- 0	5- 1- 0	Blair (W 3-1)	3489 2:30
-		t Washington	W 3-1	3 9		1 9	21- 5- 0	6- 1- 0	Leake (W 7-1)	3675 2:55
_		t Washington	W 12-1 W 6-2	12 14		0 9	22- 5- 0	7- 1- 0 8- 1- 0	Spence (W 6-0)	647 2:57
_		t Washington t #1 Arkansas	W 6-2 3-7 L	6 7 3 7		29	23- 5- 0 23- 6- 0	8- 1- 0	Lambson (W 5-1) Calhoun (L 0-1)	576 2:17 8342 3:12
-		t #1 Arkansas	7-8 L	7 9		1 9	23- 6- 0	8- 1- 0	Franzblau (L 1-2)	11434 3:22
*Apr 10,		Washington State	W 13-3	13 13		2 9	24- 7- 0	9- 1- 0	Leake (W 8-1)	3146 2:40
*Apr 11,		Washington State	W 11-1	11 15		0 9	25- 7- 0	10- 1- 0	Spence (W 7-0)	2561 2:45
*Apr 12,		Washington State	4-10 L	4 9		1 9	25- 8- 0	10- 2- 0	Lambson (L 5-2)	2513 3:00
*Apr 17,		Stanford	W 14-6	14 16	3/ 6 10		26- 8- 0	11- 2- 0	Spence (W 8-0)	3376 3:12
*Apr 18,		Stanford	W 7-2	7 6	1/28) 9	27- 8- 0	12- 2- 0	Leake (W 9-1)	3950 2:35
*Apr 19,	2009	Stanford	W 6-3	6 7	2/37	1 9	28- 8- 0	13- 2- 0	Blair (W 4-1)	3028 2:45
Apr 21,	2009	Hawai'i	W 17-2	17 13	0/29	2 9	29- 8- 0	13- 2- 0	Swagerty (W 1-1)	2824 3:00
*Apr 24,	2009 a	t Cal	W 3-1	3 8	0/15	1 9	30- 8- 0	14- 2- 0	Leake (W 10-1)	329 2:18
*Apr 25,			6-10 L	6 13		9	30- 9- 0	14- 3- 0	Spence (L 8-1)	623 3:40
*Apr 26,			W 6-5	6 7		2 9	31- 9- 0	15- 3- 0	Lambson (W 6-2)	675 3:15
		t Arizona	W 20-3	20 16	1/ 3 11		32- 9- 0	15- 3- 0	Swagerty (W 2-1)	1115 3:05
_		t #22 Oregon State	W 4-2	4 7	-,	1 9	33- 9- 0	16- 3- 0	Leake (W 11-1)	3129 2:15
_		t #22 Oregon State	3-4 L	3 8 5 7		9	33-10- 0	16- 4- 0	Lambson (L 6-3)	2849 3:20
*May 03, May 05,		t #22 Oregon State San Diego	5-10 L W 8-7	5 7 8 13		1 9 2 (11)	33-11- 0 34-11- 0	16- 5- 0 16- 5- 0	Newman (L 1-1) Newman (W 2-1)	2853 3:17 2923 4:20
May 06,		San Diego	W 7-6	7 6	2/ 6 14		35-11- 0	16- 5- 0	Lambson (W 7-3)	2237 3:10
May 08,		Winthrop	W 14-3	14 16	2/38		36-11- 0	16- 5- 0	Leake (W 12-1)	2716 3:00
May 09,		Winthrop	W 10-9	10 13		2 9	37-11- 0	16- 5- 0	Blair (W 5-1)	3056 3:00
May 10,		Winthrop	W 5-0	5 9		1 9	38-11- 0	16- 5- 0	Franzblau (W 2-2)	2282 2:30
*May 15,		Oregon	W 9-0	9 11		2 9	39-11- 0	17- 5- 0	Leake (W 13-1)	3104 2:30
*May 16,		Oregon	W 10-2	10 14		1 9	40-11- 0	18- 5- 0	Swagerty (W 3-1)	3415 3:00
*May 17,		Oregon	W 8-0	8 9	0/04	4 9	41-11- 0	19- 5- 0	Blair (W 6-1)	2578 2:50
May 20,	2009 a	t Arizona	W 9-3	9 13	3/ 3 11	1 9	42-11- 0	19- 5- 0	Franzblau (W 3-2)	2072 2:55
*May 22,		UCLA	W 4-0	4 4	-,	0 9	43-11- 0	20- 5- 0	Leake (W 14-1)	3352 2:30
*May 23,		UCLA	4-10 L	4 6		1 9	43-12- 0	20- 6- 0	Blair (L 6-2)	3623 3:15
*May 24,		UCLA	W 6-5	6 11		0 9	44-12- 0	21- 6- 0	Lambson (W 8-3)	2854 3:25
~May 29,		KENT STATE	W 17-6	17 17		3 9	45-12- 0	21- 6- 0	Swagerty (W 4-1)	3543 3:15
~May 30,		ORAL ROBERTS	W 4-1	4 8		2 9	46-12- 0	21- 6- 0	Leake (W 15-1)	4201 2:38
~May 31,		ORAL ROBERTS	W 8-3	8 5		1 9	47-12- 0	21- 6- 0	Blair (W 7-2)	3467 2:24
&Jun 06, &Jun 07,		#13 CLEMSON	W 7-4 W 8-2	7 14 8 12		19 29	48-12- 0 49-12- 0	21- 6- 0 21- 6- 0	Leake (W 16-1)	4381 2:54 4406 2:52
woun 07,	2009	#13 CLEMSON	w 8-2	8 12	0/24	4 9	49-12- U	ZI- 0- 0	Spence (W 9-1)	4400 2:52

[&]amp; = NCAA Tempe Super Regional (Tempe, Ariz.)



^{~ =} NCAA Tempe Regional (Tempe, Ariz.)

^{! =} DeMarini Invitational (Tempe, Ariz.)

^{# =} Coca-Cola Classic (Surprise, Ariz.)

^{? =} Safeco Field (Seattle, Wash.)
* = Conference game

⁽⁾ extra inning game





Season Highs

```
TEAM GAME HIGHS
                                   Batting
       At bats: 44 - vs Kansas State (Mar 11, 2009 at Surprise, Ariz.)
                44 - at Arizona Wildcats (Apr 29, 2009)
    Runs scored: 23 - vs Arizona Wildcats (Mar 22, 2009)
           Hits: 18 - vs Kansas State (Mar 11, 2009 at Surprise, Ariz.)
           RBIs: 22 - vs Arizona Wildcats (Mar 22, 2009)
            Triples: 4 - vs Wisconsin-Milwaukee (Feb 20, 2009)
                       4 - vs Winthrop Eagles (May 08, 2009)
     Home runs: 6 - vs Wisconsin-Milwaukee (Feb 21, 2009)
    Total bases: 33 - vs Hawai'i Rainbows (Apr 21, 2009)
          Walks: 11 - vs Holy Cross (Mar 05, 2009)
               11 - vs Arizona Wildcats (Mar 22, 2009)
     Strikeouts: 13 - vs Oral Roberts (May 30, 2009)
                12 - vs Stanford Cardinal (Apr 18, 2009)
   Hit by pitch: 4 - vs Arizona Wildcats (Mar 22, 2009)
    Runners LOB: 14 - vs San Diego Toreros (May 05, 2009)
                                    Pitching
Innings pitched: 11.0 - vs San Diego Toreros (May 05, 2009)
  Runs allowed: 10 - (5 games )
    Earned runs: 10 - at Cal Golden Bears (Apr 25, 2009)
                10 - vs UCLA Bruins (May 23, 2009)
  Walks allowed: 8 - vs Kansas Jayhawks (Mar 14, 2009 at Surprise, Ariz.)
                 8 - at Oregon State (May 02, 2009)
     Strikeouts: 15 - (5 games )
   Hits allowed: 16 - at Cal Golden Bears (Apr 25, 2009)
Triples allowed: 2 - vs Missouri Tigers (Feb 24, 2009)
 Homers allowed: 2 - (5 games )
  Wild pitches: 3 - vs Northern Illinois (Feb 27, 2009)
   Hit batters: 4 - vs Stanford Cardinal (Apr 17, 2009)
                             INDIVIDUAL GAME HIGHS
                                    Batting
           Hits: 5 - Newman, Matt vs Washington State (Apr 11, 2009)
           RBIs: 6 - Kipnis, Jason vs Arizona Wildcats (Mar 22, 2009)
       Triples: 2 - Ruettiger, Johnny vs Winthrop Eagles (May 08, 2009)
     Home runs: 2 - Kipnis, Jason vs Wisconsin-Milwaukee (Feb 21, 2009)
                  2 - Ramirez, Carlos vs Wisconsin-Milwaukee (Feb 21, 2009)
                 2 - Newman, Matt at Cal Golden Bears (Apr 25, 2009)
    Total bases: 10 - Ramirez, Carlos vs Wisconsin-Milwaukee (Feb 21, 2009)
          Walks: 4 - Kipnis, Jason at Oregon State (May 03, 2009)
   Hit by pitch: 2 - Torrez, Raoul at Washington (Apr 04, 2009)
                                    Pitching
   Runs allowed: 7 - Blair, Seth vs UCLA Bruins (May 23, 2009)
   Earned runs: 7 - Blair, Seth vs UCLA Bruins (May 23, 2009)
  Walks allowed: 5 - Leake, Mike at Washington (Apr 03, 2009)
                  5 - Blair, Seth at Arkansas (Apr 07, 2009)
                 5 - Lambson, Mitchell at Oregon State (May 02, 2009)
     Strikeouts: 15 - Leake, Mike vs Arizona Wildcats (Mar 20, 2009)
                 15 - Leake, Mike vs Oral Roberts (May 30, 2009)
   Hits allowed: 9 - Spence, Josh at Cal Golden Bears (Apr 25, 2009)
                  9 - Swagerty, Jordan vs Winthrop Eagles (May 09, 2009)
Doubles allowed: 3 - Blair, Seth at USC Trojans (Mar 29, 2009)
```



3 - Blair, Seth vs UCLA Bruins (May 23, 2009)
Hit batters: 4 - Spence, Josh vs Stanford Cardinal (Apr 17, 2009)





2009 Game by Game Batting

Date (Opponent	AB	R	н	RBI	2B	3B	HR	вв	IBB	SB	CS	HBP	SAC	SF	GDP	K	PO	A	E	Avg
	WISCONSIN-MILWAUKEE	38	15	15	13	1	4	1	7	0	3	1	2	0	1	0	8	27	13	1	.395
	WISCONSIN-MILWAUKEE	33	13	11	13	1	0	6	7	0	4	0	2	0	0	1	4	27	12	4	.366
Feb 21, 2009 W	WISCONSIN-MILWAUKEE	38	14	13	14	5	3	2	9	0	3	0	3	0	0	1	5	27	9	2	.358
	WISCONSIN-MILWAUKEE	32	11	11	11	5	3	1	6	0	0	1	2	0	3	0	6	27	8	1	.355
	MISSOURI TIGERS	27	3	5	3	0	0	2	2	0	2	0	2	0	1	0	6	27	5	0	.327
	MISSOURI TIGERS	29	2	5	2	1	0	0	0	0	5	0	2	0	0	0	9	27	12	2	.305
	NORTHERN ILLINOIS	27	6	7	3	0	0	1	5	0	1	4	1	0	0	1	3	27	15	1	.299
	OREGON STATE	29	6	9	6	0	0	2	4	1	0	0	1	2	1	1	8	27	12	2	.300
	MISSOURI TIGERS	29	2	6	2	1	0	0	5	0	1	0	0	1	0	0	9	24	13	0	.291
	HOLY CROSS	29	15	11	14	0	1	1	11	0	1	0	1	2	1	2	3	27	6	0	.299
	HOLY CROSS	39	12	14	12	5	0	2	6	0	2	0	2	0	1	0	9	27	11	1	.306
	HOLY CROSS	33	11	12	10	4	1	0	9	0	3	2	0	0	0	1	3	27	8	2	.311
	Kansas State	32	2	6	2	0	0	1	5	0	1	1	1	0	0	0	2	27	14	1	.301
	Kansas State	44	12	18	12	2	1	2	4	0	1	0	0	0	0	0	11	27	12	3	.312
	Kansas Jayhawks	32	9	9	9	1	0	1	2	0	0	1	2	0	1	0	6	27	10	0	.312
	_	33	2	7	2	1	0	0	2	0	1	0	0	1	0	0	8	27	10	1	.303
	Kansas Jayhawks				11		0	2	5	0	0	0	1	0	1	0	6	27	10	1	.303
Mar 15, 2009 vs I	_	37	12	14		5		0									11			1	
	ARIZONA WILDCATS	26	4	7	4	1	0	•	6	0	1	1	2	3	0	1		27	9	_	.307
	ARIZONA WILDCATS	28	7	8	6	1	0	0	5	0	1	-	2	1	2	-	7 7	27	5	1	.306
	ARIZONA WILDCATS	39	23	16	22	2	1	1	11	0	-	0	_	-		0		27	5	0	.312
Mar 27, 2009 at *T	_	30	2	4	2	0	0	0	3	0	1	0	1	0	1	0	8	27	10	2	.304
Mar 28, 2009 at *T		36	10	12	8	4	0	2	6	2	2	0	0	2	1	0	11	27	11	0	.306
Mar 29, 2009 at *T		33	2	7	1	3	0	1	2	0	4	1	3	0	0	0	12	24	13	1	.301
	CAL STATE FULLERTON	31	5	6	4	1	0	1	6	0	0	1	2	0	1	1	8	27	15	2	.297
_	CAL STATE FULLERTON	28	3	9	3	2	0	1	3	0	0	1	1	2	0	2	5	27	15	1	.298
Apr 03, 2009 at *V	-	33	3	9	3	3	0	1	7	1	2	0	1	2	0	0	5	27	9	0	.297
Apr 04, 2009 at *V	-	37	12	14	11	4	0	2	6	0	1	2	3	2	0	0	6	27	10	1	.300
Apr 05, 2009 at *V	_	32	6	7	5	1	0	0	6	0	5	0	0	1	0	1	7	27	11	0	.298
Apr 07, 2009 at A	Arkansas	29	3	7	2	1	0	1	7	0	2	2	0	0	0	2	7	24	10	3	.296
	Arkansas	32	7	9	7	2	0	1	7	0	0	1	1	1	0	1	7	24	16	2	.295
	WASHINGTON STATE	38	13	13	13	1	0	4	5	0	3	0	0	0	0	0	10	27	11	0	.297
•	WASHINGTON STATE	36	11	15	10	4	0	1	7	0	0	1	0	1	0	1	9	27	10	1	.301
Apr 12, 2009 *V	WASHINGTON STATE	33	4	9	4	1	0	0	4	0	5	1	0	2	0	1	5	27	11	3	.300
Apr 17, 2009 *8	STANFORD CARDINAL	37	14	16	13	4	0	1	6	0	1	1	1	1	1	1	5	27	8	3	.305
Apr 18, 2009 *5	STANFORD CARDINAL	29	7	6	6	1	1	0	8	1	0	1	1	0	0	0	12	27	14	1	.302
Apr 19, 2009 *S	STANFORD CARDINAL	29	6	7	3	2	0	0	9	0	1	0	0	1	0	1	2	27	9	2	.301
Apr 21, 2009 H	HAWAI'I RAINBOWS	35	17	13	16	2	3	4	10	0	2	0	1	1	2	0	5	27	7	0	.303
Apr 24, 2009 at *0	Cal Golden Bears	29	3	8	3	0	0	1	5	2	1	1	0	1	0	1	9	27	12	0	.302
Apr 25, 2009 at *0	Cal Golden Bears	38	6	13	6	2	0	2	3	0	1	0	1	1	1	1	9	24	9	0	.303
Apr 26, 2009 at *0	Cal Golden Bears	29	6	7	5	1	0	0	6	0	5	2	1	2	1	0	7	27	6	2	.302
Apr 29, 2009 at A	Arizona Wildcats	44	20	16	19	5	1	3	7	0	1	0	1	0	0	0	8	27	14	1	.304
May 01, 2009 at *0	Oregon State	34	4	7	3	1	0	0	1	0	3	0	1	0	1	0	8	27	11	1	.302
May 02, 2009 at *0	Oregon State	31	3	8	3	3	1	0	6	0	0	1	1	0	0	2	4	26	8	0	.301
May 03, 2009 at *0	Oregon State	30	5	7	3	2	0	0	8	1	3	0	2	3	0	2	8	24	15	2	.299
May 05, 2009	SAN DIEGO TOREROS	43	8	13	7	1	1	2	9	0	2	0	1	0	0	0	6	33	13	2	.299
May 06, 2009	SAN DIEGO TOREROS	27	7	6	5	3	0	0	9	1	4	1	1	1	1	0	6	27	10	2	.298
May 08, 2009 W	WINTHROP EAGLES	39	14	16	13	2	4	1	6	1	3	0	2	1	1	0	7	27	12	2	.301
May 09, 2009 W	WINTHROP EAGLES	35	10	13	10	4	1	4	4	1	2	1	0	0	0	0	3	27	13	4	.302
May 10, 2009 V	WINTHROP EAGLES	32	5	9	4	1	0	2	5	1	1	0	1	0	0	2	4	27	16	0	.302
May 15, 2009 *0	OREGON DUCKS	29	9	11	9	2	1	0	9	0	3	2	1	0	0	3	2	27	12	0	.303
May 16, 2009 *0	OREGON DUCKS	36	10	14	8	1	1	3	5	0	0	1	1	0	0	1	3	27	10	0	.305
_	OREGON DUCKS	29	8	9	7	0	0	1	9	0	2	0	1	3	0	1	3	27	13	0	.305
_	Arizona Wildcats	40	9	13	8	0	1	1	5	0	3	1	0	0	0	0	8	27	10	3	.306
_	UCLA BRUINS	28	4	4	4	0	0	2	6	0	2	1	0	0	0	0	10	27	14	0	.303
	UCLA BRUINS	29	4	6	3	1	0	0	5	0	0	0	0	0	2	0	5	27	14	0	.302
_	UCLA BRUINS	31	6	11	6	2	0	1	6	1	1	0	1	2	0	1	6	27	13	1	.302
•	KENT STATE	38	17	17	14	4	0	1	10	0	5	1	2	0	2	1	4	27	9	4	.305
_	ORAL ROBERTS	34	4	8	4	2	0	0	5	0	3	0	0	1	0	1	13	27	7	0	.304
	ORAL ROBERTS	26	8	5	7	0	0	1	8	0	0	0	1	2	0	2	5	27	4	2	.303
_	Clemson	36	7	14	7	2	0	1	4	0	4	1	0	0	0	1	6	27	11	2	.304
	Clemson	37	8	12	7	4	0	0	4	1	3	0	1	2	0	0	8	27	9	0	.305
Totals	CICHIOUII	2016	491	614	447	115	29		358	14	111	36	65	45	29	_	407		654	74	.305
JUGIS		2010	4.9.L	014	/	113	23	, 1	220	17		20	0.5	-20	43	20	107	T034	JJ4	, 1	. 505

MULTIPLE HIT GAMES	2	3	4	5+	Tot	MULTIPLE RBI GAMES 2 3 4 5+ T	ot
28 Kipnis, Jason	11	10	3	_	24	28 Kipnis, Jason 10 5 4 1	20
55 Ramirez, Carlos	14	5	2	-	21		19
11 Newman, Matt	14	4	-	1	19		15
37 Maggi, Drew	13	2	-	-	15		10
49 Calhoun, Kole	11	2	1	-	14	49 Calhoun, Kole 5 2 2 -	9
<pre>2 MacPhee, Zack</pre>	9	3	-	-	12	30 Torrez, Riccio 3 2 3 -	8
30 Torrez, Riccio	6	4	-	-	10	22 McDonald, Jared 4 1	5
23 Ruettiger, Johnny	5	2	-	-	7	37 Maggi, Drew 3 2	5
20 Ruiz, Abe	5	-	-	-	5		5
29 Torrez, Raoul	4	1	-	-	5	29 Torrez, Raoul 4 1	5
46 Workman, Andy	2	1	-	-	3	3 Swagerty, Jordan. 2 - 1 -	3
8 Leake, Mike	2	1	-	-	3	25 Wilson, Zach 3	3
22 McDonald, Jared	3	-	-	-	3	4 Murphy, Mike 2	2
25 Wilson, Zach	3	-	-	-	3	8 Leake, Mike 1	1
						23 Ruettiger, Johnny - 1	1
TEAM	102	35	6	1	144	46 Workman, Andy 1 -	1
						TEAM 64 26 17 5 1	12







2009 Game by Game Pitching

														•					
Date	Opponent	IP	H	R	ER	BB	SO	2B	3B	HR	WP	BK	HBP	DP :	IBB	Score	W-L	sv	ERA
Feb 20, 2009	WISCONSIN-MILWAUKEE	9.0	3	3	0	1	8	0	0	1	0	1	2	0	0	15-3	1-0	1	0.00
Feb 21, 2009	WISCONSIN-MILWAUKEE	9.0	4	5	1	2	10	2	0	0	2	0	3	1	0	13-5	2-0	1	0.50
	WISCONSIN-MILWAUKEE	9.0	5	1	0	5	12	0	0	0	2	0	1	1	0	14-1	3-0	1	0.33
Feb 21, 2009																			
Feb 22, 2009	WISCONSIN-MILWAUKEE	9.0	4	0	0	0	9	1	0	0	1	0	0	0	0	11-0	4-0	1	0.25
Feb 24, 2009	MISSOURI TIGERS	9.0	7	1	1	2	15	0	2	0	0	0	0	0	0	3-1	5-0	2	0.40
Feb 26, 2009	MISSOURI TIGERS	9.0	3	1	0	1	10	1	0	0	0	1	1	0	0	2-1	6-0	3	0.33
Feb 27, 2009	NORTHERN ILLINOIS	9.0	8	1	0	1	10	0	0	0	3	0	0	0	0	6-1	7-0	3	0.29
Feb 28, 2009	OREGON STATE	9.0	4	3	1	3	9	2	0	0	0	1	1	0	0	6-3	8-0	3	0.38
			_						•	•					•				
Mar 01, 2009	MISSOURI TIGERS	8.0	8	5	5	0	11	1	0	1	2	1	1	1	0	2-5	8-1	3	0.90
Mar 05, 2009	HOLY CROSS	9.0	3	0	0	2	14	0	0	0	0	0	1	0	0	15-0	9-1	3	0.81
Mar 06, 2009	HOLY CROSS	9.0	5	1	1	2	11	0	0	0	0	0	0	2	0	12-1	10-1	3	0.83
Mar 07, 2009	HOLY CROSS	9.0	5	3	3	2	12	0	0	1	0	2	1	0	0	11-3	11-1	3	1.01
Mar 10, 2009 vs	Kansas State	9.0	11	6	5	1	5	3	0	1	0	0	1	1	0	2-6	11-2	3	1.32
•									0	0	-				0			4	
Mar 11, 2009 vs	Kansas State	9.0	7	1	0	3	6	1	•	•	0	0	2	1	٠	12-1	12-2	-	1.22
Mar 13, 2009 vs	Kansas Jayhawks	9.0	9	4	4	4	6	1	0	1	0	0	1	2	0	9-4	13-2	4	1.41
Mar 14, 2009 vs	Kansas Jayhawks	9.0	8	3	3	8	15	3	0	0	0	0	0	1	0	2-3	13-3	4	1.51
Mar 15, 2009 vs	Kansas Jayhawks	9.0	15	10	9	6	9	2	1	1	0	0	0	1	0	12-10	14-3	4	1.95
Mar 20, 2009	*ARIZONA WILDCATS	9.0	5	1	1	1	15	2	0	1	0	0	1	1	0	4-1	15-3	4	1.90
	*ARIZONA WILDCATS	9.0	5	3	3	1	11	1	0	1	0	0	0	0	0	7-3	16-3	5	1.96
Mar 21, 2009															•				
Mar 22, 2009	*ARIZONA WILDCATS	9.0	12	9	9	4	9	4	1	0	1	0	0	0	0	23-9	17-3	5	2.31
Mar 27, 2009 at	*USC Trojans	9.0	7	1	0	3	10	1	0	0	0	0	0	0	0	2-1	18-3	5	2.20
Mar 28, 2009 at	*USC Trojans	9.0	5	1	1	1	6	0	1	0	0	0	0	1	0	10-1	19-3	5	2.15
Mar 29, 2009 at	_	8.0	12	8	7	3	8	4	0	2	0	0	2	0	0	2-8	19-4	5	2.37
	_								-	_		-							
Mar 31, 2009	CAL STATE FULLERTON	9.0	12	7	7	6	4	4	0	1	1	0	1	0	0	5-7	19-5	5	2.57
Apr 01, 2009	CAL STATE FULLERTON	9.0	5	1	0	2	5	0	0	0	0	1	1	0	0	3-1	20-5	6	2.46
Apr 03, 2009 at	*Washington	9.0	4	1	1	5	12	1	0	0	0	1	1	1	1	3-1	21-5	7	2.41
Apr 04, 2009 at	*Washington	9.0	8	1	0	3	15	1	0	0	1	0	0	0	0	12-1	22-5	7	2.32
Apr 05, 2009 at		9.0	5	2	2	3	9	0	0	1	0	0	0	1	0	6-2	23-5	7	2.30
		8.0	8	7	5	5	9	2	0	0	1	0	2	0	1	3-7	23-6	7	2.41
Apr 07, 2009 at	Arkansas								-		_				_				
Apr 08, 2009 at	Arkansas	8.0	11	8	5	5	3	1	0	0	0	0	1	2	1	7-8	23-7	7	2.50
Apr 10, 2009	*WASHINGTON STATE	9.0	8	3	3	1	12	0	0	0	0	0	3	0	0	13-3	24-7	7	2.52
Apr 11, 2009	*WASHINGTON STATE	9.0	9	1	1	0	12	1	0	0	0	0	1	2	0	11-1	25-7	7	2.47
Apr 12, 2009	*WASHINGTON STATE	9.0	13	10	1	3	7	2	0	2	1	0	2	0	1	4-10	25-8	7	2.43
Apr 17, 2009		9.0	10	6	5	2	10	3	0	0	0	0	4	1	0	14-6	26-8	7	2.50
_	*STANFORD CARDINAL								•						•				
Apr 18, 2009	*STANFORD CARDINAL	9.0	8	2	2	2	10	1	0	0	0	0	1	3	0	7-2	27-8	7	2.49
Apr 19, 2009	*STANFORD CARDINAL	9.0	7	3	2	1	9	0	0	2	0	0	0	1	0	6-3	28-8	8	2.47
Apr 21, 2009	HAWAI'I RAINBOWS	9.0	9	2	2	2	8	3	0	0	0	0	0	0	0	17-2	29-8	8	2.46
Apr 24, 2009 at	*Cal Golden Bears	9.0	5	1	1	1	7	0	0	1	0	0	0	1	0	3-1	30-8	8	2.42
_	*Cal Golden Bears	8.0	16	10	10	4	7	2	1	1	1	0	3	0	0	6-10	30-9	8	2.63
_																		•	
	*Cal Golden Bears	9.0	6	5	4	4	13	1	1	1	1	0	2	0	0	6-5	31-9	9	2.66
	Arizona Wildcats	9.0	11	3	3	0	5	1	0	0	0	0	1	2	0	20-3	32-9	9	2.67
May 01, 2009 at	*Oregon State	9.0	3	2	2	2	6	1	0	0	0	0	2	0	0	4-2	33-9	9	2.65
May 02, 2009 at	*Oregon State	8.2	8	4	4	8	7	1	0	0	0	0	2	1	0	3-4	33-10	9	2.69
May 03, 2009 at	_	8.0	10	10	8	4	2	2	1	0	2	0	1	2	0	5-10	33-11		2.82
May 05, 2009 dc	SAN DIEGO TOREROS	11.0	13	7	5	2	9	0	0	1	1	0	0	2	0	8-7	34-11		2.85
_											_								
May 06, 2009	SAN DIEGO TOREROS	9.0	14	6	4	2	9	4	0	1	0	0	0	1	0	7-6	35-11		2.88
May 08, 2009	WINTHROP EAGLES	9.0	8	3	0	2	8	2	0	1	0	0	0	2	0	14-3	36-11	10	2.82
May 09, 2009	WINTHROP EAGLES	9.0	15	9	9	3	8	2	0	2	1	0	0	0	0	10-9	37-11	10	2.95
May 10, 2009	WINTHROP EAGLES	9.0	7	0	0	1	5	1	0	0	0	0	0	2	0	5-0	38-11		2.89
May 15, 2009	*OREGON DUCKS	9.0	3	0	0	0	12	0	0	0	0	0	0	0	0	9-0	39-11		2.83
_									-		-				-				
May 16, 2009	*OREGON DUCKS	9.0	9	2	2	0	13	2	0	0	2	0	1	1	0	10-2	40-11		2.81
May 17, 2009	*OREGON DUCKS	9.0	4	0	0	2	7	0	0	0	0	0	2	1	0	8-0	41-11	10	2.76
May 20, 2009 at	Arizona Wildcats	9.0	11	3	2	0	6	2	0	0	0	0	0	1	0	9-3	42-11	10	2.74
May 22, 2009	*UCLA BRUINS	9.0	4	0	0	0	12	1	0	0	0	0	1	1	0	4-0	43-11	10	2.69
May 23, 2009	*UCLA BRUINS	9.0	12	10	10	4	5	4	0	0	1	0	2	1	0	4-10	43-12		2.82
_						_					_				-				
May 24, 2009	*UCLA BRUINS	9.0	8	5	4	2	9	1	0	2	0	1	0	0	0	6-5	44-12		2.85
May 29, 2009	KENT STATE	9.0	12	6	4	2	10	1	0	2	1	0	0	1	0	17-6	45-12		2.87
May 30, 2009	ORAL ROBERTS	9.0	5	1	1	2	15	2	0	0	0	0	0	1	0	4-1	46-12	10	2.83
May 31, 2009	ORAL ROBERTS	9.0	4	3	0	2	11	1	0	0	0	0	1	0	0	8-3	47-12	11	2.79
Jun 06, 2009	Clemson	9.0	9	4	3	1	9	1	0	0	0	0	0	2	0	7-4	48-12		2.79
			4	2		1								0	-				
Jun 07, 2009	Clemson	9.0			2		10	0	0	1	0	0	0		0	8-2	49-12		2.78
Totals		544.2	473	221	168	145	561	80	8	29	25	9	53	46	4	491-221	49-12	12	2.78







2009 Fielding Statistics

Player	C	PO	A	E	FLD%	DPs	SBA	CSB	SBA%	PB	CI
28 Kipnis, Jason	109	107	2	0	1.000	0	0	0		0	0
11 Newman, Matt	76	63	13	0	1.000	3	3	1	.750	0	0
40 Lambson, Mitchell	20	2	18	0	1.000	0	7	2	.778	0	0
51 Borup, Jake	3	2	1	0	1.000	0	0	1	.000	0	0
36 Ishida, Jeeter	3	1	2	0	1.000	0	4	0	1.000	0	0
58 Brule, Kyle	2	1	1	0	1.000	0	0	0		0	0
55 Ramirez, Carlos	570	517	50	3	.995	0	33	15	.688	5	1
22 McDonald, Jared	230	171	56	3	.987	20	0	0		0	0
30 Torrez, Riccio	306	276	25	5	.984	24	0	0		0	0
8 Leake, Mike	89	49	38	2	.978	9	3	3	.500	0	0
20 Ruiz, Abe	72	66	3	3	.958	7	0	0		0	0
2 MacPhee, Zack	248	85	152	11	.956	27	0	0		0	0
45 Spence, Josh	22	2	19	1	.955	1	8	2	.800	0	0
3 Swagerty, Jordan.	63	48	12	3	.952	3	3	2	.600	0	0
49 Calhoun, Kole	82	76	1	5	.939	0	0	0		0	0
37 Maggi, Drew	223	69	139	15	.933	25	0	0		0	0
29 Torrez, Raoul	115	27	79	9	.922	6	0	0		0	0
4 Murphy, Mike	24	3	19	2	.917	1	0	0		0	0
13 Barnes, Austin	33	29	1	3	.909	0	1	0	1.000	0	1
43 Blair, Seth	20	5	13	2	.900	0	5	4	.556	0	0
56 Franzblau, Jason.	18	7	9	2	.889	1	1	3	.250	0	0
23 Ruettiger, Johnny	17	14	1	2	.882	0	0	0		0	0
46 Workman, Andy	16	14	0	2	.875	0	0	0		0	0
48 Annino, Tony	1	0	0	1	.000	0	0	0		0	0
35 Preach, RJ	0	0	0	0	.000	0	0	0		0	0
15 Magee, Brandon	0	0	0	0	.000	0	0	0		0	0
25 Wilson, Zach	0	0	0	0	.000	0	0	0		0	0
Totals	2362	1634	654	74	.969	46	34	18	.654	5	2
Opponents	2205	1540	586	79	.964	45	111	36	.755	15	7







GAME 1

#6 SUN DEVILS 15, Wisconsin-Milwaukee 3

Feb 20, 2009 at Packard Stadium

HR ASU - Newman (1)

GAME 2

#6 SUN DEVILS 13, Wisconsin-Milwaukee 5

Feb 21, 2009 at Packard Stadium

Wisconsin-Milwaukee. 100 000 202 - 5 4 0
Arizona State...... 301 410 04x - 13 11 4

W-Leake (1-0) L-Hetebrueg (0-1) T-2:35 HR ASU - Kipnis 2 (2), Ramirez 2 (2), Ruiz (1), Calhoun (1)

Game One of Doubleheader

GAME 3

#6 SUN DEVILS 14, Wisconsin-Milwaukee 1

Feb 21, 2009 at Packard Stadium

Wisconsin-Milwaukee. 000 001 000 - 1 5 4
Arizona State...... 050 231 12X - 14 13 2

W-Blair (1-0) L-Franzke (0-1) T-3:00 A-2786 HR ASU - Kipnis (3), Ramirez (3) Game Two of Doubleheader

GAME 4

#6 SUN DEVILS 11, Wisconsin-Milwaukee 0

Feb 22, 2009 at Packard Stadium

Wisconsin-Milwaukee. 000 000 000 - 0 4 1
Arizona State...... 114 300 20X - 11 11 1

W-Lambson (1-0) L-Herbert (0-1) T-2:40 A-2574

GAME 5

#4 SUN DEVILS 3, #15 Missouri 1

HR ASU - Ramirez (4)

Feb 24, 2009 at Packard Stadium

T-2:50 A-2566

HR ASU - Kipnis(4), McDonald (1)

GAME 6 #4 SUN DEVILS 2, #15 Missouri 1

Feb 26, 2009 at Packard Stadium

Missouri Tigers.... 000 000 001 - 1 3 1
Arizona State..... 110 000 00X - 2 5 2
W-Leake (2-0) S-Swagerty(2) L-Gibson (1-1)
T-2:20 A-2603

GAME 7

#4 SUN DEVILS 6, Northern Illinois 1

Feb 27, 2009 at Packard Stadium

GAME 8 #4 SUN DEVILS 6, #22 Oregon State 3

Feb 28, 2009 at Packard Stadium

GAME 9 #14 Missouri 5, #4 SUN DEVILS 2 (8)

Mar 1, 2009 at Packard Stadium

GAME 10 #5 SUN DEVILS 15, Holy Cross 0

Game called in 8th due to travel rule

Mar 5, 2009 at Packard Stadium







GAME 11 #5 SUN DEVILS 12, Holy Cross 1

Mar 6, 2009 at Packard Stadium

Holy Cross...... 000 100 000 - 1 5 4
Arizona State..... 114 014 10X - 12 14 1

W-Newman (1-0) L-Holmes (0-2) T-2:55 A-3160 HR ASU - Kipnis (5), Swagerty (3)

GAME 12 #5 SUN DEVILS 11, Holy Cross 3

Mar 7, 2009 at Packard Stadium

Holy Cross...... 000 200 100 - 3 5 0 Arizona State..... 053 020 01x - 11 12 2

W-Lambson (3-0) L-Shapiro (0-2) T-2:40 A-2765 HR HC - Oxford

GAME 13

Kansas State 6, #4 SUN DEVILS 2

Mar 10, 2009 at Surprise Stadium

Kansas State..... 100 100 040 - 6 11 1
Arizona State..... 010 000 001 - 2 6 1

W-Morris (4-0) S-Allen(2) L-Leake (3-1) T-2:29 A-4375

HR KS - King (5)

HR ASU - Ramirez (6)

GAME 14 #4 SUN DEVILS 12, Kansas State 1

Mar 11, 2009 at Surprise Stadium

T-3:27 A-5770 HR ASU - Calhoun (2), Ramirez (7)

GAME 15 #4 SUN DEVILS 9, Kansas 4

HR ASU - Ramirez (8)

Mar 13, 2009 at Surprise Stadium

GAME 16 Kansas 3, #4 SUN DEVILS 2

Mar 14, 2009 at Surprise Stadium

W-Walz (2-0) S-Smyth(3) L-Lambson (3-1) T-3:00 A-1926

GAME 17 #4 SUN DEVILS 12, Kansas 10

Mar 15, 2009 at Surprise Stadium

Kansas Jayhawks.... 000 220 150 - 10 15 2
Arizona State..... 004 035 00X - 12 14 1
W-Leake (4-1) L-Murray (0-1) T-3:10 A-5946
HR KU - Faunce
HR ASU - Calhoun (3), Torrez, Ri. (1)

GAME 18 #4 SUN DEVILS 4, Arizona 1

Mar 20, 2009 at Packard Stadium

GAME 19 #4 SUN DEVILS 7, Arizona 3

Mar 21, 2009 at Packard Stadium

GAME 20 #4 SUN DEVILS 23, Arizona 9

Mar 22, 2009 at Packard Stadium







GAME 21 #2 SUN DEVILS 2, USC 1

WP-Spence (5-0) L-Boxberger (2-3) T-2:30 A-713

GAME 22 #2 SUN DEVILS 10, USC 1

Mar 28, 2009 at Dedeaux Field

GAME 23 USC 8, #2 SUN DEVILS 8

Mar 29, 2009 at Dedeaux Field

Arizona State...... 101 000 000 - 2 7 1
USC Trojans...... 112 003 10X - 8 12 0

W-Stock (1-0) S-Cooper(1) L-Blair (2-1)

T-3:00 A-483 HR ASU - Kipnis (8) HR USC - Vasquez, Oropesa

GAME 24 #1 Cal State Fullerton 7, #3 SUN DEVILS 5

Mar 31, 2009 at Packard Stadium

GAME 25 #3 SUN DEVILS 3, #1 Cal State Fullerton 1

Apr 1, 2009 at Packard Stadium

Cal State Fullerton. 000 100 000 - 1 5 0

Arizona State...... 000 012 00X - 3 9 1

W-Blair (3-1) S-Spence(1) L-Rath (1-1)

T-2:30 A-3489

GAME 26 #3 SUN DEVILS 3, Washington 1

Apr 3, 2009 at Safeco Field

GAME 27 #3 SUN DEVILS 12, Washington 1

Apr 4, 2009 at Husky Ballpark

GAME 28 #3 SUN DEVILS 6, Washington 2

Apr 5, 2009 at Husky Ballpark

GAME 29 #1 Arkansas 7, #1 SUN DEVILS 3

Apr 7, 2009 at Baum Stadium

GAME 30 #1 Arkansas 8, #1 SUN DEVILS 7

Apr 8, 2009 at Baum Stadium



HR ASU - MacPhee (1))





GAME 31 #1 SUN DEVILS 13, Washington State 3

Apr 10, 2009 at Packard Stadium

GAME 32 #1 SUN DEVILS 11, Washington State 1

Apr 11, 2009 at Packard Stadium

GAME 33 Washington State 10, #1 SUN DEVILS 4

Apr 12, 2009 at Packard Stadium

HR ASU - Newman (3)

GAME 34 #1 SUN DEVILS 14, Stanford 6

Apr 17, 2009 at Packard Stadium

Stanford Cardinal... 032 010 000 - 6 10 3

Arizona State...... 253 310 00X - 14 16 3

W-Spence (8-0) L-Inman (1-5) T-3:12 A-3376

GAME 35 #1 SUN DEVILS 7, Stanford 2

HR ASU - Torrez, Ra. (1)

Apr 18, 2009 at Packard Stadium

GAME 36 #1 SUN DEVILS 6, Stanford 3

Apr 19, 2009 at Packard Stadium

Stanford Cardinal... 000 001 110 - 3 7 1

Arizona State..... 000 500 10X - 6 7 2

W-Blair (4-1) S-Lambson(3) LP-Mooneyham (3-2)

T-2:45 A-3028

HR STAN - Kiilsgaard, Gaylord

GAME 37 #1 SUN DEVILS 17, Hawai'i 2

Apr 21, 2009 at Packard Stadium

Hawai'i Rainbows... 000 100 001 - 2 9 2

Arizona State..... 000 030 77X - 17 13 0

W-Swagerty (1-1) L-Capaul (1-2) T-3:00 A-2824

HR ASU - Kipnis (11), Ramirez (13), Torrez, Ri.(3),

GAME 38 #1 SUN DEVILS 3, Cal 1

MacPhee (3)

Apr 24, 2009 at Evans Diamond

Arizona State...... 101 000 010 - 3 8 0

Cal Golden Bears.... 001 000 000 - 1 5 1

W-Leake (10-1) L-Johnson (3-4) T-2:18 A-329

HR ASU - Kipnis (12)

HR CAL - Krist (2)

GAME 39 Cal 10, #1 SUN DEVILS 6

Apr 25, 2009 at Evans Diamond

GAME 40 #1 SUN DEVILS 6, Cal 5

Apr 26, 2009 at Evans Diamond

Arizona State...... 300 000 210 - 6 7 2
Cal Golden Bears.... 001 101 020 - 5 6 2
W-Lambson (6-2) S-Swagerty(4) L-Bugary (3-3)

T:315 A-675 HR CAL - Tonneson







GAME 41 #1 SUN DEVILS 20, Arizona 3

Apr 29, 2009 at Sancet Stadium

Arizona State..... 000 421 00(13) - 20 16 1
Arizona Wildcats... 010 020 000 - 3 11 1

W-Swagerty (2-1) L-Bandilla (2-2) T-3:05 A-1115 HR ASU - Torrez, Ri. (4), Calhoun (5), Ruettiger, (1)

GAME 42 #1 SUN DEVILS 4, #22 Oregon State 2

May 1, 2009 at Goss Stadium

GAME 43 #22 Oregon State 4, #1 SUN DEVILS 3

May 2, 2009 at Goss Stadium

Arizona State..... 002 000 001 - 3 8 0
Oregon State..... 000 020 002 - 4 8 0

W-Sitton (1-2) L-Lambson (6-3) T-3:20 A-2849

GAME 44 #22 Oregon State 10, #1 SUN DEVILS 5

May 3, 2009 at Goss Stadium

GAME 45 #4 SUN DEVILS 8, San Diego 7 (11)

May 5, 2009 at Packard Stadium

GAME 46 #4 SUN DEVILS 7, San Diego 6

May 6, 2009 at Packard Stadium

GAME 47 #4 SUN DEVILS 14, Winthrop 3

May 8, 2009 at Packard Stadium

GAME 48 #4 SUN DEVILS 9, Loyola Marymount 5

May 9, 2009 at Packard Stadium

GAME 49 #4 SUN DEVILS 5, Winthrop 0

May 10, 2009 at Packard Stadium







GAME 50 #2 SUN DEVILS 9, Oregon 0

May 15, 2009 at Packard Stadium

GAME 51 #2 SUN DEVILS 10, Oregon 2

May 16, 2009 at Packard Stadium

W-Swagerty (3-1) L-Anderson (2-8) T-3:00 A-3415 HR ASU - Ramirez (16), Calhoun (9), Torrez, Ri. (5)

GAME 52 #2 SUN DEVILS 8, Oregon 0

May 17, 2009 at Packard Stadium

Oregon Ducks...... 000 000 000 - 0 4 4
Arizona State..... 051 002 00X - 8 9 0

W-Blair (6-1) L-Boer (1-8) T-2:50 A-2578 HR ASU - Ramirez (17)

GAME 53 #2 SUN DEVILS 9, Arizona 3

May 20, 2009 at Sancet Stadium

Arizona State..... 003 132 000 - 9 13 3
Arizona Wildcats... 000 001 011 - 3 11 1

W-Franzblau (3-2) L-Bandilla (3-3) T-2:55 A-2072 HR ASU - Torrez, Riccio (6)

GAME 54 #2 SUN DEVILS 4, UCLA 0

May 22, 2009 at Packard Stadium

HR ASU - Newman (7), McDonald (4)

GAME 55 UCLA 10, #2 SUN DEVILS 4

May 23, 2009 at Packard Stadium

UCLA Bruins...... 001 114 300 - 10 12 1
Arizona State...... 200 100 100 - 4 6 0

W-Bauer (9-3) L-Blair (6-2) T-3:15 A-3623

GAME 56 #2 SUN DEVILS 6, UCLA 5

May 24, 2009 at Packard Stadium

GAME 57 #3 SUN DEVILS 17, Kent State 6

May 29, 2009 at Packard Stadium

W-Swagerty (4-1) L-Stillings (6-4)
T-3:15 A-3543
HR KSU - Rohan (15), Patton (15)
HR ASU - Kipnis (15)

GAME 58 #3 SUN DEVILS 4, Oral Roberts 1

May 30, 2009 at Packard Stadium

Arizona State..... 011 001 001 - 4 8 0
Oral Roberts..... 000 000 001 - 1 5 2

W-Leake (15-1) L-Serrano (9-1) T-2:38 A-4201

GAME 59 #3 SUN DEVILS 8, Oral Roberts 3

May 31, 2009 at Packard Stadium

Oral Roberts...... 300 000 000 - 3 4 1
Arizona State..... 001 004 03X - 8 5 2
W-Blair (7-2) S-Lambson(4) L-Bowen (2-2)
T-2:24 A-3467

HR ASU - McDonald (5)







GAME 60 #2 SUN DEVILS 7, #13 Clemson 4

Jun 06, 2009 at Packard Stadium

W-Leake (16-1) S-Lambson (5) L-Stoneburner (7-4) T- A-4381 A-4381 rner HR ASU - Kipnis (16)

GAME 61 #2 SUN DEVILS 8, #13 Clemson 2

Jun 07, 2009 at Packard Stadium

Arizona State..... 000 050 003 - 8 12 0 Clemson..... 000 100 001 - 2 4 2

W-Spence (9-1) L-Dwyer (5-6) T-2:52 A-4406 HR CU - Schaus (13)

2007, 2008, 2009
THREE-PEAT

THAT

THAT


THEE-PEAT

THE









#13 • Austin Barnes

C/INF • Freshman-HS • R/R • 5-11 • 170 • Riverside, Calif. • Polytech

2009 Regular Season Game-By-Game Statistics:

Date	Opponent	GS	AB	R	н	RBI	2B	3B	HR	вв	IBB	SB	CS	HBP	SAC	SF	GDP	K	PO	A	E	Avg
Feb 20, 2009	Wisconsin-Milwaukee		1	1	0	0	0	0	0	0	0	0	0	0	0	0	0	0	2	0	0	.000
Feb 21, 2009	Wisconsin-Milwaukee-1		0	0	0	0	0	0	0	0	0	0	0	0	0	0	0	0	2	0	0	.000
Feb 21, 2009	Wisconsin-Milwaukee-2		0	0	0	0	0	0	0	0	0	0	0	0	0	0	0	0	4	0	0	.000
Feb 22, 2009	Wisconsin-Milwaukee		2	1	1	0	0	0	0	0	0	0	0	0	0	0	0	0	1	0	1	.333
Feb 27, 2009	Northern Illinois		0	0	0	0	0	0	0	0	0	0	0	0	0	0	0	0	2	0	0	.333
Mar 05, 2009	Holy Cross		1	0	0	0	0	0	0	0	0	0	0	0	0	0	1	0	4	0	0	.250
Mar 06, 2009	Holy Cross		1	0	1	1	0	0	0	0	0	0	0	0	0	0	0	0	3	0	0	.400
Mar 07, 2009	Holy Cross		1	0	0	0	0	0	0	0	0	0	0	0	0	0	1	0	1	0	1	.333
Mar 11, 2009 vs	Kansas State		0	0	0	0	0	0	0	0	0	0	0	0	0	0	0	0	1	0	0	.333
Mar 22, 2009	Arizona Wildcats		1	0	0	0	0	0	0	0	0	0	0	0	0	0	0	1	2	0	0	.286
Apr 04, 2009 at	Washington		0	0	0	0	0	0	0	0	0	0	0	0	0	0	0	0	0	1	0	.286
Apr 11, 2009	Washington State		1	0	0	0	0	0	0	0	0	0	0	0	0	0	0	0	2	0	0	.250
Apr 12, 2009	Washington State		0	0	0	0	0	0	0	0	0	0	0	0	0	0	0	0	0	0	1	.250
Apr 21, 2009	Hawai'i Rainbows		2	0	1	0	0	1	0	0	0	0	0	0	0	0	0	0	2	0	0	.300
Apr 29, 2009 at	: Arizona Wildcats		1	1	1	1	0	0	0	0	0	0	0	0	0	0	0	0	1	0	0	.364
May 08, 2009	Winthrop Eagles		1	0	1	0	0	0	0	0	0	0	0	0	0	0	0	0	0	0	0	.417
May 16, 2009	Oregon Ducks	*	2	0	1	0	0	0	0	0	0	0	0	0	0	0	0	0	0	0	0	.429
May 23, 2009	UCLA Bruins		1	0	1	0	0	0	0	0	0	0	0	0	0	0	0	0	2	0	0	.467
May 24, 2009	UCLA Bruins		1	1	0	0	0	0	0	1	0	1	0	0	0	0	0	1	0	0	0	.438
Totals		1	16	4	7	2	0	1	0	1	0	1	0	0	0	0	2	2	29	1	3	.438



#36 • Jeeter Ishida

RHP • Freshman-HS • R/R • 6-2 • 200 • Honolulu, Hawai'i • Punahou

2009 Regular Season Game-By-Game Statistics:

Date 0	pponent	ĞS	IP	H	R	ER	BB	so	2B	3B	HR	WP	BK	HBP	IBB	Score	W-L	sv	ERA
Feb 21, 2009 W	isconsin-Milwaukee-2		2.0	3	0	0	1	4	0	0	0	1	0	0	0	14-1	0-0	0	0.00
Mar 06, 2009 H	oly Cross		2.0	2	0	0	1	2	0	0	0	0	0	0	0	12-1	0-0	0	0.00
Mar 13, 2009 vs K	ansas Jayhawks		0.2	1	2	2	2	1	1	0	0	0	0	0	0	9-4	0-0	0	3.86
Apr 07, 2009 at A	rkansas		0.1	1	1	1	0	0	0	0	0	0	0	0	0	3-7	0-0	0	5.40
Apr 21, 2009 H	awai'i Rainbows		0.1	1	0	0	1	0	0	0	0	0	0	0	0	17-2	0-0	0	5.06
Apr 25, 2009 at C	al Golden Bears		0.1	0	0	0	0	0	0	0	0	0	0	0	0	6-10	0-0	0	4.76
May 08, 2009 W	inthrop Eagles		2.0	2	2	0	2	0	0	0	1	0	0	0	0	14-3	0-0	0	3.52
Totals		0	7.2	10	5	3	7	7	1	0	1	1	0	0	0	75-28	0-0	0	3.52










#43 • Seth Blair

RHP • Sophomore-1V • R/R • 6-2 • 190 • Rock Falls, Ill. • Rock Falls

Honorable Mention All-Pac-10 • First Team Academic All-Pac-10

2009 Game-By-Game Statistics:

Date	Opponent	GS	IP	н	R	ER	вв	so	2B	3B	HR	WP	PK	HBP	TRR	Score	W-L	sv	ERA
		_					200			_	1111	W.E		IIDE					
Feb 21, 2009	Wisconsin-Milwaukee-2	*	6.0	2	1	0	3	8	0	0	0	1	0	1	0	14-1	1-0	0	0.00
Feb 28, 2009	Oregon State	*	6.0	3	3	1	3	6	2	0	0	0	1	1	0	6-3	1-0	0	0.75
Mar 13, 2009 vs	Kansas Jayhawks	*	5.0	4	0	0	2	4	0	0	0	0	0	1	0	9-4	2-0	0	0.53
Mar 22, 2009	Arizona Wildcats	*	2.0	6	4	4	3	3	2	0	0	0	0	0	0	23-9	2-0	0	2.37
Mar 29, 2009 at	USC Trojans	*	2.0	6	4	4	0	2	3	0	1	0	0	0	0	2-8	2-1	0	3.86
Apr 01, 2009	Cal State Fullerton	*	7.0	4	1	0	0	3	0	0	0	0	1	1	0	3-1	3-1	0	2.89
Apr 07, 2009 at	Arkansas	*	6.1	3	3	3	5	7	1	0	0	1	0	1	1	3-7	3-1	0	3.15
Apr 12, 2009	Washington State	*	4.2	6	4	0	0	6	1	0	1	0	0	2	0	4-10	3-1	0	2.77
Apr 19, 2009	Stanford Cardinal	*	6.2	6	2	1	1	6	0	0	1	0	0	0	0	6-3	4-1	0	2.56
Apr 26, 2009 at	Cal Golden Bears	*	5.1	3	3	2	3	9	1	0	1	1	0	1	0	6-5	4-1	0	2.65
May 02, 2009 at	Oregon State	*	4.1	6	2	2	3	4	1	0	0	0	0	2	0	3-4	4-1	0	2.77
May 06, 2009	San Diego Toreros		1.0	2	0	0	0	1	0	0	0	0	0	0	0	7-6	4-1	1	2.72
May 09, 2009	Winthrop Eagles		4.0	6	3	3	1	5	0	0	1	0	0	0	0	10-9	5-1	1	2.98
May 17, 2009	Oregon Ducks	*	7.2	2	0	0	0	6	0	0	0	0	0	2	0	8-0	6-1	1	2.65
May 23, 2009	UCLA Bruins		3.0	5	7	7	3	1	3	0	0	1	0	1	0	4-10	6-2	1	3.42
May 31, 2009	Oral Roberts	*	6.0	4	3	0	2	7	1	0	0	0	0	1	0	8-3	7-2	1	3.16
Totals		13	77.0	68	40	27	29	78	15	0	5	4	2	14	1	116-83	7-2	1	3.16



#51 • Jake Borup

RHP • Freshman-RS* • R/R • 6-5 • 210 • Mesa, Ariz. • Mountain View

2009 Regular Season Game-By-Game Statistics:

Date	Opponent	GS	IP	H	R	ER	BB	SO	2B	3B	HR	WP	BK	HBP	IBB	Score	W-L	sv	ERA
Feb 21, 2009	Wisconsin-Milwaukee-1		2.0	1	2	0	0	2	1	0	0	0	0	0	0	13-5	0-0	0	0.00
Mar 06, 2009	Holy Cross		1.0	0	0	0	0	1	0	0	0	0	0	0	0	12-1	0-0	0	0.00
Mar 13, 2009 vs	s Kansas Jayhawks		1.0	0	0	0	0	0	0	0	0	0	0	0	0	9-4	0-0	0	0.00
Apr 21, 2009	Hawai'i Rainbows		0.1	0	0	0	1	1	0	0	0	0	0	0	0	17-2	0-0	0	0.00
Apr 25, 2009 at	Cal Golden Bears		0.2	2	1	1	0	0	0	0	1	0	0	1	0	6-10	0-0	0	1.80
May 03, 2009 at	Oregon State		0.0	0	1	1	1	0	0	0	0	2	0	0	0	5-10	0-0	0	3.60
May 05, 2009	San Diego Toreros		1.0	1	0	0	1	0	0	0	0	0	0	0	0	8-7	0-0	0	3.00
May 23, 2009	UCLA Bruins		2.0	0	0	0	0	2	0	0	0	0	0	0	0	4-10	0-0	0	2.25
Totals		0	8.0	4	4	2	3	6	1	0	1	2	0	1	0	74-49	0-0	0	2.25



#58 • Kyle Brule

RHP • Sophmore-1V • R/R • 5-10 • 200 • Chandler, Ariz. • Marcos de Niza

2009 Regular Season Game-By-Game Statistics:

Date	Opponent	GS	IP	H	R	ER	BB	SO	2B	3в	HR	WP	BK	HBP	IBB	Score	W-L	sv	ERA
Feb 20, 2009	Wisconsin-Milwaukee		3.0	1	3	0	0	2	0	0	1	0	0	1	0	15-3	0-0	1	0.00
Mar 05, 2009	Holy Cross		2.0	2	0	0	1	4	0	0	0	0	0	0	0	15-0	0-0	1	0.00
Mar 10, 2009 vs	Kansas State		1.0	0	0	0	0	1	0	0	0	0	0	0	0	2-6	0-0	1	0.00
Mar 13, 2009 vs	Kansas Jayhawks		0.1	1	0	0	0	0	0	0	0	0	0	0	0	9-4	0-0	1	0.00
Apr 07, 2009 at	Arkansas		0.2	1	0	0	0	0	1	0	0	0	0	0	0	3-7	0-0	1	0.00
Apr 21, 2009	Hawai'i Rainbows		0.1	1	1	1	0	0	1	0	0	0	0	0	0	17-2	0-0	1	1.23
Apr 25, 2009 at	Cal Golden Bears		0.1	0	0	0	0	0	0	0	0	0	0	0	0	6-10	0-0	1	1.17
May 03, 2009 at	Oregon State		0.2	1	0	0	0	0	0	0	0	0	0	0	0	5-10	0-0	1	1.08
May 05, 2009	San Diego Toreros		0.2	1	1	1	0	0	0	0	1	0	0	0	0	8-7	0-0	1	2.00
May 06, 2009	San Diego Toreros		0.2	3	3	1	0	0	0	0	0	0	0	0	0	7-6	0-0	1	2.79
Totals		0	9.2	11	8	3	1	7	2	0	2	0	0	1	0	87-55	0-0	1	2.79









#49 • Kole Calhoun

OF/LHP • Junior-TR • L/L • 5-10 • 200 • Buckeye, Ariz. • Buckeye/Yavapai CC

Honorable Mention All Pac-10

2009 Game-By-Game Batting Statistics:

Date	Opponent	GS	AB	R		RBI	2B	3В	HR	вв		SB		HBP		SF		K	PO	A	E	Avg
Feb 20, 2009	Wisconsin-Milwaukee	*	3	1	1	2	0	1	0	1	0	0	1	0	0	0	0	1	2	0	0	.333
Feb 21, 2009	Wisconsin-Milwaukee-1	*	4	1	1	2	0	0	1	1	0	1	0	0	0	0	0	0	1	0	0	.286
Feb 21, 2009	Wisconsin-Milwaukee-2	*	3	0	0	1	0	0	0	1	0	0	0	0	0	0	0	0	0	0	0	.200
Feb 22, 2009	Wisconsin-Milwaukee	*	1	2	0	1	0	0	0	2	0	0	0	0	0	1	0	0	3	0	0	.182
Feb 24, 2009	Missouri Tigers	*	3	0	0	0	0	0	0	0	0	1	0	1	0	0	0	0	0	0	0	.143
Feb 26, 2009	Missouri Tigers	*	3	0	0	0	0	0	0	0	0	0	0	0	0	0	0	1	2	0	1	.118
Feb 27, 2009	Northern Illinois	*	3	0	0	0	0	0	0	1	0	0	0	0	0	0	0	0	1	0	0	.100
Feb 28, 2009	Oregon State	*	4	1	1	0	0	0	0	0	0	0	0	0	0	0	1	0	3	0	0	.125
Mar 01, 2009	Missouri Tigers	*	3	0	2	1	1	0	0	1	0	0	0	0	0	0	0	0	3	0	0	.185
Mar 05, 2009	Holy Cross	*	4	0	1	0	0	0	0	0	0	0	0	0	0	0	0	0	1	0	0	.194
Mar 06, 2009	Holy Cross	*	3	2	1	1	1	0	0	1	0	1	0	0	0	0	0	0	1	0	0	.206
Mar 10, 2009 v		*	4	1	2	0	0	0	0	0	0	0	1	0	0	0	0	0	1	0	0	.237
Mar 11, 2009 v		*	5	2	2	1	0	0	1	1	0	0	0	0	0	0	0	1	4	0	1	.256
-	Kansas Jayhawks	*	5	1	1	0	0	0	0	0	0	0	0	0	0	0	0	1	1	0	0	.250
-	Kansas Jayhawks	*	5	1	2	0	0	0	0	0	0	1	0	0	0	0	0	2	1	0	0	.264
	s Kansas Jayhawks	*	4	3	3	3	2	0	1	0	0	0	0	1	0	0	0	0	1	0	0	.298
Mar 20, 2009	Arizona Wildcats	*	3	0	0	0	0	0	0	2	0	0	0	0	0	0	0	2	0	0	0	.283
Mar 21, 2009	Arizona Wildcats	•	4	1	1	2	0	0	0	0	0	0	0	0	0	1	0	1	3	0	0	.281
Mar 22, 2009	Arizona Wildcats	_	3	2	1	0	0	0	0	1	0	0	0	0	0	0	0	0	2	0	0	.284
Mar 27, 2009 at		*	3	0 1	0	0	0	0	0	1	1	0 1	0	0	0 1	0	0	0 1	1 1	0	0	.271
Mar 28, 2009 at		•	0	0	0	0	0	0	0	0	0	0	0	0	0	0	0	0	1	0	0	
Mar 29, 2009 at Mar 31, 2009	-		3	0	1	0	0	0	0	0	0	0	0	0	0	0	0	1	2	0	0	.260
-	Cal State Fullerton	-	1	0	0	0	0	0	0	0	0	0	0	0	0	0	0	1	1	0	0	.260
Apr 01, 2009 Apr 03, 2009 at	Cal State Fullerton		4	0	1	0	1	0	0	0	0	0	0	0	1	0	0	1	1	0	0	.259
Apr 04, 2009 a	-	-	3	0	0	0	0	0	0	0	0	0	0	0	0	0	0	2	2	0	0	.259
Apr 05, 2009 at	_		0	0	0	0	0	0	0	0	0	0	0	0	0	0	0	0	0	0	0	.250
Apr 07, 2009 at	_	*	3	0	1	1	0	0	0	0	0	0	0	0	0	0	0	0	3	0	1	.253
Apr 08, 2009 at		*	3	0	0	0	0	0	0	2	0	0	0	0	0	0	0	0	2	0	0	.244
Apr 10, 2009	Washington State	*	5	2	2	4	1	0	1	0	0	0	0	0	0	0	0	2	0	0	0	.253
Apr 11, 2009	Washington State	*	5	1	1	0	0	0	0	0	0	0	0	0	0	0	0	2	0	0	0	.250
Apr 12, 2009	Washington State		2	1	1	0	0	0	0	0	0	0	0	0	0	0	0	0	0	0	0	.255
Apr 17, 2009	Stanford Cardinal	*	4	2	2	1	1	0	0	0	0	1	0	1	0	0	0	0	2	0	0	.264
Apr 18, 2009	Stanford Cardinal	*	2	0	0	0	0	0	0	0	0	0	0	0	0	0	0	1	0	0	1	.259
Apr 19, 2009	Stanford Cardinal		1	0	0	0	0	0	0	0	0	0	0	0	0	0	0	0	0	0	0	.257
Apr 21, 2009	Hawai'i Rainbows	*	2	2	0	0	0	0	0	2	0	1	0	0	0	0	0	Ö	2	0	0	.252
-	t Cal Golden Bears	*	4	0	0	0	0	0	0	0	0	0	0	0	0	0	0	2	2	0	0	.243
_	t Cal Golden Bears	*	5	1	1	1	0	0	0	0	0	0	0	0	0	0	0	1	1	0	0	.242
_	Cal Golden Bears		0	0	0	0	0	0	0	1	0	0	0	0	0	0	0	0	0	0	0	.242
	t Arizona Wildcats	*	6	1	2	4	1	0	1	0	0	0	0	0	0	0	0	0	3	0	0	.246
May 01, 2009 a		*	4	0	1	0	0	0	0	0	0	0	0	0	0	0	0	1	1	0	0	.246
May 02, 2009 a		*	1	0	0	0	0	0	0	2	0	0	0	0	0	0	0	0	1	0	0	.244
May 03, 2009 a		*	3	1	2	1	1	0	0	1	0	0	0	1	0	0	0	0	0	0	0	.254
May 05, 2009	San Diego Toreros	*	5	2	1	1	0	0	1	0	0	1	0	1	0	0	0	0	1	1	0	.252
May 06, 2009	San Diego Toreros	*	1	1	0	0	0	0	0	3	1	0	0	0	0	0	0	1	0	0	0	.250
May 08, 2009	Winthrop Eagles	*	4	1	1	1	1	0	0	1	0	1	0	0	1	0	0	2	1	0	0	.250
May 09, 2009	Winthrop Eagles	*	4	1	2	1	1	0	1	0	0	0	0	0	0	0	0	0	1	0	0	.257
May 10, 2009	Winthrop Eagles	*	1	2	1	1	0	0	1	3	1	0	0	0	0	0	0	0	2	0	0	.262
May 15, 2009	Oregon Ducks	*	3	1	2	1	0	0	0	1	0	0	1	0	0	0	1	0	0	0	0	.270
May 16, 2009	Oregon Ducks	*	4	2	2	2	1	0	1	1	0	0	0	0	0	0	0	0	1	0	0	.276
May 17, 2009	Oregon Ducks	*	4	0	1	0	0	0	0	1	0	1	0	0	0	0	1	0	2	0	0	.275
May 20, 2009 a	t Arizona Wildcats	*	4	2	3	1	0	1	0	1	0	0	0	0	0	0	0	0	3	0	0	.287
May 22, 2009	UCLA Bruins	*	4	0	1	0	0	0	0	0	0	0	1	0	0	0	0	1	0	0	0	.286
May 23, 2009	UCLA Bruins	*	3	0	0	0	0	0	0	0	0	0	0	0	0	0	0	1	1	0	0	.281
May 24, 2009	UCLA Bruins	*	3	1	1	1	1	0	0	2	0	0	0	0	0	0	0	0	1	0	0	.282
May 29, 2009	Kent State	*	4	2	4	3	1	0	0	2	0	0	1	0	0	0	0	0	2	0	1	.298
May 30, 2009	Oral Roberts	*	4	1	1	0	0	0	0	1	0	0	0	0	0	0	1	1	0	0	0	.297
May 31, 2009	Oral Roberts	*	3	1	1	1	0	0	0	1	0	0	0	0	0	0	0	0	4	0	0	.297
Jun 06, 2009	Clemson	*	5	0	1	1	0	0	0	0	0	0	0	0	0	0	0	1	0	0	0	.295
Jun 07, 2009	Clemson	*	5	2	1	2	1	0	0	0	0	0	0	0	0	0	0	1	1	0	0	.292
Totals		52	195	49	57	42	15	2	9	39	3	10	5	5	3	2	4	32	76	1	5	.292










#49 • Kole Calhoun

OF/LHP • Junior-TR • L/L • 5-10 • 200 • Buckeye, Ariz. • Buckeye/Yavapai CC

2009 Regular Season Game-By-Game Pitching Statistics:


C	•					_												
Date Opponent	GS	IP	H	R	ER	BB	so	2B	3B	HR	WP	BK	HBP	IBB	Score	W-L	sv	ERA
Feb 22, 2009 Wisconsin-M	ilwaukee	1.0	0	0	0	0	0	0	0	0	0	0	0	0	11-0	0-0	0	0.00
Mar 01, 2009 Missouri Tig	gers	0.2	0	0	0	0	2	0	0	0	0	0	0	0	2-5	0-0	0	0.00
Mar 07, 2009 Holy Cross		1.0	0	0	0	0	1	0	0	0	0	0	0	0	11-3	0-0	0	0.00
Mar 11, 2009 vs Kansas State	e	0.2	0	0	0	1	0	0	0	0	0	0	0	0	12-1	0-0	0	0.00
Mar 22, 2009 Arizona Wild	dcats	1.0	2	3	3	1	1	1	1	0	0	0	0	0	23-9	0-0	0	6.23
Mar 29, 2009 at USC Trojans		1.0	2	1	1	0	1	1	0	1	0	0	0	0	2-8	0-0	0	6.75
Mar 31, 2009 Cal State Fi	ullerton	0.2	2	1	1	0	0	1	0	1	0	0	0	0	5-7	0-0	0	7.50
Apr 07, 2009 at Arkansas		0.0	1	3	1	0	0	0	0	0	0	0	1	0	3-7	0-1	0	9.00
Apr 25, 2009 at Cal Golden	Bears	0.1	2	1	1	0	1	0	1	0	0	0	0	0	6-10	0-1	0	9.95
May 03, 2009 at Oregon State	9	0.1	0	0	0	0	0	0	0	0	0	0	0	0	5-10	0-1	0	9.45
May 05, 2009 San Diego To	oreros	0.1	2	2	2	0	0	0	0	0	0	0	0	0	8-7	0-1	0	11.57
Totals	0	7.0	11	11	9	2	6	3	2	2	0	0	1	0	88-67	0-1	0	11.57











#56 • Jason Franzblau

 $RHP \bullet Senior\text{-}1V \bullet R/R \bullet 5\text{-}10 \bullet 200 \bullet Louisville, Ky. \bullet Trinity/Winthrop$

Date	Opponent	GS	IP	н	R	ER	вв	so	2B	3B	HR	WP	BK	HBP	IBB	Score	W-L	sv	ERA
Feb 22, 2009	Wisconsin-Milwaukee	*	3.0	2	0	0	0	3	1	0	0	0	0	0	0	11-0	0-0	0	0.00
Feb 27, 2009	Northern Illinois		4.0	2	1	0	1	4	0	0	0	2	0	0	0	6-1	1-0	0	0.00
Mar 07, 2009	Holy Cross	*	3.1	3	2	2	1	6	0	0	1	0	0	0	0	11-3	1-0	0	1.74
Mar 14, 2009 vs	Kansas Jayhawks	*	2.0	6	2	2	3	0	2	0	0	0	0	0	0	2-3	1-0	0	2.92
Mar 21, 2009	Arizona Wildcats		0.1	0	0	0	0	0	0	0	0	0	0	0	0	7-3	1-0	0	2.84
Mar 29, 2009 at	USC Trojans		0.2	0	0	0	0	1	0	0	0	0	0	0	0	2-8	1-0	0	2.70
Mar 31, 2009	Cal State Fullerton		4.1	3	1	1	3	2	1	0	0	1	0	0	0	5-7	1-1	0	2.55
Apr 07, 2009 at	Arkansas		0.2	2	0	0	0	2	0	0	0	0	0	0	0	3-7	1-1	0	2.45
Apr 08, 2009 at	Arkansas		0.2	4	4	3	2	0	0	0	0	0	0	0	0	7-8	1-2	0	3.79
Apr 11, 2009	Washington State		1.0	2	1	1	0	2	1	0	0	0	0	0	0	11-1	1-2	0	4.05
Apr 21, 2009	Hawai'i Rainbows		1.0	2	0	0	0	1	0	0	0	0	0	0	0	17-2	1-2	0	3.86
Apr 25, 2009 at	Cal Golden Bears		1.1	1	1	1	0	2	0	0	0	0	0	0	0	6-10	1-2	0	4.03
Apr 29, 2009 at	Arizona Wildcats		1.0	0	0	0	0	1	0	0	0	0	0	0	0	20-3	1-2	0	3.86
May 03, 2009 at	Oregon State		0.0	1	1	1	0	0	0	1	0	0	0	0	0	5-10	1-2	0	4.24
May 05, 2009	San Diego Toreros	*	6.0	8	4	2	1	7	0	0	0	1	0	0	0	8-7	1-2	0	3.99
May 10, 2009	Winthrop Eagles	*	9.0	7	0	0	1	5	1	0	0	0	0	0	0	5-0	2-2	0	3.05
May 17, 2009	Oregon Ducks		1.1	2	0	0	2	1	0	0	0	0	0	0	0	8-0	2-2	0	2.95
May 20, 2009 at	Arizona Wildcats	*	7.0	6	1	0	0	4	0	0	0	0	0	0	0	9-3	3-2	0	2.51
May 29, 2009	Kent State		2.0	0	0	0	1	1	0	0	0	0	0	0	0	17-6	3-2	0	2.40
Totals		6	48.2	51	18	13	15	42	6	1	1	4	0	0	0	160-82	3-2	0	2.40











#28 • Jason Kipnis

OF • Junior-1V* • L/R • 6-0 • 180 • Northbrook, Ill. • Glenbrook North/Kentucky

Pac-10 Player of the Year • First Team All Pac-10 • First Team All-American • Honorable Mention Academic All Pac-10

Date	2000	Opponent	GS *	AB	R		RBI	2B	3B	HR	BB		SB		HBP			GDP	K	PO	A .	E	Avg
Feb 20,		Wisconsin-Milwaukee	*	4	4	4	2	0	1	0	1	0	1	0	0	0	0	0	0	1	0	0	1.000
Feb 21,		Wisconsin-Milwaukee-1	*	3	3	3	4 2	0	0	2	2	0	1	0	0	0	0	0	0	1	0	0	1.000
Feb 21,		Wisconsin-Milwaukee-2	_	6 4	3 1	3 2	0	2	0	1	0 1	0	0	0	0	0	0	0	1	2	0	0	.769
Feb 22, Feb 24,		Wisconsin-Milwaukee Missouri Tigers	*	2	1	1	1	0	0	1	1	0	0	1	1	0	0	0	0	2	0	0	.684
Feb 24,		Missouri Tigers	*	3	0	0	0	0	0	0	0	0	1	0	1	0	0	0	1	1	0	0	.591
Feb 27,		Northern Illinois	*	4	0	0	0	0	0	0	0	0	0	1	0	0	0	1	0	0	0	0	.500
Feb 28,		Oregon State	*	4	1	1	0	0	0	0	0	0	0	0	0	0	0	0	1	2	0	0	.467
Mar 01,		Missouri Tigers	*	3	1	2	0	0	0	0	1	0	1	0	0	0	0	0	0	0	0	0	.485
Mar 05,		Holy Cross	*	3	2	1	3	0	0	0	1	0	1	0	0	0	1	0	0	1	0	0	.472
Mar 06,		Holy Cross	*	4	3	3	2	0	0	1	2	0	1	0	0	0	0	0	0	2	0	0	.500
Mar 07,		Holy Cross	*	3	2	2	2	1	0	0	2	0	0	0	0	0	0	0	0	0	0	0	.512
Mar 10,	2009 vs	Kansas State	*	4	0	1	1	0	0	0	1	0	0	0	0	0	0	0	1	3	0	0	.489
		Kansas State	*	5	2	2	1	0	0	0	1	0	1	0	0	0	0	0	0	0	0	0	.481
Mar 13,	2009 vs	Kansas Jayhawks	*	3	0	1	4	1	0	0	0	0	0	0	0	0	1	0	0	2	0	0	.473
Mar 14,	2009 vs	Kansas Jayhawks	*	4	0	0	1	0	0	0	0	0	0	0	0	0	0	0	1	2	1	0	.441
Mar 15,	2009 vs	Kansas Jayhawks	*	5	2	2	1	1	0	0	0	0	0	0	0	0	0	0	1	1	0	0	.438
Mar 20,	2009	Arizona Wildcats	*	1	0	0	0	0	0	0	2	0	1	0	1	0	0	0	0	1	0	0	.431
Mar 21,	2009	Arizona Wildcats	*	3	1	1	0	0	0	0	0	0	1	0	0	1	0	0	1	2	0	0	.426
Mar 22,		Arizona Wildcats	*	3	4	2	6	0	0	1	3	0	0	0	1	0	0	0	0	3	0	0	.437
		USC Trojans	*	1	0	0	1	0	0	0	2	0	0	0	0	0	1	0	0	1	0	0	.431
		USC Trojans	*	4	1	3	4	2	0	1	0	0	1	0	0	0	1	0	1	2	0	0	.447
		USC Trojans	*	5	2	4	1	1	0	1	0	0	1	0	0	0	0	0	0	0	0	0	.469
Mar 31,		Cal State Fullerton	*	5	1	2	3	0	0	1	0	0	0	0	0	0	0	1	1	2	0	0	.465
Apr 01,		Cal State Fullerton	*	4	0	0	0	0	0	0	0	0	0	0	0	0	0	1	1	3	0	0	.444
		Washington	*	2 6	0 1	0	0 2	0 2	0	0	3	1	0 1	0	0	0	0	0	0	1 0	0	0	.435
_		Washington Washington	*	4	0	1	0	1	0	0	1	0	0	0	0	0	0	0	0	3	0	0	.439
_		Arkansas	*	3	0	1	0	0	0	0	1	0	0	1	0	0	0	0	0	1	0	0	.429
		Arkansas	*	4	1	2	3	0	0	1	0	0	0	0	0	1	0	0	1	1	0	0	.431
Apr 10,		Washington State	*	5	2	1	2	0	0	0	0	0	1	0	0	0	0	0	1	0	1	0	.421
Apr 11,		Washington State	*	4	1	2	0	1	0	0	1	0	0	0	0	0	0	0	1	0	0	0	.424
Apr 12,		Washington State	*	4	0	0	0	0	0	0	1	0	1	0	0	0	0	0	0	6	0	0	.410
Apr 17,	2009	Stanford Cardinal	*	5	2	3	4	1	0	0	0	0	0	0	0	0	0	0	1	3	0	0	.417
Apr 18,	2009	Stanford Cardinal	*	3	1	1	0	0	0	0	1	0	0	1	1	0	0	0	1	1	0	0	.415
Apr 19,	2009	Stanford Cardinal	*	4	1	1	0	0	0	0	1	0	1	0	0	0	0	0	0	5	0	0	.410
Apr 21,	2009	Hawai'i Rainbows	*	5	1	1	3	0	0	1	0	0	0	0	0	0	1	0	1	2	0	0	.403
Apr 24,	2009 at	Cal Golden Bears	*	3	1	1	1	0	0	1	1	1	0	0	0	0	0	0	0	0	0	0	.401
		Cal Golden Bears	*	4	1	3	1	0	0	0	0	0	1	0	0	0	1	0	1	4	0	0	.411
_		Cal Golden Bears	*	2	1	0	0	0	0	0	2	0	1	0	1	0	0	0	2	3	0	0	.405
		Arizona Wildcats	*	4	3	1	2	1	0	0	1	0	0	0	1	0	0	0	1	3	0	0	.401
		Oregon State	*	3	1	0	0	0	0	0	2	0	0	0	0	0	0	0	0	1	0	0	.394
_		Oregon State	*	1	1	0	0	0	0	0	4	1	0	0	0	0	0	0	1	3	0	0	.391
May 05,		San Diego Toreros	*	6 3	0	1	1	0	0	0	0 1	0	0 1	0	0	0 1	0	0	1	2 4	0	0	.383
May 06, May 08,		San Diego Toreros	*	5	4	4	3	0	1	1	1	0	1	0	0	0	0	0	0	4	0	0	.388
May 00,		Winthrop Eagles Winthrop Eagles	*	4	3	3	2	1	1	1	1	1	1	0	0	0	0	0	0	1	0	0	.397
May 10,		Winthrop Eagles	*	5	1	1	0	0	0	0	0	0	1	0	0	0	0	0	0	0	0	0	.391
May 15,		Oregon Ducks	*	4	1	1	1	0	1	0	1	0	0	0	0	0	0	0	1	1	0	0	.388
May 16,		Oregon Ducks	*	5	1	1	0	Ö	0	0	0	0	0	0	0	0	0	0	0	3	0	0	.383
May 17,		Oregon Ducks	*	4	2	2	1	0	0	0	1	0	0	0	0	0	0	0	1	2	0	0	.385
May 20,		Arizona Wildcats	*	3	1	1	0	0	0	0	0	0	0	0	0	0	0	0	0	1	0	0	.385
May 23,		UCLA Bruins		1	0	0	0	0	0	0	0	0	0	0	0	0	0	0	0	1	0	0	.383
May 24,	2009	UCLA Bruins	*	4	1	1	0	1	0	0	1	1	0	0	0	0	0	0	1	1	0	0	.380
May 29,	2009	Kent State	*	6	2	3	2	0	0	1	0	0	2	0	0	0	0	0	1	2	0	0	.383
May 30,		Oral Roberts	*	4	0	3	1	2	0	0	1	0	1	0	0	0	0	0	1	2	0	0	.390
May 31,		Oral Roberts	*	2	0	0	0	0	0	0	1	0	0	0	0	1	0	0	2	4	0	0	.387
	2009	Clemson	*	4	1	1	1	0	0	1	1	0	1	0	0	0	0	0	0	3	0	0	.384
Jun 06,				_	-	-	-	_	-	-	_			-	-	_	-	-		_		-	
Jun 06, Jun 07, Totals		Clemson	*	5 221	71	<u>2</u> 85	71	20	<u>0</u>	0 16	0 48	<u>0</u> 5	1 26	0 4	7	0 4	<u>0</u>	3	30	107	2	0	.385









#40 • Mitchell Lambson

LHP • Freshman-HS • L/L • 6-1 • 190 • Tualatin, Ore. • Tualatin

First Team All Pac-10 • Freshmen All-American


					_											_			
Date	Opponent	GS	IP	<u>H</u>	R	ER	BB	SO	2B	3B	HR	WP		HBP		Score	W-L	sv	ERA
Feb 22, 2009	Wisconsin-Milwaukee		3.0	2	0	0	0	4	0	0	0	0	0	0	0	11-0	1-0	0	0.00
Feb 24, 2009	Missouri Tigers		1.1	1	1	1	0	2	0	1	0	0	0	0	0	3-1	1-0	0	2.08
Feb 26, 2009	Missouri Tigers		0.1	2	1	0	0	0	0	0	0	0	0	0	0	2-1	1-0	0	1.93
Feb 27, 2009	Northern Illinois		0.2	0	0	0	0	2	0	0	0	1	0	0	0	6-1	1-0	0	1.69
Feb 28, 2009	Oregon State		3.0	1	0	0	0	3	0	0	0	0	0	0	0	6-3	2-0	0	1.08
Mar 07, 2009	Holy Cross		3.2	2	1	1	1	4	0	0	0	0	2	1	0	11-3	3-0	0	1.50
Mar 10, 2009 vs	Kansas State		1.0	4	4	4	1	1	1	0	1	0	0	0	0	2-6	3-0	0	4.15
Mar 13, 2009 vs	Kansas Jayhawks		2.0	3	2	2	0	1	0	0	1	0	0	0	0	9-4	3-0	0	4.80
Mar 14, 2009 vs	Kansas Jayhawks		5.2	2	1	1	4	12	1	0	0	0	0	0	0	2-3	3-1	0	3.92
Mar 21, 2009	Arizona Wildcats		1.1	0	0	0	0	1	0	0	0	0	0	0	0	7-3	3-1	1	3.68
Mar 22, 2009	Arizona Wildcats		5.0	1	0	0	0	3	0	0	0	1	0	0	0	23-9	4-1	1	3.00
Mar 29, 2009 at	USC Trojans		3.1	4	3	2	3	4	0	0	0	0	0	2	0	2-8	4-1	1	3.26
Mar 31, 2009	Cal State Fullerton		1.1	1	1	1	2	2	0	0	0	0	0	0	0	5-7	4-1	1	3.41
Apr 03, 2009 at	Washington		1.1	0	0	0	0	2	0	0	0	0	0	0	0	3-1	4-1	2	3.27
Apr 05, 2009 at	Washington	*	9.0	5	2	2	3	9	0	0	1	0	0	0	0	6-2	5-1	2	3.00
Apr 12, 2009	Washington State		3.2	2	2	1	1	1	0	0	1	1	0	0	0	4-10	5-2	2	2.96
Apr 17, 2009	Stanford Cardinal		2.0	2	0	0	0	3	1	0	0	0	0	0	0	14-6	5-2	2	2.83
Apr 18, 2009	Stanford Cardinal		1.0	0	0	0	1	1	0	0	0	0	0	1	0	7-2	5-2	2	2.77
Apr 19, 2009	Stanford Cardinal		2.1	1	1	1	0	3	0	0	1	0	0	0	0	6-3	5-2	3	2.82
Apr 25, 2009 at	Cal Golden Bears		1.2	2	1	1	0	0	1	0	0	0	0	1	0	6-10	5-2	3	2.91
Apr 26, 2009 at	Cal Golden Bears		2.0	3	2	2	1	3	0	1	0	0	0	0	0	6-5	6-2	3	3.13
May 02, 2009 at	Oregon State		4.1	2	2	2	5	3	0	0	0	0	0	0	0	3-4	6-3	3	3.20
May 05, 2009	San Diego Toreros		1.0	0	0	0	0	1	0	0	0	0	0	0	0	8-7	6-3	3	3.15
May 06, 2009	San Diego Toreros		2.1	2	0	0	1	4	2	0	0	0	0	0	0	7-6	7-3	3	3.03
May 16, 2009	Oregon Ducks		2.1	1	0	0	0	5	1	0	0	0	0	1	0	10-2	7-3	3	2.92
May 20, 2009 at	Arizona Wildcats		1.0	0	0	0	0	1	0	0	0	0	0	0	0	9-3	7-3	3	2.88
May 24, 2009	UCLA Bruins		5.0	6	2	2	0	5	1	0	1	0	1	0	0	6-5	8-3	3	2.93
May 31, 2009	Oral Roberts		3.0	0	0	0	0	4	0	0	0	0	0	0	0	8-3	8-3	4	2.81
Jun 06, 2009	Clemson		1.0	1	0	0	0	2	0	0	0	0	0	0	0	7-4	8-3	5	2.77
Totals		1	74.2	50	26	23	23	86	8	2	6	3	3	6	0	199-122	8-3	5	2.77
		_		- •				- 0	•	_	•	•	_	•	•			-	_,,,











#8 • Mike Leake

RHP/UTL • Junior-2V • R/R • 6-0 • 180 • Fallbrook, Calif. • Fallbrook

Pac-10 Pitcher of the Year • First Team All Pac-10 • First Team All-American • Academic All-American of the Year • First Team Academic All Pac-10 • Golden Spikes Award Finalist • National Pitcher of the Year Award Finalist • Tempe Regional MOP

2009 Game-By-Game Pitching Statistics:

Date	Opponent	GS	IP	H	R	ER	BB	SO	2B	3в	HR	WP	BK	HBP	IBB	Score	W-L	sv	ERA
Feb 21, 2009	Wisconsin-Milwaukee-1	*	6.0	2	1	1	2	7	0	0	0	1	0	2	0	13-5	1-0	0	1.50
Feb 26, 2009	Missouri Tigers	*	8.0	1	0	0	1	10	1	0	0	0	1	1	0	2-1	2-0	0	0.64
Mar 05, 2009	Holy Cross	*	7.0	1	0	0	1	10	0	0	0	0	0	1	0	15-0	3-0	0	0.43
Mar 10, 2009 vs	Kansas State	*	7.0	7	2	1	0	3	2	0	0	0	0	1	0	2-6	3-1	0	0.64
Mar 15, 2009 vs	Kansas Jayhawks		3.0	5	3	3	2	3	2	0	0	0	0	0	0	12-10	4-1	0	1.45
Mar 20, 2009	Arizona Wildcats	*	9.0	5	1	1	1	15	2	0	1	0	0	1	0	4-1	5-1	0	1.35
Mar 28, 2009 at	USC Trojans	*	8.0	4	1	1	1	4	0	1	0	0	0	0	0	10-1	6-1	0	1.31
Apr 03, 2009 at	: Washington	*	7.2	4	1	1	5	10	1	0	0	0	1	1	1	3-1	7-1	0	1.29
Apr 10, 2009	Washington State	*	9.0	8	3	3	1	12	0	0	0	0	0	3	0	13-3	8-1	0	1.53
Apr 18, 2009	Stanford Cardinal	*	8.0	8	2	2	1	9	1	0	0	0	0	0	0	7-2	9-1	0	1.61
Apr 24, 2009 at	: Cal Golden Bears	*	9.0	5	1	1	1	7	0	0	1	0	0	0	0	3-1	10-1	0	1.54
May 01, 2009 at	Oregon State	*	9.0	3	2	2	2	6	1	0	0	0	0	2	0	4-2	11-1	0	1.59
May 08, 2009	Winthrop Eagles	*	7.0	6	1	0	0	8	2	0	0	0	0	0	0	14-3	12-1	0	1.47
May 15, 2009	Oregon Ducks	*	9.0	3	0	0	0	12	0	0	0	0	0	0	0	9-0	13-1	0	1.35
May 22, 2009	UCLA Bruins	*	9.0	4	0	0	0	12	1	0	0	0	0	1	0	4-0	14-1	0	1.24
May 30, 2009	Oral Roberts	*	9.0	5	1	1	2	15	2	0	0	0	0	0	0	4-1	15-1	0	1.23
Jun 06, 2009	Clemson	*	8.0	8	4	3	1	7	1	0	0	0	0	0	0	7-4	16-1	0	1.36
Totals		16	132.2	79	23	20	21	150	16	1	2	1	2	13	1	126-41	16-1	0	1.36


2009 Game-By-Game Batting Statistics:

	•	_																				
Date	Opponent	GS	AB	R	H	RBI	2B	3B	HR	BB	IBB	SB	CS	HBP	SAC	SF	GDP	K	PO	A	E	Avg
Feb 20, 2009	Wisconsin-Milwaukee		0	0	0	0	0	0	0	0	0	0	0	0	0	0	0	0	2	0	1	.000
Feb 22, 2009	Wisconsin-Milwaukee		1	0	0	0	0	0	0	0	0	0	0	0	0	0	0	0	1	0	0	.000
Feb 26, 2009	Missouri Tigers	*	0	0	0	0	0	0	0	0	0	0	0	0	0	0	0	0	1	1	0	.000
Mar 01, 2009	Missouri Tigers		1	0	0	0	0	0	0	0	0	0	0	0	0	0	0	1	0	0	0	.000
Mar 05, 2009	Holy Cross	*	0	0	0	0	0	0	0	0	0	0	0	0	0	0	0	0	0	1	0	.000
Mar 07, 2009	Holy Cross	*	2	1	2	3	1	1	0	0	0	0	0	0	0	0	0	0	4	0	0	.500
Mar 10, 2009 vs	Kansas State	*	0	0	0	0	0	0	0	0	0	0	0	0	0	0	0	0	2	3	0	.500
Mar 11, 2009 vs	Kansas State	*	4	2	3	0	1	0	0	1	0	0	0	0	0	0	0	0	6	4	0	.625
Mar 13, 2009 vs	Kansas Jayhawks	*	3	2	0	0	0	0	0	1	0	0	0	0	0	0	0	1	6	2	0	.455
Mar 14, 2009 vs	Kansas Jayhawks	*	4	1	1	0	1	0	0	0	0	0	0	0	0	0	0	1	7	0	0	.400
Mar 15, 2009 vs	Kansas Jayhawks	*	4	1	2	1	1	0	0	0	0	0	0	0	0	0	0	0	0	2	0	.421
Mar 20, 2009	Arizona Wildcats	*	0	0	0	0	0	0	0	0	0	0	0	0	0	0	0	0	1	4	0	.421
Mar 22, 2009	Arizona Wildcats	*	4	1	1	0	0	0	0	0	0	0	0	0	0	0	0	1	2	0	0	.391
Mar 27, 2009 at	USC Trojans		2	1	1	0	0	0	0	0	0	0	0	0	0	0	0	1	2	0	0	.400
Mar 28, 2009 at	USC Trojans	*	0	0	0	0	0	0	0	0	0	0	0	0	0	0	0	0	0	2	0	.400
Mar 29, 2009 at	USC Trojans	*	4	0	0	0	0	0	0	0	0	0	0	0	0	0	0	2	3	5	1	.345
Mar 31, 2009	Cal State Fullerton		0	0	0	0	0	0	0	0	0	0	0	0	0	0	0	0	0	0	0	.345
Apr 03, 2009 at	Washington	*	0	0	0	0	0	0	0	0	0	0	0	0	0	0	0	0	1	1	0	.345
Apr 04, 2009 at	Washington	*	3	0	0	0	0	0	0	0	0	0	0	0	0	0	0	0	0	0	0	.312
Apr 10, 2009	Washington State	*	0	0	0	0	0	0	0	0	0	0	0	0	0	0	0	0	1	2	0	.312
Apr 12, 2009	Washington State		0	0	0	0	0	0	0	0	0	0	0	0	0	0	0	0	1	0	0	.312
Apr 18, 2009	Stanford Cardinal	*	0	0	0	0	0	0	0	0	0	0	0	0	0	0	0	0	1	3	0	.312
Apr 24, 2009 at	Cal Golden Bears	*	0	0	0	0	0	0	0	0	0	0	0	0	0	0	0	0	0	4	0	.312
May 01, 2009 at	Oregon State	*	0	0	0	0	0	0	0	0	0	0	0	0	0	0	0	0	1	2	0	.312
May 05, 2009	San Diego Toreros		1	1	0	0	0	0	0	0	0	0	0	0	0	0	0	0	2	0	0	.303
May 08, 2009	Winthrop Eagles	*	0	0	0	0	0	0	0	0	0	0	0	0	0	0	0	0	1	0	0	.303
May 15, 2009	Oregon Ducks	*	0	0	0	0	0	0	0	0	0	0	0	0	0	0	0	0	1	1	0	.303
May 22, 2009	UCLA Bruins	*	0	0	0	0	0	0	0	0	0	0	0	0	0	0	0	0	1	1	0	.303
Totals		21	33	10	10	4	4	1	0	2	0	0	0	0	0	0	0	7	47	38	2	.303









#2 • Zack MacPhee

2B • Freshman-HS • R/R • 5-10 • 180 • Phoenix, Ariz. • Sandra Day O'Connor


Honorable Mention All Pac-10

Date	Opponent	GS	AB	R		RBI	2B	3B	HR	BB		SB		HBP			GDP	K	PO	A	E	Avg
Feb 20, 2009	Wisconsin-Milwaukee Wisconsin-Milwaukee-1	*	4	2 1	2 1	0	0	0	0	0	0	0 1	0	0	0	0	0	1 0	0	0 7	0	.500 .375
Feb 21, 2009 Feb 21, 2009	Wisconsin-Milwaukee-1 Wisconsin-Milwaukee-2	*	4	2	1	3	0	1	0	1	0	0	0	0	0	0	0	0	3	2	0	.375
Feb 22, 2009	Wisconsin-Milwaukee	*	2	3	2	0	1	0	0	1	0	0	0	1	0	0	0	0	1	2	0	.429
Feb 24, 2009	Missouri Tigers	*	3	0	1	1	0	0	0	0	0	0	0	0	0	1	0	0	2	1	0	.412
Feb 26, 2009	Missouri Tigers	*	4	0	1	1	0	0	0	0	0	0	0	0	0	0	0	0	1	2	0	.381
Feb 27, 2009	Northern Illinois	*	3	1	1	1	0	0	0	1	0	0	0	0	0	0	0	0	2	0	1	.375
Feb 28, 2009	Oregon State	*	2	0	0	0	0	0	0	0	0	0	0	0	1	0	0	0	1	1	1	.346
Mar 01, 2009	Missouri Tigers	*	2	0	0	0	0	0	0	0	0	0	0	0	1	0	0	1	0	0	0	.321
Mar 05, 2009	Holy Cross	*	0	1	0	0	0	0	0	2	0	0	0	1	1	0	0	0	2	1	0	.321
Mar 06, 2009	Holy Cross	*	4	1	1	0	1	0	0	0	0	0	0	0	0	0	0	2	1	2	0	.312
Mar 07, 2009	Holy Cross	*	4	1	1	2	1	0	0	1	0	1	1	0	0	0	0	1	3	1	0	.306
Mar 10, 2009 vs	Kansas State	*	4	0	0	0	0	0	0	0	0	0	0	0	0	0	0	0	1	1	0	.275
Mar 11, 2009 vs	Kansas State		3	0	1	0	0	0	0	0	0	0	0	0	0	0	0	2	0	1	0	.279
	Kansas Jayhawks		1	0	0	0	0	0	0	0	0	0	0	0	0	0	0	0	1	2	0	.273
	Kansas Jayhawks		0	0	0	0	0	0	0	0	0	0	0	0	0	0	0	0	0	0	0	.273
	Kansas Jayhawks		2	0	0	0	0	0	0	1	0	0	0	0	0	0	0	0	1	1	0	.261
Mar 20, 2009	Arizona Wildcats	*	4	0	2	2	0	0	0	0	0	0	1	0	0	0	0	1	0	2	0	.280
Mar 21, 2009	Arizona Wildcats	*	3	0	1	1	0	0	0	2	0	0	0	0	0	0	0	1	0	1	0	.283
Mar 22, 2009	Arizona Wildcats	*	4	3	2	1	0	0	0	2	0	0	0	1	0	0	0	0 2	3 1	1 2	0	.298
Mar 27, 2009 at Mar 28, 2009 at		*	4	0	1	0	0	0	0	0	0	0	0	0	1	0	0	2	1	6	0	.286
Mar 31, 2009 at	Cal State Fullerton	*	1	1	0	1	0	0	0	3	0	0	0	0	0	1	0	1	2	3	0	.281
Apr 01, 2009	Cal State Fullerton	*	3	1	1	2	0	0	1	0	0	0	0	0	0	0	1	1	3	3	0	.284
Apr 03, 2009 at		*	3	0	0	0	0	0	0	0	0	0	0	1	0	0	0	2	1	4	0	.271
Apr 04, 2009 at		*	3	2	2	2	0	0	1	1	0	0	1	0	1	0	0	0	1	2	1	.288
Apr 05, 2009 at	_	*	3	1	0	0	0	0	0	1	0	1	0	0	0	0	0	1	3	4	0	.276
Apr 07, 2009 at	Arkansas	*	1	1	1	0	1	0	0	3	0	1	0	0	0	0	0	0	2	3	0	.286
Apr 08, 2009 at	Arkansas	*	4	1	0	0	0	0	0	1	0	0	0	0	0	0	0	1	4	2	1	.272
Apr 10, 2009	Washington State	*	3	0	0	0	0	0	0	1	0	0	0	0	0	0	0	1	1	0	0	.262
Apr 11, 2009	Washington State	*	3	2	2	2	1	0	0	2	0	0	0	0	0	0	0	1	1	4	0	.276
Apr 12, 2009	Washington State	*	2	0	0	0	0	0	0	0	0	0	0	0	1	0	0	0	2	2	1	.270
Apr 17, 2009	Stanford Cardinal	*	4	2	3	1	0	0	0	1	0	0	1	0	0	0	0	0	2	0	0	.290
Apr 18, 2009	Stanford Cardinal	*	3	1	0	0	0	0	0	1	0	0	0	0	0	0	0	3	2	1	0	.281
Apr 19, 2009 Apr 21, 2009	Stanford Cardinal Hawai'i Rainbows	*	2 5	1	0	0 4	0	0	0 1	2	0	0	0	0	0	0	0	0	0	3 2	0	.276 .291
_	Cal Golden Bears	*	3	1	1	0	0	0	0	0	0	0	0	0	0	0	0	1	3	6	0	.292
_	Cal Golden Bears	*	4	0	1	1	0	0	0	0	0	0	0	1	0	0	0	0	0	2	0	.291
_	Cal Golden Bears	*	4	0	1	1	0	0	0	0	0	0	1	0	0	0	0	0	2	2	2	.289
	Arizona Wildcats	*	6	0	1	0	0	0	0	0	0	0	0	0	0	0	0	2	1	7	0	.283
May 01, 2009 at	Oregon State	*	4	0	0	0	0	0	0	0	0	0	0	0	0	0	0	2	0	2	0	.274
May 02, 2009 at	Oregon State	*	4	1	1	0	1	0	0	0	0	0	0	0	0	0	1	0	2	3	0	.273
May 03, 2009 at	Oregon State	*	4	0	0	0	0	0	0	0	0	0	0	0	1	0	1	1	0	6	1	.265
May 05, 2009	San Diego Toreros	*	4	1	2	2	0	0	1	1	0	1	0	0	0	0	0	0	4	4	0	.272
May 06, 2009	San Diego Toreros	*	2	0	1	1	0	0	0	2	0	1	1	0	0	0	0	0	3	1	0	.275
May 08, 2009	Winthrop Eagles	*	5	1	1	0	0	0	0	0	0	0	0	0	0	0	0	0	1	3	1	.273
May 09, 2009	Winthrop Eagles	*	4	0	0	0	0	0	0	0	0	0	0	0	0	0	0	0	1 3	4 6	0	.265
May 10, 2009 May 15, 2009	Winthrop Eagles Oregon Ducks	*	2	1	0	1	0	0	0	2	0	0	0	0	0	0	0	0	0	4	0	.268
May 16, 2009	Oregon Ducks	*	3	1	1	0	0	0	0	0	0	0	1	1	0	0	0	0	2	2	0	.269
May 17, 2009	Oregon Ducks	*	4	1	1	0	0	0	0	0	0	0	0	0	0	0	0	1	0	2	0	.269
_	Arizona Wildcats	*	5	0	0	0	0	0	0	0	0	0	0	0	0	0	0	2	2	4	0	.261
May 22, 2009	UCLA Bruins	*	3	0	0	0	0	0	0	1	0	0	0	0	0	0	0	0	0	5	0	.256
May 23, 2009	UCLA Bruins	*	4	0	1	0	0	0	0	0	0	0	0	0	0	0	0	1	2	5	0	.256
May 24, 2009	UCLA Bruins	*	4	1	2	1	0	0	0	0	0	0	0	0	0	0	0	0	1	1	1	.261
May 29, 2009	Kent State	*	5	2	3	2	0	0	0	0	0	1	0	0	0	0	0	0	2	4	1	.271
May 30, 2009	Oral Roberts	*	3	1	0	0	0	0	0	1	0	0	0	0	0	0	0	1	2	1	0	.266
May 31, 2009	Oral Roberts	*	3	1	1	2	0	0	0	0	0	0	0	1	0	0	0	0	0	1	0	.267
Jun 06, 2009	Clemson	*	3	2	1	1	0	0	0	1	0	0	0	0	0	0	0	0	4	5	0	.268
<u>Jun 07, 2009</u> Totals	Clemson		2 192	1 46	0 51	36	<u>0</u>	0 1	0 4	37	0	7	7	7	7	0 2	3	35	85 E	152	11	.266
TOCALS		20	- , 2	-10	21	50	U	_	-	57	U	,	,	,	,	4	3	55	٠. ده			. 200









#37 • Drew Maggi SS • Freshman-HS • R/R • 6-0 • 175 • Phoenix, Ariz. • Brophy College Prep


Honorable Mention All Pac-10

Date	2000	Opponent	GS *	AB	R		RBI	2B	3B	HR	BB		SB		HBP			GDP	K	PO	A	E	Avg
Feb 20,		Wisconsin-Milwaukee	*	3	0	1	1 0	0	1	0	0	0	0	0	0	0	0	0 1	1	0 2	5 2	0 1	.333
Feb 21,		Wisconsin-Milwaukee-1	•	0	1	0	0	0	0	0	0	0	0	0	0	0	0	0	0		0	0	.167
Feb 21,		Wisconsin-Milwaukee-2 Wisconsin-Milwaukee		0		0	0	0		0	0	0	-	0	1	0	0	0	0	0	1	0	.167
Feb 22, Feb 24,		Missouri Tigers	*	2	0 1	1	0	0	0	0	1	0	0 1	0	0	0	0	0	0	0 1	3	0	.250
Feb 26,		Missouri Tigers	-	0	0	0	0	0	0	0	0	0	1	0	0	0	0	0	0	0	0	0	.250
Feb 28,		Oregon State		1	0	0	0	0	0	0	0	0	0	0	0	0	0	0	1	0	0	0	.222
Mar 01,		Missouri Tigers		1	0	0	1	0	0	0	0	0	0	0	0	0	0	0	0	2	2	0	.200
Mar 05,		Holy Cross		1	3	1	0	0	0	0	1	0	0	0	0	0	0	0	0	0	1	0	.273
Mar 06,		Holy Cross		1	1	1	0	0	0	0	1	0	0	0	0	0	0	0	0	1	2	0	.333
Mar 07,		Holy Cross	*	1	2	0	0	0	0	0	3	0	1	0	0	0	0	0	0	0	1	0	.308
		Kansas State	*	4	0	0	0	0	0	0	0	0	0	0	0	0	0	0	0	2	2	1	.235
		Kansas State	*	0	0	0	0	0	0	0	0	0	0	0	0	0	0	0	0	0	0	1	.235
		Kansas Jayhawks		0	0	0	0	0	0	0	0	0	0	0	0	0	0	0	0	0	0	0	.235
		Kansas Jayhawks	*	3	0	1	0	0	0	0	0	0	0	0	0	0	0	0	1	2	3	0	.250
Mar 20,		Arizona Wildcats		0	0	0	0	0	0	0	0	0	0	0	0	1	0	0	0	1	1	0	.250
Mar 22,		Arizona Wildcats	*	3	2	0	1	0	0	0	1	0	0	0	0	0	0	0	2	0	0	0	.217
		USC Trojans		0	0	0	0	0	0	0	0	0	0	0	0	0	0	0	0	0	0	0	.217
		USC Trojans		0	0	0	0	0	0	0	0	0	0	0	0	0	0	0	0	0	0	0	.217
Mar 31,		Cal State Fullerton	*	3	1	1	0	0	0	0	0	0	0	0	0	0	0	0	0	3	2	0	.231
Apr 01,		Cal State Fullerton	*	3	1	1	0	0	0	0	0	0	0	0	0	0	0	0	0	0	4	0	.241
-		Washington	*	4	1	2	0	0	0	0	0	0	0	0	0	0	0	0	0	4	1	0	.273
-		Washington	*	5	2	3	3	0	0	0	0	0	0	0	0	0	0	0	0	1	4	0	.316
-		Washington	*	3	1	1	2	0	0	0	1	0	1	0	0	0	0	0	1	0	2	0	.317
-		Arkansas	*	4	0	0	0	0	0	0	0	0	0	1	0	0	0	1	1	0	4	2	.289
-		Arkansas		1	Ö	0	0	0	0	0	0	0	0	0	0	0	0	0	0	0	0	0	.283
Apr 10,		Washington State	*	3	1	1	0	0	0	0	1	0	1	0	0	0	0	0	1	0	6	0	.286
Apr 11,		Washington State	*	2	2	1	0	0	0	0	2	0	0	0	0	0	0	0	1	0	2	0	.294
Apr 12,		Washington State	*	3	0	2	2	0	0	0	1	0	1	0	0	0	0	0	0	0	5	0	.315
Apr 17,		Stanford Cardinal	*	4	4	2	0	0	0	0	2	0	0	0	0	0	0	0	1	1	5	1	.328
Apr 18,		Stanford Cardinal	*	5	1	2	3	0	1	0	0	0	0	0	0	0	0	0	0	5	3	0	.333
Apr 19,		Stanford Cardinal	*	4	1	1	0	0	0	0	1	0	0	0	0	0	0	0	0	3	5	0	.328
Apr 21,		Hawai'i Rainbows	*	3	2	2	1	0	1	0	2	0	0	0	0	0	1	0	1	2	1	0	.343
		Cal Golden Bears	*	2	1	0	0	0	0	0	1	0	1	0	0	1	0	0	0	0	2	0	.333
		Cal Golden Bears	*	3	1	2	0	0	0	0	1	0	0	0	0	1	0	0	0	1	1	0	.347
		Cal Golden Bears	*	5	1	2	1	0	0	0	0	0	2	0	0	0	0	0	0	3	0	0	.350
		Arizona Wildcats	*	4	3	1	0	0	0	0	2	0	0	0	0	0	0	0	1	4	4	0	.345
_		Oregon State	*	4	3	2	0	1	0	0	0	0	2	0	1	0	0	0	0	2	2	0	.352
		Oregon State	*	4	1	2	1	1	1	0	1	0	0	0	0	0	0	0	0	1	1	0	.359
-		Oregon State	*	4	0	0	0	0	0	0	0	0	0	0	0	1	0	0	1	4	4	1	.344
May 05,		San Diego Toreros	*	6	1	1	0	0	1	0	0	0	0	0	0	0	0	0	2	2	3	1	.333
May 06,		San Diego Toreros	*	4	3	2	0	1	0	0	1	0	1	0	0	0	0	0	0	0	4	0	.340
May 08,		Winthrop Eagles	*	4	2	0	1	0	0	0	1	0	1	0	1	0	0	0	0	2	4	0	.327
May 09,		Winthrop Eagles	*	4	2	1	0	0	0	0	1	0	1	0	0	0	0	0	1	1	3	1	.325
May 10,	2009	Winthrop Eagles	*	4	1	0	0	0	0	0	1	0	0	0	0	0	0	1	0	1	8	0	.314
May 15,	2009	Oregon Ducks	*	2	2	1	2	1	0	0	3	0	1	0	0	0	0	0	0	0	3	0	.317
May 16,	2009	Oregon Ducks	*	5	0	2	0	0	0	0	0	0	0	0	0	0	0	0	1	2	4	0	.320
May 17,	2009	Oregon Ducks	*	2	2	1	0	0	0	0	3	0	0	0	0	0	0	0	0	1	5	0	.323
_		Arizona Wildcats	*	4	2	2	1	0	0	0	1	0	2	0	0	0	0	0	2	0	2	1	.328
May 22,		UCLA Bruins	*	3	0	0	0	0	0	0	1	0	1	0	0	0	0	0	2	3	4	0	.321
May 23,		UCLA Bruins	*	3	1	0	0	0	0	0	1	0	0	0	0	0	0	0	1	1	1	0	.314
May 24,	2009	UCLA Bruins	*	4	0	1	0	0	0	0	0	0	0	0	0	1	0	0	0	1	3	0	.312
May 29,	2009	Kent State	*	4	3	1	1	0	0	0	2	0	2	0	0	0	0	0	0	2	2	2	.310
May 30,	2009	Oral Roberts	*	5	1	1	0	0	0	0	0	0	0	0	0	0	0	0	2	0	4	0	.307
May 31,	2009	Oral Roberts	*	4	0	1	0	0	0	0	1	0	0	0	0	0	0	0	1	1	0	2	.305
Jun 06,		Clemson	*	5	2	3	0	0	0	0	0	0	0	1	0	0	0	0	1	4	4	1	.314
- 0-	2009	Clemson	*	4	1	2	0	1	0	0	0	0	0	0	0	1	0	0	1	3	4	0	.319
Jun 07,	2009																						









#22 • Jared McDonald

INF • Junior-TR • L/R • 6-2 • 190 • Tucson, Ariz. • Sahuaro/Pima CC

Honorable Mention All Pac-10

•	Jame Statistics																				
Date Oppon			R	HI		2B	3B	HR	BB I		SB		HBP S		SF		K	PO	A	E	Avg
	nsin-Milwaukee '	* 3	2	1	0	0	1	0	2	0	0	0	0	0	0	0	0	7	1	0	.333
		* 2	1	0	0	0	0	0	2	0	0	0	0	0	0	0	0	11	1	0	.200
-	nsin-Milwaukee-2	* 4	0	0	0	0	0	0	1	0	1	0	0	0	0	1	1	3	1	0	.111
	ISIII-MIIWAUKEE	* 3 * 3	2	2	1	1	1	0	0	0	0	0	0	0	0	0	1	6	0	0	.250
	III IIgera		1	1	1	0	0	1	0	0	0	0	0	0	0	0	2	5	0	0	.267
	ri Tigers '	* 3	0	0	0	0	0	0	0	0	0	0	0	0	0	0	2	1	1	0	.222
-	III IIIIIIII		0	1	0	0	0	0	2	0	0	2	0	0	0	0	1	13	2	0	.250
•	Locace		0	0	0	0	0	0	0	0	0	0	0	0	0	0	2	7	0	0	.227
	III IIgera	_	0	0	0	0	0	0	0	0	0	0	0	0	0	0	0	5	0	0	.217
Mar 05, 2009 Holy	1088		1	0	0	0	0	0	1	0	0	0	0	0	0	1	0	7	0	0	.192
Mar 06, 2009 Holy		2	0	0	0	0	0	0	0	0	0	0	0	0	0	0	0	0	2	0	.179
Mar 07, 2009 Holy		0	0	0	0	0	0	0	0	0	0	0	0	0	0	0	0	1	0	0	.179
Mar 10, 2009 vs Kansa		0	0	0	0	0	0	0	0	0	0	0	0	0	0	0	0	0	0	0	.179
Mar 11, 2009 vs Kansa		2	0	0	0	0	0	0	0	0	0	0	0	0	0	0	2	3	1	0	.167
Mar 13, 2009 vs Kansa	_	_	0	0	0	0	0	0	0	0	0	1	0	0	0	0	0	6	0	0	.161
Mar 14, 2009 vs Kansa		. 0	0	0	0	0	0	0	0	0	0	0	0	0	0	0	0	0	0	0	.161
Mar 15, 2009 vs Kansa	_	* 5	0	0	0	0	0	0	0	0	0	0	0	0	0	0	1	2	3	0	.139
•	ia Wildcats	* 2	1	1	1	1	0	0	1	0	0	0	0	0	0	0	1	1	1	1	.158
	Id Wildeach	* 4	1	1	0	0	0	0	0	0	0	0	0	0	0	0	0	3	2	0	.167
-	na Wildcats	2	0	1	1	0	0	0	0	0	0	0	0	0	0	0	1	0	1	0	.182
Mar 27, 2009 at USC T	-	-	0	0	0	0	0	0	0	0	0	0	0	0	0	0	1	0	2	0	.167
Mar 28, 2009 at USC T	-	-	2	2	2	0	0	1	1	1	0	0	0	0	0	0	0	2	2	0	.192
Mar 29, 2009 at USC T		* 1	0	0	0	0	0	0	1	0	1	0	1	0	0	0	0	0	1	0	.189
-	ate Fullerton	1	0	0	0	0	0	0	0	0	0	0	0	0	0	0	0	0	1	0	.185
Apr 04, 2009 at Washi	-	0	0	0	0	0	0	0	0	0	0	0	0	0	0	0	0	3	0	0	.185
Apr 05, 2009 at Washi		5	1	1	0	0	0	0	0	0	1	0	0	1	0	0	1	7	1	0	.193
Apr 07, 2009 at Arkan		0	0	0	0	0	0	0	0	0	0	0	0	0	0	0	0	0	0	0	.193
Apr 08, 2009 at Arkan			0	1	1	0	0	0	1	0	0	0	0	0	0	1	0	0	5	0	.200
_	ngton State	1	1	1	1	0	0	1	0	0	0	0	0	0	0	0	0	0	1	0	.213
	igcon bcace	* 3	1	1	0	0	0	0	1	0	0	0	0	1	0	0	1	12	1	0	.219
_	ngton State	2	0	0	0	0	0	0	0	0	0	0	0	0	0	0	1	2	0	0	.212
	ord Cardinal	0	0	0	0	0	0	0	0	0	0	0	0	0	0	0	0	2	0	0	.212
-	ord Cardinal	1	1	1	2	1	0	0	0	0	0	0	0	0	0	0	0	3	1	0	.224
-	ord Cardinal '	9	1	1	1	0	0	0	1	0	0	0	0	0	0	0	0	7	1	0	.229
	I Railbows	* 3	2	1	2	0	1	0	2	0	1	0	0	0	0	0	0	10	1	0	.233
Apr 24, 2009 at Cal G	JIGCH DOULD	* 4	0	2	0	0	0	0	0	0	0	0	0	0	0	1	0	13	0	0	.247
Apr 25, 2009 at Cal G			0	0	0	0	0	0	0	0	0	0	0	0	0	0	0	3	1	0	.241
Apr 26, 2009 at Cal G		0	0	0	0	0	0	0	0	0	0	0	0	1	0	0	0	0	0	0	.241
Apr 29, 2009 at Arizo		0	1	0	0	0	0	0	1	0	0	0	0	0	0	0	0	0	0	0	.241
May 02, 2009 at Orego			0	1	0	1	0	0	0	0	0	0	0	0	0	0	0	1	2	0	.244
_	lego Toreros	2	1	1	0	0	0	0	2	0	0	0	0	0	0	0	1	5	0	0	.250
_	rego roreron	* 4	0	0	0	0	0	0	0	0	0	0	0	0	0	0	2	3	1	0	.239
_	cop Eagles '		1	1	3	0	1	0	2	0	0	0	0	0	1	0	0	0	3	1	.244
May 09, 2009 Winth	or Lagron	* 4	1	1	0	0	0	0	0	0	0	0	0	0	0	0	0	3	4	0	.245
-	OP Lugics	* 4	0	1	0	0	0	0	0	0	0	0	0	0	0	1	0	5	2	0	.245
May 15, 2009 Orego	n Ducks	0	0	0	0	0	0	0	0	0	0	0	0	0	0	0	0	1	0	0	.245
	n Ducks	1	0	0	0	0	0	0	1	0	0	0	0	0	0	0	0	0	0	0	.242
	or urins	* 3	1	1	1	0	0	1	0	0	0	0	0	0	0	0	0	0	2	0	.245
May 23, 2009 UCLA			0	1	0	0	0	0	1	0	0	0	0	0	0	0	0	1	4	0	.248
May 24, 2009 UCLA	or uring	* 2	0	0	0	0	0	0	0	0	0	0	0	0	0	0	1	0	0	0	.243
• •	Roberts	2	0	1	1	0	0	0	0	0	0	0	0	0	0	0	1	0	1	0	.245
_	Roberts *	-	1	1	2	0	0	1	0	0	0	0	0	0	0	0	1	1	2	0	.246
Jun 06, 2009 Clems		* 4	0	1	0	1	0	0	0	0	0	0	0	0	0	1	0	5	1	1	.246
Totals	34	4 118	24	29	20	5	4	5	23	1	4	3	1	3	1	6	24	171	56	3	.246









#11 • Matt Newman

OF/LHP • Sophomore-1V • L/L • 5-11 • 180 • Glendale, Ariz. • Brophy College Prep

First Team All Pac-10 • Second Team Academic All Pac-10

2009 Game-By-Game Batting Statistics:

.	0		_																_	_	_
Date Opponent	GS	AB	R		RBI	2B	3B	HR	BB		SB		HBP		SF		K	PO	A	E	Avg
Feb 20, 2009 Wisconsin-Milwaukee	. *	4	2	3	5	0	0	1	0	0	0	0	0	0	0	0	0	0	0	0	.750
Feb 21, 2009 Wisconsin-Milwaukee-		5	0	0	0	0	0	0	0	0	0	0	0	0	0	0	1	1	0	0	.333
Feb 21, 2009 Wisconsin-Milwaukee-	2 *	3	1	1	0	0	1	0	3	0	0	0	0	0	0	0	0	1	1	0	.333
Feb 22, 2009 Wisconsin-Milwaukee	*	3	0	0	2	0	0	0	0	0	0	0	0	0	1	0	1	2	0	0	.267
Feb 24, 2009 Missouri Tigers	*	4	0	1	0	0	0	0	0	0	0	0	0	0	0	0	0	2	0	0	.263
Feb 26, 2009 Missouri Tigers	*	4	1	2	0	0	0	0	0	0	2	0	0	0	0	0	1	0	0	0	.304
Feb 27, 2009 Northern Illinois	*	4	1	2	1	0	0	1	0	0	0	0	0	0	0	0	0	0	1	0	.333
Feb 28, 2009 Oregon State	*	5	0	1	0	0	0	0	0	0	0	0	0	0	0	0	2	0	0	0	.312
Mar 01, 2009 Missouri Tigers	*	3	1	1	0	0	0	0	1	0	0	0	0	0	0	0	1	1	0	0	.314
Mar 05, 2009 Holy Cross	*	4	1	2	0	0	0	0	0	0	0	0	0	0	0	0	1	0	0	0	.333
Mar 06, 2009 Holy Cross	*	0	0	0	0	0	0	0	0	0	0	0	0	0	0	0	0	0	1	0	.333
Mar 07, 2009 Holy Cross	*	4	0	2	1	0	0	0	0	0	0	1	0	0	0	0	1	2	0	0	.349
Mar 10, 2009 vs Kansas State	*	2	0	0	0	0	0	0	2	0	0	0	0	0	0	0	0	2	0	0	.333
Mar 11, 2009 vs Kansas State	*	2	2	1	0	0	0	0	1	0	0	0	0	0	0	0	1	1	1	0	.340
Mar 13, 2009 vs Kansas Jayhawks	*	4	0	0	0	0	0	0	0	0	0	0	0	0	0	0	1	1	0	0	.314
Mar 14, 2009 vs Kansas Jayhawks	*	3	0	1	0	0	0	0	1	0	0	0	0	0	0	0	0	0	0	0	.315
Mar 15, 2009 vs Kansas Jayhawks	*	4	1	1	1	0	0	0	1	0	0	0	0	0	0	0	1	4	1	0	.310
	_	3	2		0	0	0		1	0	-		0	0	0	0	1		0	0	.311
Mar 20, 2009 Arizona Wildcats	*			1				0			0	0				•		1			
Mar 21, 2009 Arizona Wildcats	*	3	0	0	1	0	0	0	0	0	0	0	0	0	1	0	0	3	0	0	.297
Mar 22, 2009 Arizona Wildcats		1	1	1	1	0	0	0	0	0	0	0	0	0	0	0	0	1	0	0	.308
Mar 27, 2009 at USC Trojans	*	4	0	1	0	0	0	0	0	0	0	0	0	0	0	0	2	1	0	0	.304
Mar 28, 2009 at USC Trojans	*	4	2	3	2	1	0	0	1	0	0	0	0	0	0	0	0	2	0	0	.329
Mar 29, 2009 at USC Trojans	*	5	0	0	0	0	0	0	0	0	0	0	0	0	0	0	2	0	0	0	.308
Mar 31, 2009 Cal State Fullerton	*	2	1	1	0	1	0	0	1	0	0	1	0	0	0	0	0	0	1	0	.312
Apr 01, 2009 Cal State Fullerton	*	3	0	1	1	1	0	0	1	0	0	0	0	0	0	0	0	2	0	0	.313
Apr 03, 2009 at Washington	*	4	0	0	0	0	0	0	1	0	0	0	0	0	0	0	1	0	0	0	.299
Apr 04, 2009 at Washington	*	4	2	2	0	1	0	0	1	0	0	0	0	0	0	0	0	0	1	0	.308
Apr 05, 2009 at Washington	*	4	0	2	2	0	0	0	1	0	1	0	0	0	0	0	0	1	0	0	.316
Apr 07, 2009 at Arkansas	*	4	0	0	0	0	0	0	0	0	0	0	0	0	0	1	0	1	0	0	.303
Apr 08, 2009 at Arkansas	*	4	0	0	0	0	0	0	0	0	0	0	0	0	0	0	1	1	1	0	.291
Apr 10, 2009 Washington State	*	4	2	2	0	0	0	0	1	0	0	0	0	0	0	0	0	1	0	0	.299
Apr 11, 2009 Washington State	*	5	1	5	5	1	0	1	0	0	0	1	0	0	0	0	0	1	0	0	.330
Apr 12, 2009 Washington State	*	5	0	1	0	0	0	0	0	0	0	0	0	0	0	0	2	2	0	0	.325
Apr 17, 2009 Stanford Cardinal	*	4	0	2	4	2	0	0	0	0	0	0	0	0	1	0	0	0	0	0	.331
Apr 18, 2009 Stanford Cardinal	*	2	1	1	1	0	0	0	2	0	0	0	0	0	0	0	1	0	1	0	.333
_	*	3	0	0	0	0	0	0	1	0	0	0	0	0	0	0	1	1	0	0	.325
- ·	_										-				-	0					
Apr 21, 2009 Hawai'i Rainbows	*	4	2	1	0	1	0	0	1	0	0	0	0	0	0	•	1	1	0	0	.323
Apr 24, 2009 at Cal Golden Bears		2	0	0	0	0	0	0	2	1	0	0	0	0	0	0	1	2	0	0	.318
Apr 25, 2009 at Cal Golden Bears	*	5	2	3	3	0	0	2	0	0	0	0	0	0	0	0	1	3	0	0	.328
Apr 26, 2009 at Cal Golden Bears	*	3	1	1	1	0	0	0	0	0	0	0	0	0	1	0	1	0	0	0	.329
Apr 29, 2009 at Arizona Wildcats	*	5	3	3	3	0	0	0	1	0	0	0	0	0	0	0	0	0	0	0	.338
May 01, 2009 at Oregon State	*	4	0	1	1	0	0	0	0	0	0	0	0	0	0	0	1	2	0	0	.336
May 02, 2009 at Oregon State	*	4	0	1	2	0	0	0	0	0	0	0	0	0	0	0	2	0	0	0	.333
May 03, 2009 at Oregon State	*	5	0	0	0	0	0	0	0	0	0	0	0	0	0	0	2	0	1	0	.323
May 05, 2009 San Diego Toreros	*	4	0	2	3	0	0	0	2	0	0	0	0	0	0	0	0	3	1	0	.327
May 06, 2009 San Diego Toreros	*	4	1	2	2	1	0	0	0	0	1	0	0	0	0	0	0	1	2	0	.331
May 08, 2009 Winthrop Eagles	*	4	1	2	0	0	0	0	1	1	0	0	0	0	0	0	1	0	0	0	.335
May 09, 2009 Winthrop Eagles	*	3	1	1	1	0	0	1	1	0	0	0	0	0	0	0	0	0	0	0	.335
May 10, 2009 Winthrop Eagles	*	4	0	0	0	0	0	0	0	0	0	0	0	0	0	0	1	1	0	0	.328
May 15, 2009 Oregon Ducks	*	3	1	1	1	0	0	0	1	0	0	0	0	0	0	1	0	1	0	0	.328
May 16, 2009 Oregon Ducks	*	4	1	0	0	0	0	0	1	0	0	0	0	0	0	1	1	1	0	0	.321
May 17, 2009 Oregon Ducks	*	4	1	1	0	0	0	0	0	0	0	0	0	1	0	0	0	1	0	0	.319
May 20, 2009 at Arizona Wildcats		3	0	1		0	0	0	0	0	0	0	0	0	0	0	0	1	0	0	.319
					1																
May 22, 2009 UCLA Bruins	*	3	1	1	2	0	0	1	1	0	0	0	0	0	0	0	0	0	0	0	.320
May 23, 2009 UCLA Bruins	*	3	1	1	2	1	0	0	0	0	0	0	0	0	1	0	0	5	0	0	.320
May 24, 2009 UCLA Bruins	*	4	0	0	0	0	0	0	0	0	0	0	0	0	0	0	3	1	0	0	.313
May 29, 2009 Kent State	*	5	1	2	2	2	0	0	0	0	0	0	0	0	1	0	2	4	0	0	.316
May 30, 2009 Oral Roberts	*	4	0	0	0	0	0	0	0	0	0	0	0	0	0	0	3	0	0	0	.310
May 31, 2009 Oral Roberts		0	2	0	0	0	0	0	2	0	0	0	0	0	0	0	0	0	0	0	.310
Jun 06, 2009 Clemson	*	4	0	2	1	1	0	0	0	0	1	0	0	0	0	0	2	1	0	0	.313
Jun 07, 2009 Clemson	*	5	0	2	2	2	0	0	0	0	0	0	0	0	0	0	2	0	0	0	.315
Totals	58	219	41	69	54	15	1	7	33	2	5	3	0	1	6	3	46	63	13	0	.315










#11 • Matt Newman

 $OF/LHP \bullet Sophomore\text{-}1V \bullet L/L \bullet 5\text{-}11 \bullet 180 \bullet Glendale, Ariz. \bullet Brophy College Prep$

2009 Regular Season Game-By-Game Pitching Statistics:

Date	Opponent	GS	IP	H	R	ER	BB	so	2B	3B	HR	WP	BK	HBP	IBB	Score	W-L	sv	ERA
Feb 22, 2009	Wisconsin-Milwaukee		1.0	0	0	0	0	1	0	0	0	0	0	0	0	11-0	0-0	0	0.00
Feb 27, 2009	Northern Illinois	*	4.1	6	0	0	0	4	0	0	0	0	0	0	0	6-1	0-0	0	0.00
Mar 06, 2009	Holy Cross	*	6.0	3	1	1	1	8	0	0	0	0	0	0	0	12-1	1-0	0	0.79
Mar 11, 2009 vs	Kansas State	*	3.0	4	1	0	1	0	0	0	0	0	0	1	0	12-1	1-0	0	0.63
Mar 31, 2009	Cal State Fullerton	*	1.2	5	3	3	0	0	2	0	0	0	0	0	0	5-7	1-0	0	2.25
Apr 08, 2009 at	Arkansas	*	3.2	5	4	2	1	1	1	0	0	0	0	1	0	7-8	1-0	0	2.75
Apr 29, 2009 at	: Arizona Wildcats	*	4.2	8	3	3	0	2	0	0	0	0	0	0	0	20-3	1-0	0	3.33
May 03, 2009 at	Oregon State		1.0	3	4	3	1	0	0	0	0	0	0	0	0	5-10	1-1	0	4.26
May 05, 2009	San Diego Toreros		2.0	1	0	0	0	1	0	0	0	0	0	0	0	8-7	2-1	0	3.95
May 06, 2009	San Diego Toreros	*	5.0	7	3	3	1	4	2	0	1	0	0	0	0	7-6	2-1	0	4.18
May 20, 2009 at	: Arizona Wildcats		1.0	5	2	2	0	1	2	0	0	0	0	0	0	9-3	2-1	0	4.59
Totals		7	33.1	47	21	17	5	22	7	0	1	0	0	2	0	102-47	2-1	0	4.59











#55 • Carlos Ramirez

C • Junior-TR • R/R • 6-0 • 210 • Tucson, Ariz. • Sunnyside/Chandler-Gilbert


First Team All Pac-10 • All-American

Date	Opponent	GS	AB	R		RBI	2B	3B	HR	BB		SB		HBP			GDP	K	PO	A	E	Av
Feb 20, 2009	Wisconsin-Milwaukee	*	4	0	1	1	0	0	0	0	0	0	0	0	0	0	0	2	6	0	0	.25
Feb 21, 2009	Wisconsin-Milwaukee-1	*	4	3	3	2	1	0	2	0	0	0	0	0	0	0	0	1	8	0	0	.50
Feb 21, 2009	Wisconsin-Milwaukee-2	*	2	1	2	3	0	0	1	2	0	0	0	0	0	0	0	0	8	0	0	.60
Feb 22, 2009	Wisconsin-Milwaukee	*	4	2	2	3	0	1	1	1	0	0	0	0	0	0	0	1	8	1	0	.57
Feb 24, 2009	Missouri Tigers	*	4	0	0	0	0	0	0	0	0	0	0	0	0	0	0	2	15	0	0	.44
Feb 26, 2009	Missouri Tigers	*	4	0	0	0	0	0	0	0	0	0	0	0	0	0	0	1	10	1	0	.36
Feb 27, 2009	Northern Illinois		3	0	0	1	0	0	0	0	0	0	0	0	0	0	0	0	6	3	0	.32
Feb 28, 2009	Oregon State	*	2	1	1	1	0	0	1	1	0	0	0	1	0	0	0	1	10 8	1	0	.33
Mar 01, 2009	Missouri Tigers	_	3	0	1	0	-	0	-	_	-	-	0	0	-	0	0	1	-	4	0	.33
Mar 05, 2009	Holy Cross	*	3	1	1	3	0	1	0	1	0	0	0	-	0	0	0	1	10	1	0	.33
Mar 06, 2009 Mar 07, 2009	Holy Cross		2 4	2	1	1	1	0	0	0	0	0	0	1	0	1 0	0	1	8 10	2	0	.34
Mar 07, 2009 Mar 10, 2009 v	Holy Cross	*	4	1	1	1	0	0	1	0	0	0	0	0	0	0	0	1	5	0	0	.33
Mar 10, 2009 V			6	2	2	4	0	0	1	0	0	0	0	0	0	0	0	1	5 7	1	0	.32
-	s Kansas State s Kansas Jayhawks	*	3	1	1	3	0	0	1	0	0	0	0	1	0	0	0	0	6	0	0	.32
	s Kansas Jayhawks	*	4	0	0	0	0	0	0	0	0	0	0	0	0	0	0	1	13	3	0	.30
	s Kansas Jayhawks s Kansas Jayhawks	*	4	1	1	2	0	0	0	0	0	0	0	0	0	1	0	2	9	0	0	.30
Mar 20, 2009 V	Arizona Wildcats	*	4	0	1	0	0	0	0	0	0	0	0	0	0	0	0	1	15	0	0	.29
Mar 20, 2009 Mar 21, 2009	Arizona Wildcats		2	2	1	0	0	0	0	1	0	0	0	1	0	0	0	1	10	2	0	.30
Mar 21, 2009 Mar 22, 2009	Arizona Wildcats Arizona Wildcats	*	3	1	1	2	0	0	0	1	0	0	0	0	0	1	0	0	7	0	0	.30
mar 22, 2009 Mar 27, 2009 a		*	4	0	2	1	0	0	0	0	0	0	0	0	0	0	0	1	10	2	1	.30
Mar 28, 2009 a		*	5	1	1	0	1	0	0	0	0	0	0	0	0	0	0	3	6	0	0	.30
Mar 29, 2009 a	-	*	3	0	0	0	0	0	0	1	0	0	0	0	0	0	0	1	8	1	0	.29
Mar 31, 2009	Cal State Fullerton	*	3	0	0	0	0	0	0	2	0	0	0	0	0	0	0	3	5	1	1	.28
Apr 01, 2009	Cal State Fullerton	*	3	0	1	0	0	0	0	1	0	0	0	0	0	0	0	0	5	1	0	.28
Apr 03, 2009 at		*	4	1	2	2	0	0	1	1	0	1	0	0	0	0	0	0	12	2	0	.29
Apr 04, 2009 a	_	*	3	2	1	2	0	0	1	2	0	0	0	0	0	0	0	1	14	0	0	.29
Apr 05, 2009 a	_	*	3	0	0	0	0	0	0	1	0	0	0	0	0	0	0	1	9	0	0	.28
Apr 07, 2009 at		*	2	2	1	1	0	0	1	2	0	0	0	0	0	0	0	1	7	2	0	.29
Apr 08, 2009 a		*	4	1	0	0	0	0	0	1	0	0	0	0	0	0	0	3	3	0	0	.28
Apr 10, 2009 a	Washington State	*	5	3	4	4	0	0	1	0	0	0	0	0	0	0	0	0	13	1	0	.30
Apr 11, 2009	Washington State	*	3	1	1	1	0	0	0	1	0	0	0	0	0	0	0	0	10	0	0	.30
Apr 12, 2009	Washington State	*	3	1	1	0	0	0	0	1	0	0	0	0	0	0	0	0	5	2	1	.30
Apr 17, 2009	Stanford Cardinal	*	4	1	2	1	0	0	0	1	0	0	0	0	0	0	0	0	10	1	0	.31
Apr 18, 2009	Stanford Cardinal	*	2	1	0	0	0	0	0	2	0	0	0	0	0	0	0	1	10	0	0	.30
Apr 19, 2009	Stanford Cardinal	*	5	1	1	2	1	0	0	0	0	0	0	0	0	0	1	1	9	0	0	.30
Apr 21, 2009	Hawai'i Rainbows	*	2	1	1	1	0	0	1	1	0	0	0	1	0	0	0	0	7	1	0	.30
_	t Cal Golden Bears	*	3	0	2	2	0	0	0	1	0	0	0	0	0	0	0	1	7	0	0	.31
_	t Cal Golden Bears	*	5	0	2	0	1	0	0	0	0	0	0	0	0	0	0	2	9	1	0	.31
_	t Cal Golden Bears	*	5	1	0	0	0	0	0	0	0	0	0	0	0	0	0	0	13	2	0	.30
	t Arizona Wildcats	*	3	3	2	1	2	0	0	2	0	0	0	0	0	0	0	0	4	0	0	.31
May 01, 2009 a		*	4	0	0	1	0	0	0	0	0	0	0	0	0	0	0	0	6	0	0	.30
May 02, 2009 a	_	*	3	0	2	0	0	0	0	0	0	0	1	1	0	0	0	1	7	0	0	.31
May 03, 2009 a		*	5	0	2	1	0	0	0	0	0	0	0	0	0	0	0	2	3	0	0	.31
May 05, 2009	San Diego Toreros	*	6	1	3	0	1	0	0	0	0	0	0	0	0	0	0	0	9	1	0	.32
May 06, 2009	San Diego Toreros	*	3	1	0	1	0	0	0	1	0	0	0	0	0	1	0	0	9	1	0	.31
May 08, 2009	Winthrop Eagles	*	5	1	3	2	1	0	0	0	0	0	0	0	0	0	0	1	7	1	0	.32
May 09, 2009	Winthrop Eagles	*	4	2	2	5	1	0	1	1	0	0	0	0	0	0	0	0	8	1	0	.32
May 10, 2009	Winthrop Eagles	*	3	1	2	2	1	0	1	0	0	0	0	1	0	0	0	1	5	0	0	.33
May 15, 2009	Oregon Ducks	*	5	0	2	1	1	0	0	0	0	0	0	0	0	0	0	0	11	2	0	.33
May 16, 2009	Oregon Ducks	*	5	3	3	1	0	0	1	0	0	0	0	0	0	0	0	0	9	2	0	.34
May 17, 2009	Oregon Ducks	*	3	1	1	4	0	0	1	1	0	0	0	0	1	0	0	0	7	0	0	.34
_	t Arizona Wildcats	*	3	2	1	0	0	0	0	2	0	0	0	0	0	0	0	1	5	1	0	.34
May 22, 2009	UCLA Bruins	*	3	1	0	0	0	0	0	1	0	1	0	0	0	0	0	2	11	1	0	.33
May 23, 2009	UCLA Bruins	*	2	0	0	1	0	0	0	1	0	0	0	0	0	1	0	1	3	0	0	.33
May 24, 2009	UCLA Bruins	*	5	2	4	3	0	0	1	0	0	0	0	0	0	0	1	0	8	1	0	.34
May 29, 2009	Kent State	*	2	2	1	1	1	0	0	3	0	0	0	1	0	0	0	0	9	0	0	.34
May 30, 2009	Oral Roberts	*	5	0	1	1	0	0	0	0	0	0	0	0	0	0	0	1	15	0	0	.34
May 31, 2009	Oral Roberts	*	2	1	0	0	0	0	0	2	0	0	0	0	0	0	1	0	11	1	0	.34
Jun 06, 2009	Clemson	*	5	1	3	3	0	0	0	0	0	1	0	0	0	0	0	1	9	0	0	.34
Jun 07, 2009	Clemson	*	2	1	1	0	0	0	0	2	1	0	0	0	1	0	0	0	10	1	0	.34
Totals		61	218	59	76	72	13	2	18	42	1	3	1	8	2	5	3	48	517	50	3	.34










#23 • Johnny Ruettiger OF • Freshman-HS • L/L • 6-2 • 185 • Joliet, Ill. • Joliet Catholic Academy

Date	Opponent	GS	AB	R	н	RBI	2B	3B	HR	вв	IBB	SB	CS	HBP	SAC	SF	GDP	K	PO	A	E	Avg
Feb 20, 2009	Wisconsin-Milwaukee		2	0	1	1	0	0	0	0	0	0	0	0	0	0	0	0	0	0	0	.500
Feb 21, 2009	Wisconsin-Milwaukee-1	*	4	0	1	1	0	0	0	0	0	0	0	0	0	0	0	1	0	0	0	.333
Feb 21, 2009	Wisconsin-Milwaukee-2	*	2	1	1	0	1	0	0	0	0	1	0	0	0	0	0	0	0	0	0	.375
Feb 22, 2009	Wisconsin-Milwaukee		0	0	0	0	0	0	0	0	0	0	0	0	0	0	0	0	0	0	0	.375
Feb 24, 2009	Missouri Tigers		1	0	0	0	0	0	0	0	0	0	0	0	0	0	0	1	0	0	0	.333
Feb 26, 2009	Missouri Tigers	*	3	0	1	0	0	0	0	0	0	0	0	0	0	0	0	1	0	0	0	.333
Feb 27, 2009	Northern Illinois	*	2	2	1	0	0	0	0	0	0	1	0	0	0	0	0	0	1	0	0	.357
Mar 05, 2009	Holy Cross		1	1	0	0	0	0	0	1	0	0	0	0	0	0	0	0	1	0	0	.333
Mar 06, 2009	Holy Cross		1	0	0	0	0	0	0	0	0	0	0	0	0	0	0	0	0	0	0	.312
Mar 07, 2009	Holy Cross		1	0	1	0	0	0	0	0	0	0	0	0	0	0	0	0	1	0	0	.353
Mar 10, 2009 vs	Kansas State		1	0	0	0	0	0	0	0	0	0	0	0	0	0	0	0	0	0	0	.333
Mar 11, 2009 vs	Kansas State		0	0	0	0	0	0	0	0	0	0	0	0	0	0	0	0	0	0	0	.333
Mar 14, 2009 vs	Kansas Jayhawks		1	0	0	0	0	0	0	0	0	0	0	0	0	0	0	0	0	0	0	.316
Mar 22, 2009	Arizona Wildcats		3	2	3	1	0	0	0	0	0	0	0	0	0	0	0	0	1	0	0	.409
Mar 27, 2009 at	USC Trojans		2	0	0	0	0	0	0	0	0	0	0	0	0	0	0	0	0	0	0	.375
Mar 28, 2009 at	USC Trojans		0	1	0	0	0	0	0	1	0	0	0	0	0	0	0	0	0	0	0	.375
Mar 29, 2009 at	USC Trojans	*	3	0	1	0	0	0	0	0	0	2	1	1	0	0	0	2	2	0	0	.370
Mar 31, 2009	Cal State Fullerton	*	4	0	0	0	0	0	0	0	0	0	0	0	0	0	0	0	1	0	0	.323
Apr 03, 2009 at	Washington	*	2	0	1	0	0	0	0	0	0	0	0	0	0	0	0	0	0	0	0	.333
Apr 04, 2009 at	Washington		0	1	0	0	0	0	0	1	0	0	1	1	0	0	0	0	0	0	0	.333
Apr 08, 2009 at	Arkansas	*	3	2	3	1	1	0	0	1	0	0	0	0	0	0	0	0	1	1	0	.389
Apr 10, 2009	Washington State	*	5	0	0	0	0	0	0	0	0	0	0	0	0	0	0	1	0	0	0	.341
Apr 11, 2009	Washington State		1	0	0	0	0	0	0	0	0	0	0	0	0	0	1	0	0	0	0	.333
Apr 12, 2009	Washington State		0	0	0	0	0	0	0	0	0	1	0	0	0	0	0	0	0	0	0	.333
Apr 18, 2009	Stanford Cardinal		0	1	0	0	0	0	0	1	1	0	0	0	0	0	0	0	0	0	0	.333
Apr 21, 2009	Hawai'i Rainbows		2	2	2	1	1	0	0	0	0	0	0	0	0	0	0	Ō	0	0	0	.364
	Cal Golden Bears	*	3	0	1	0	0	0	0	0	0	0	0	0	0	0	0	0	0	0	0	.362
	Cal Golden Bears	*	1	0	0	0	0	0	0	1	0	0	0	0	0	0	0	1	0	0	0	.354
	Cal Golden Bears	*	0	0	0	0	0	0	0	0	0	0	0	0	1	0	0	0	1	0	0	.354
	Arizona Wildcats		4	2	2	1	1	0	1	0	0	0	0	0	0	0	0	1	0	0	1	.365
May 01, 2009 at			1	0	0	0	0	0	0	1	0	0	0	0	0	0	0	0	0	0	0	.358
May 02, 2009 at	-	*	2	0	1	0	0	0	0	1	0	0	0	0	0	0	0	0	1	0	0	.364
May 03, 2009 at	-	*	1	1	0	0	0	0	0	2	0	2	0	1	0	0	0	1	0	0	0	.357
May 05, 2009	San Diego Toreros		0	0	0	0	0	0	0	2	0	0	0	0	0	0	0	0	0	0	0	.357
May 06, 2009	San Diego Toreros	*	3	0	0	0	0	0	0	0	0	0	0	1	0	0	0	2	1	0	0	.339
May 08, 2009	Winthrop Eagles	*	3	1	2	3	0	2	0	0	0	0	0	0	0	0	0	0	0	0	0	.355
May 09, 2009	Winthrop Eagles	*	2	0	0	0	0	0	0	0	0	0	0	0	0	0	0	1	1	0	1	.344
May 17, 2009	Oregon Ducks	*	3	1	1	0	0	0	0	1	0	1	0	0	0	0	0	0	0	0	0	.343
	Arizona Wildcats		2	0	1	1	0	0	0	0	0	0	1	0	0	0	0	1	1	0	0	.348
May 22, 2009	UCLA Bruins	*	3	0	1	0	0	0	0	1	0	0	0	0	0	0	0	1	0	0	0	.347
May 23, 2009	UCLA Bruins	*	2	1	0	0	0	0	0	1	0	0	0	0	0	0	0	0	0	0	0	.338
May 29, 2009	Kent State	*	2	3	2	1	0	0	0	3	0	0	0	0	0	0	0	0	0	0	0	.355
May 30, 2009	Oral Roberts	*	2	0	1	1	0	0	0	2	0	2	0	0	0	0	0	0	0	0	0	.359
May 31, 2009	Oral Roberts	*	2	1	0	1	0	0	0	1	0	0	0	0	1	0	0	0	1	0	0	.359
Jun 06, 2009	Clemson	*	2	1	1	0	0	0	0	2	0	1	0	0	0	0	0	0	0	0	0	.354
Jun 07, 2009	Clemson	*	5	1	2	0	0	0	0	0	0	1	0	0	0	0	0	2	0	0	0	.354
Totals	CICINDOII	25	87	25	31	13	4	2	1	23	1	12	3	4	2	0	1	16	14	1	2	.356
ICCAID		23	0 /	23	21	10	-2	-	_	23	_		3	-2	-	J	_	±0	17	-	~	









#20 • Abe Ruiz

INF • Freshman-HS • L/R • 6-3 • 215 • Pacific Grove, Calif. • Pacific Grove

Date (Opponent	GS	AB	R	н	RBI	2B	3в	HR	BB	IBB	SB	CS	HBP	SAC	SF	GDP	K	PO	A	E	Avg
Feb 20, 2009 V	Wisconsin-Milwaukee		2	0	0	1	0	0	0	0	0	0	0	0	0	1	0	0	5	0	0	.000
Feb 21, 2009 V	Wisconsin-Milwaukee-1		1	1	1	4	0	0	1	0	0	0	0	0	0	0	0	0	0	0	1	.333
Feb 21, 2009 V	Wisconsin-Milwaukee-2		2	0	1	2	0	0	0	0	0	0	0	0	0	0	0	0	1	0	0	.400
Feb 22, 2009 V	Wisconsin-Milwaukee		1	0	0	0	0	0	0	0	0	0	0	0	0	0	0	0	1	0	0	.333
	Missouri Tigers	*	2	1	0	0	0	0	0	0	0	1	0	1	0	0	0	2	9	1	0	.250
Mar 05, 2009 I	Holy Cross		0	1	0	0	0	0	0	1	0	0	0	0	0	0	0	0	0	0	0	.250
Mar 06, 2009 H	Holy Cross		1	0	0	0	0	0	0	0	0	0	0	0	0	0	0	1	2	0	0	.222
Mar 07, 2009 H	Holy Cross		2	0	0	0	0	0	0	0	0	0	0	0	0	0	0	0	2	0	1	.182
Mar 22, 2009	Arizona Wildcats		0	0	0	1	0	0	0	1	0	0	0	0	0	1	0	0	1	1	0	.182
Mar 29, 2009 at 0	USC Trojans		0	0	0	0	0	0	0	0	0	0	0	0	0	0	0	0	0	0	0	.182
Mar 31, 2009	Cal State Fullerton		0	0	0	0	0	0	0	0	0	0	0	0	0	0	0	0	1	0	0	.182
Apr 04, 2009 at W	Washington		1	0	0	0	0	0	0	0	0	0	0	0	0	0	0	0	0	0	0	.167
Apr 08, 2009 at A		*	3	1	2	1	0	0	0	1	0	0	0	0	0	0	0	0	11	1	1	.267
Apr 11, 2009 V	Washington State	*	2	1	1	1	1	0	0	0	0	0	0	0	0	0	0	1	0	0	0	.294
Apr 12, 2009 V	Washington State		1	0	1	2	1	0	0	1	0	0	0	0	0	0	0	0	0	0	0	.333
Apr 17, 2009	Stanford Cardinal	*	5	0	1	0	0	0	0	0	0	0	0	0	0	0	0	2	0	0	0	.304
Apr 18, 2009	Stanford Cardinal		1	0	0	0	0	0	0	0	0	0	0	0	0	0	0	1	0	0	0	.292
Apr 19, 2009	Stanford Cardinal		2	1	2	0	1	0	0	0	0	0	0	0	0	0	0	0	0	0	0	.346
Apr 21, 2009 H	Hawai'i Rainbows	*	2	0	0	0	0	0	0	0	0	0	0	0	0	0	0	1	0	0	0	.321
Apr 25, 2009 at 0	Cal Golden Bears		1	0	0	0	0	0	0	0	0	0	0	0	0	0	0	0	0	0	0	.310
Apr 26, 2009 at 0	Cal Golden Bears	*	2	0	0	0	0	0	0	0	0	0	0	0	0	0	0	1	0	0	0	.290
Apr 29, 2009 at A	Arizona Wildcats		2	1	1	3	0	1	0	0	0	0	0	0	0	0	0	0	1	0	0	.303
May 05, 2009	San Diego Toreros		0	0	0	0	0	0	0	1	0	0	0	0	0	0	0	0	0	0	0	.303
May 06, 2009	San Diego Toreros	*	0	0	0	0	0	0	0	1	0	0	0	0	0	0	0	0	2	0	0	.303
May 08, 2009 V	Winthrop Eagles	*	5	1	1	0	0	0	0	0	0	0	0	0	0	0	0	2	11	0	0	.289
May 09, 2009 V	Winthrop Eagles	*	4	0	2	1	1	0	0	0	0	0	0	0	0	0	0	0	10	0	0	.310
May 10, 2009 V	Winthrop Eagles	*	3	0	1	0	0	0	0	0	0	0	0	0	0	0	0	1	9	0	0	.311
May 15, 2009	Oregon Ducks	*	3	1	2	0	0	0	0	0	0	1	0	0	0	0	0	0	0	0	0	.333
May 16, 2009	Oregon Ducks		2	0	2	3	0	1	0	0	0	0	0	0	0	0	0	0	0	0	0	.360
May 23, 2009 T	UCLA Bruins	*	3	1	1	0	0	0	0	1	0	0	0	0	0	0	0	0	0	0	0	.358
May 24, 2009 T	UCLA Bruins	*	0	0	0	0	0	0	0	2	0	0	0	0	0	0	0	0	0	0	0	.358
	Oral Roberts	*	2	0	0	0	0	0	0	0	0	0	0	0	0	0	1	0	0	0	0	.345
Totals		14	55	10	19	19	4	2	1	9	0	2	0	1	0	2	1	12	66	3	3	.345









#45 • Josh Spence LHP • Junior-TR • L/L • 6-1 • 170 • Victoria, Australia • St. Joseph's College/CAC

First Team All Pac-10 • All-American


Date	Opponent	GS	IP	н	R	ER	вв	so	2B	3B	HR	WP	BK	HBP	IBB	Score	W-L	sv	ERA
Feb 20, 2009	Wisconsin-Milwaukee	*	6.0	2	0	0	1	6	0	0	0	0	1	1	0	15-3	1-0	0	0.00
Feb 24, 2009	Missouri Tigers	*	7.0	6	0	0	2	13	0	1	0	0	0	0	0	3-1	2-0	0	0.00
Mar 01, 2009	Missouri Tigers	*	6.2	5	2	2	0	8	0	0	0	2	0	0	0	2-5	2-0	0	0.92
Mar 11, 2009 vs	Kansas State		4.0	3	0	0	1	5	1	0	0	0	0	1	0	12-1	3-0	0	0.76
Mar 15, 2009 vs	Kansas Jayhawks	*	4.0	6	2	2	4	4	0	1	0	0	0	0	0	12-10	3-0	0	1.30
Mar 21, 2009	Arizona Wildcats	*	7.1	5	3	3	1	10	1	0	1	0	0	0	0	7-3	4-0	0	1.80
Mar 27, 2009 at	USC Trojans	*	9.0	7	1	0	3	10	1	0	0	0	0	0	0	2-1	5-0	0	1.43
Apr 01, 2009	Cal State Fullerton		2.0	1	0	0	2	2	0	0	0	0	0	0	0	3-1	5-0	1	1.37
Apr 04, 2009 at	Washington	*	8.0	8	1	0	2	14	1	0	0	0	0	0	0	12-1	6-0	1	1.17
Apr 08, 2009 at	Arkansas		0.1	0	0	0	0	0	0	0	0	0	0	0	0	7-8	6-0	1	1.16
Apr 11, 2009	Washington State	*	8.0	7	0	0	0	10	0	0	0	0	0	1	0	11-1	7-0	1	1.01
Apr 17, 2009	Stanford Cardinal	*	7.0	8	6	5	2	7	2	0	0	0	0	4	0	14-6	8-0	1	1.56
Apr 25, 2009 at	Cal Golden Bears	*	3.1	9	6	6	4	4	1	0	0	1	0	1	0	6-10	8-1	1	2.23
May 24, 2009	UCLA Bruins	*	4.0	2	3	2	2	4	0	0	1	0	0	0	0	6-5	8-1	1	2.35
May 29, 2009	Kent State	*	3.0	5	3	1	0	2	0	0	0	0	0	0	0	17-6	8-1	1	2.37
Jun 07, 2009	Clemson	*	9.0	4	2	2	1	10	0	0	1	0	0	0	0	8-2	9-1	1	2.33
Totals	·	13	88.2	78	29	23	25	109	7	2	3	3	1	8	0	137-64	9-1	1	2.33











#3 • Jordan Swagerty

RHP/UTL • Freshman-HS • B/R • 6-2 • 170 • Sachse, Texas • Prestonwood Christian Acad.

Honorable Mention All Pac-10

2009 Game-By-Game Pitching Statistics:

Date	Opponent	GS	IP	н	R	ER	вв	so	2B	3B	HR	WP	BK	HBP	IBB	Score	W-L	sv	ERA
Feb 22, 2009	Wisconsin-Milwaukee		1.0	0	0	0	0	1	0	0	0	1	0	0	0	11-0	0-0	0	0.00
Feb 24, 2009	Missouri Tigers		0.2	0	0	0	0	0	0	0	0	0	0	0	0	3-1	0-0	1	0.00
Feb 26, 2009	Missouri Tigers		0.2	0	0	0	0	0	0	0	0	0	0	0	0	2-1	0-0	2	0.00
Mar 01, 2009	Missouri Tigers		0.2	3	3	3	0	1	1	0	1	0	1	1	0	2-5	0-1	2	9.00
Mar 07, 2009	Holy Cross		1.0	0	0	0	0	1	0	0	0	0	0	0	0	11-3	0-1	2	6.75
Mar 11, 2009 vs	Kansas State		1.1	0	0	0	0	1	0	0	0	0	0	0	0	12-1	0-1	3	5.06
Mar 14, 2009 vs	Kansas Jayhawks		1.1	0	0	0	1	3	0	0	0	0	0	0	0	2-3	0-1	3	4.05
Mar 15, 2009 vs	Kansas Jayhawks		2.0	4	5	4	0	2	0	0	1	0	0	0	0	12-10	0-1	3	7.27
Mar 22, 2009	Arizona Wildcats		1.0	3	2	2	0	2	1	0	0	0	0	0	0	23-9	0-1	3	8.38
Mar 28, 2009 at	USC Trojans		1.0	1	0	0	0	2	0	0	0	0	0	0	0	10-1	0-1	3	7.59
Mar 29, 2009 at	USC Trojans		1.0	0	0	0	0	0	0	0	0	0	0	0	0	2-8	0-1	3	6.94
Mar 31, 2009	Cal State Fullerton		1.0	1	1	1	1	0	0	0	0	0	0	1	0	5-7	0-1	3	7.11
Apr 04, 2009 at	Washington		1.0	0	0	0	1	1	0	0	0	1	0	0	0	12-1	0-1	3	6.59
Apr 08, 2009 at	Arkansas		3.1	2	0	0	2	2	0	0	0	0	0	0	1	7-8	0-1	3	5.29
Apr 12, 2009	Washington State		0.2	5	4	0	2	0	1	0	0	0	0	0	1	4-10	0-1	3	5.09
Apr 21, 2009	Hawai'i Rainbows	*	7.0	5	1	1	0	6	2	0	0	0	0	0	0	17-2	1-1	3	4.01
Apr 26, 2009 at	Cal Golden Bears		1.2	0	0	0	0	1	0	0	0	0	0	1	0	6-5	1-1	4	3.76
Apr 29, 2009 at	Arizona Wildcats		3.1	3	0	0	0	2	1	0	0	0	0	1	0	20-3	2-1	4	3.34
May 03, 2009 at	Oregon State	*	6.0	5	4	3	2	2	2	0	0	0	0	1	0	5-10	2-1	4	3.53
May 09, 2009	Winthrop Eagles	*	5.0	9	6	6	2	3	2	0	1	1	0	0	0	10-9	2-1	4	4.43
May 16, 2009	Oregon Ducks	*	6.2	8	2	2	0	8	1	0	0	2	0	0	0	10-2	3-1	4	4.18
May 23, 2009	UCLA Bruins	*	4.0	7	3	3	1	2	1	0	0	0	0	1	0	4-10	3-1	4	4.38
May 29, 2009	Kent State		4.0	7	3	3	1	7	1	0	2	1	0	0	0	17-6	4-1	4	4.55
Totals		5	55.1	63	34	28	13	47	13	0	5	6	1	6	2	207-115	4-1	4	4.55


2009 Regular Season Game-By-Game Batting Statistics:

Date	Opponent	GS	AB	R	H	RBI	2B	3B	HR	BB	IBB	SB	CS	HBP	SAC	SF	GDP	K	PO	A	E	Avg
Feb 20, 2009	Wisconsin-Milwaukee		0	0	0	0	0	0	0	1	0	0	0	0	0	0	0	0	0	0	0	.000
Feb 21, 2009	Wisconsin-Milwaukee-2		1	0	0	0	0	0	0	0	0	0	0	0	0	0	0	0	0	0	0	.000
Feb 22, 2009	Wisconsin-Milwaukee		2	0	1	2	1	0	0	0	0	0	0	0	0	0	0	0	0	1	0	.333
Feb 28, 2009	Oregon State		1	2	1	2	0	0	1	1	1	0	0	0	0	0	0	0	3	0	0	.500
Mar 01, 2009	Missouri Tigers		3	0	0	0	0	0	0	0	0	0	0	0	0	0	0	2	4	0	0	.286
Mar 05, 2009	Holy Cross		1	2	1	4	0	0	1	0	0	0	0	0	0	0	0	0	0	0	0	.375
Mar 06, 2009	Holy Cross	*	3	1	1	1	0	0	1	1	0	0	0	0	0	0	0	0	6	1	1	.364
Mar 10, 2009 vs	Kansas State	*	3	0	1	0	0	0	0	1	0	0	0	0	0	0	0	0	10	3	0	.357
Mar 11, 2009 vs	Kansas State		1	1	0	1	0	0	0	0	0	0	0	0	0	0	0	0	1	0	0	.333
Mar 14, 2009 vs	Kansas Jayhawks		1	0	0	0	0	0	0	0	0	0	0	0	0	0	0	0	1	0	1	.312
Mar 15, 2009 vs	Kansas Jayhawks		1	0	0	0	0	0	0	0	0	0	0	0	0	0	0	0	0	0	0	.294
Mar 21, 2009	Arizona Wildcats		1	1	0	0	0	0	0	1	0	0	0	0	0	0	0	0	0	0	0	.278
Mar 22, 2009	Arizona Wildcats		0	0	0	0	0	0	0	0	0	0	0	0	0	0	0	0	1	0	0	.278
Mar 28, 2009 at	USC Trojans		1	0	0	0	0	0	0	0	0	0	0	0	0	0	0	0	1	0	0	.263
Mar 29, 2009 at	USC Trojans	*	4	0	0	0	0	0	0	0	0	0	0	0	0	0	0	2	7	2	0	.217
Mar 31, 2009	Cal State Fullerton	*	3	0	0	0	0	0	0	0	0	0	0	1	0	0	0	1	10	1	0	.192
Apr 04, 2009 at	Washington		0	0	0	0	0	0	0	0	0	0	0	0	0	0	0	0	0	1	0	.192
Apr 05, 2009 at	Washington	*	4	0	0	0	0	0	0	0	0	0	0	0	0	0	1	0	0	0	0	.167
Apr 07, 2009 at	Arkansas		1	0	0	0	0	0	0	0	0	0	0	0	0	0	0	1	0	0	0	.161
Apr 08, 2009 at	Arkansas		0	0	0	0	0	0	0	0	0	0	0	0	0	0	0	0	0	1	0	.161
Apr 12, 2009	Washington State		1	0	0	0	0	0	0	0	0	0	0	0	0	0	0	1	1	0	0	.156
May 02, 2009 at	Oregon State		1	0	0	0	0	0	0	0	0	0	0	0	0	0	0	0	0	0	0	.152
May 03, 2009 at	Oregon State	*	0	0	0	0	0	0	0	0	0	0	0	0	0	0	0	0	1	0	0	.152
May 05, 2009	San Diego Toreros		1	0	0	0	0	0	0	0	0	0	0	0	0	0	0	1	0	0	0	.147
May 09, 2009	Winthrop Eagles	*	0	0	0	0	0	0	0	0	0	0	0	0	0	0	0	0	1	1	1	.147
May 16, 2009	Oregon Ducks	*	0	0	0	0	0	0	0	0	0	0	0	0	0	0	0	0	1	0	0	.147
May 23, 2009	UCLA Bruins	*	0	0	0	0	0	0	0	0	0	0	0	0	0	0	0	0	0	1	0	.147
Totals		9	34	7	5	10	1	0	3	5	1	0	0	1	0	0	1	8	48	12	3	.147









#29 • Raoul Torrez

3B • Junior-2V • R/R • 6-0 • 190 • Phoenix, Ariz. • Brophy College Prep


Honorable Mention All Pac-10

•																						
Date Oppone	nt G	S A		R	н	RBI	2B	3B	HR	BB :	IBB	SB	CS	HBP	SAC	SF	GDP	K	PO	A	E	Avg
Feb 20, 2009 Wiscon	sin-Milwaukee	*	3	3	1	0	1	0	0	1	0	1	0	1	0	0	0	1	1	4	0	.333
Feb 21, 2009 Wiscon	sin-Milwaukee-1	*	2	1	1	0	0	0	0	2	0	1	0	0	0	0	0	0	0	1	0	.400
Feb 21, 2009 Wiscon	sin-Milwaukee-2	*	2	2	1	1	1	0	0	0	0	0	0	1	0	0	0	1	0	1	1	.429
Feb 22, 2009 Wiscon	sin-Milwaukee	*	3	0	0	0	0	0	0	0	0	0	0	0	0	0	0	1	1	1	0	.300
Feb 24, 2009 Missou	ri Tigers	*	3	0	0	0	0	0	0	0	0	0	0	0	0	0	0	0	0	0	0	.231
Feb 26, 2009 Missou	ri Tigers)	0	0	0	0	0	0	0	0	0	0	0	0	0	0	0	1	0	0	.231
Feb 27, 2009 Northe	rn Illinois	*	2	1	1	0	0	0	0	1	0	0	1	0	0	0	0	0	0	5	0	.267
Feb 28, 2009 Oregon	State	*	1	0	1	1	0	0	0	0	0	0	0	0	0	0	0	0	0	3	0	.263
Mar 01, 2009 Missou	ri Tigers	*	3	0	0	0	0	0	0	0	0	0	0	0	0	0	0	1	1	1	0	.227
Mar 05, 2009 Holy 0	ross	*	L	2	1	0	0	0	0	1	0	0	0	0	1	0	0	0	0	1	0	.261
Mar 06, 2009 Holy 0	ross	*	3	1	1	0	0	0	0	0	0	0	0	0	0	0	0	1	0	1	0	.269
Mar 07, 2009 Holy 0	ross	*	3	2	1	1	0	0	0	1	0	1	0	0	0	0	0	0	1	2	0	.276
Mar 10, 2009 vs Kansas	State	*	L	0	0	0	0	0	0	1	0	1	0	0	0	0	0	0	0	4	0	.267
Mar 11, 2009 vs Kansas	State	*	5	0	2	1	0	0	0	0	0	0	0	0	0	0	0	2	1	2	0	.286
Mar 13, 2009 vs Kansas	Jayhawks	*	2	2	1	1	0	0	0	1	0	0	0	1	0	0	0	1	2	1	0	.297
Mar 14, 2009 vs Kansas		*	2	0	0	0	0	0	0	1	0	0	0	0	1	0	0	1	1	1	0	.282
Mar 15, 2009 vs Kansas	_	*	2	2	1	0	0	0	0	2	0	0	0	0	0	0	0	1	1	1	1	.293
	_	*	2	0	0	0	0	0	0	0	0	0	0	0	2	0	0	1	1	0	0	.279
•		*	1	1	2	2	1	0	0	0	0	0	0	0	0	0	0	1	0	0	0	.298
	a Wildcats	*	5	4	3	5	1	1	0	0	0	0	0	1	0	0	0	0	1	0	0	.327
Mar 27, 2009 at USC Tr				1	0	0	0	0	0	0	0	1	0	1	0	0	0	0	1	1	0	.315
Mar 28, 2009 at USC Tr	-	*	1	2	1	0	0	0	0	1	0	0	0	0	0	0	0	2	1	1	0	.310
Mar 29, 2009 at USC Tr	-			0	1	0	1	0	0	0	0	0	0	0	0	0	0	1	1	0	0	.311
•	ate Fullerton	*	1	1	1	0	0	0	0	0	0	0	0	0	0	0	0	0	0	4	0	.308
-	ate Fullerton			0	2	0	0	0	0	0	0	0	1	0	1	0	0	0	0	4	0	.324
Apr 03, 2009 at Washin			-	1	1	1	Ö	0	0	1	0	1	0	0	0	0	0	1	Ö	0	0	.319
Apr 04, 2009 at Washin				1	1	1	0	0	0	0	0	0	0	2	0	0	0	1	0	0	0	.316
Apr 05, 2009 at Washin	-	*	5	1	1	1	0	0	0	0	0	0	0	0	0	0	0	3	2	2	0	.309
Apr 07, 2009 at Arkans				0	1	0	0	0	0	0	0	1	0	0	0	0	0	1	0	0	0	.306
Apr 08, 2009 at Arkans			_	1	1	1	1	0	0	0	0	0	1	1	0	0	0	0	0	3	0	.310
-	gton State			1	0	0	0	0	0	2	0	1	0	0	0	0	0	2	1	0	0	.300
	gton State			1	1	1	0	0	0	0	0	0	0	0	0	0	0	1	0	2	1	.295
_	gton State			0	1	0	0	0	0	0	0	2	0	0	1	0	0	1	1	2	0	.293
	-			2	1	2	0	0	1	1	0	0	0	0	1	0	0	0	2	1	2	.294
-				0	0	0	0	0	0	0	0	0	0	0	0	0	0	2	1	3	0	.283
-	rd Cardinal			0	0	0	0	0	0	1	0	0	0	0	1	0	0	0	0	0	1	.278
_				1	0	1	0	0	0	2	0	0	0	0	1	0	0	0	0	1	0	.273
Apr 24, 2009 at Cal Go				0	1	0	0	0	0	0	0	0	1	0	0	0	0	3	0	0	0	.272
Apr 25, 2009 at Cal Go				1	1	0	1	0	0	0	0	0	0	0	0	0	0	2	0	2	0	.271
Apr 26, 2009 at Cal Go			_	1	2	1	0	0	0	0	0	2	1	0	0	0	0	1	1	1	0	.279
Apr 29, 2009 at Arizon			_	1	1	0	0	0	0	0	0	1	0	0	0	0	0	2	0	2	0	.278
May 01, 2009 at Oregon				1	1	0	0	0	0	0	0	1	0	0	0	0	0	2	1	4	1	.277
May 02, 2009 at Oregon			_	0	0	0	0	0	0	0	0	0	0	0	0	0	0	0	0	0	0	.275
May 03, 2009 at Oregon				0	1	0	0	0	0	1	0	1	0	0	1	0	1	0	1	3	0	.278
	ego Toreros			0	1	0	0	0	0	1	0	0	0	0	0	0	0	1	1	1	1	.275
-	ego Toreros			0	0	0	0	0	0	0	0	0	0	0	0	0	0	0	0	0	1	.273
_	op Eagles			0	0	0	0	0	0	1	0	0	0	0	0	0	0	0	0	0	0	.273
May 15, 2009 Oregon				0	1	2	0	0	0	1	0	0	1	1	0	0	0	0	0	2	0	.277
• •	Ducks			0	0	0	0	0	0	0	0	0	0	0	0	0	0	0	0	1	0	.273
	Ducks			0	1	2	0	0	0	0	0	0	0	0	1	0	0	0	0	3	0	.274
May 20, 2009 at Arizon				0	0	0	0	0	0	0	0	0	0	0	0	0	0	1	0	0	0	.265
May 24, 2009 UCLA E	a WIIdcacs			0	1	0	0	0	0	0	0	0	0	0	0	0	0	0	1	3	0	.268
May 29, 2009 Kent S				1	0	1	0	0	0	0	0	0	0	1	0	0	0	1	0	2	0	.259
_	oberts			0	0	0	0	0	0	0	0	0	0	0	0	0	0	2	0	1	0	.256
Jun 06, 2009 Clemso				0	1	0	0	0	0	0	0	0	0	0	0	0	0	1	0	1	0	.256
Jun 07, 2009 Clemso	11			0	0	0	0	0	0	0	0	0	0	1	0	0	0	2	0	0	0	.250
Totals		1 16			42	26	7	1	1	23	0	15	6	11	11	0	1	45	27	79	9	.250
	3			•		20	,	_	_	23	0	13	U			U	_	13	2,	, ,	,	• = 30









#30 • Riccio Torrez

INF • Freshman-HS • R/R • 6-0 • 195 • Phoenix, Ariz. • Brophy College Prep

Honorable Mention All Pac-10

Feb 21, 2009 Wisconsin-Milvaukee	Date	Opponent	GS	AB	R	н	RBI	2В	3в	HR	вв	IBB	SB	CS	HBP	SAC	SF	GDP	ĸ	PO	A	E	Avg
Feb 24, 2009 Missouri Tigers	Feb 20, 2009	Wisconsin-Milwaukee		0	-		-	0		-	1	0	1		-	0		-	-	0	-	0	
Feb 24, 2009 Missouri Tigers	•				2								1		-							1	
Mar 01, 2009 Missouri Tigers	Feb 22, 2009	Wisconsin-Milwaukee	*	2	0	1	2	0	1	0	0	0	0	0	0	0	1	0	0	0	1	0	.333
Mar 05, 2009 Holy Cross	Feb 24, 2009	Missouri Tigers	*	2	0	0	0	0	0		0	0	0	0	0	0		0	1	0	-	0	.250
Mar 06, 2009	•	Missouri Tigers					-					-	0	-				-				-	
Nam 70, 2009 w Kansas State	Mar 05, 2009	Holy Cross		0	0			0	0		0	0	0	0	-	0		0	-			0	
Mar 1, 1, 2009 ve Kansas State	Mar 06, 2009	Holy Cross	*		0		-	0	0	-	0	0	0					-				-	.154
Mar 11, 2009 ve Kansas State	Mar 07, 2009	Holy Cross		2	0		-	0	0			•	0									-	
Mar 14, 2009 ve Kansas Jayhawke	-						0	0	0		0	-	0									-	
Mar 14, 2009 vs Kansas Jayhawks	Mar 11, 2009 vs	Kansas State	*						1		-	-	0			-		-	-			_	
Mar 15, 2009 vs Kansas Jayhawke Mar 20, 2009 Articona Wildcats Mar 20, 2009 Articona Wildcats Mar 20, 2009 Articona Wildcats Mar 21, 2009 Articona Wildcats Mar 22, 2009 Articona Wildcats Mar 22, 2009 Articona Wildcats Mar 22, 2009 Articona Wildcats Mar 23, 2009 Articona Wildcats Mar 24, 2009 Articona Wildcats Mar 25, 2009 Articona Wildcats Mar 26, 2009 Articona Wildcats Mar 27, 2003 at USC Trojans Mar 27, 2003 at USC Trojans Mar 27, 2003 at USC Trojans Mar 28, 2009 at USC Trojans Mar 28, 2009 Articona Wildcats Mar 29, 2009 Articona Wildcats Mar 20, 200	-	-										-										-	
Mar 22, 2009 Arisona Wildcats	Mar 14, 2009 vs	Kansas Jayhawks	*	3	0			0	0		0	0	0	0		0		0	0			-	.370
Mar 21, 2009 Arisona Wildcats	Mar 15, 2009 vs	Kansas Jayhawks	*	4	2	-	-	1	0			0	0	-	-	0		-	-		-	-	
Mar 22, 2009 a Liscona Wildcats	Mar 20, 2009	Arizona Wildcats	*	4	0	1	1	0	0	0	0	0	0	0	0	0	0	0	3	6		0	.400
Mar 27, 2009 at USC Trojans	Mar 21, 2009	Arizona Wildcats	*		-			0	0		0	0	0									-	
Mar 28, 2009 at USC Trojans	Mar 22, 2009	Arizona Wildcats	*	1	0	0	1	0	0	-	0	0	0	0	0	0		0	0	2		0	.359
Mar 29, 2009 at USC Trojans	Mar 27, 2009 at	USC Trojans	*	4	0	0	0	0	0	0	0	0	0	0	0	0	0	0	1	10	0	1	.326
Mar 31, 2009 Cal State Fullerton	Mar 28, 2009 at	USC Trojans	*	3	0	0	0	0	0	0	1	0	0	0	0	0	0	0	2	11	0	0	.304
Apr 01, 2009 Cal State Fullerton	Mar 29, 2009 at	USC Trojans		1	0	0	0	0	0	0	0	0	0	0	0	0	0	0	0	0	0	0	.298
Apr 03, 2009 at Washington	Mar 31, 2009	Cal State Fullerton		0	0		0	0	0		0	0	0					0	0	1		-	
Apr 04, 2009 at Washington	Apr 01, 2009	Cal State Fullerton	*	3	0	1	0	0	0	0	0	0	0	0	0		0	0	1	13		1	.300
Apr 07, 2009 at Arkansas	Apr 03, 2009 at	Washington	*	3	0	2	0	2	0	0	1	0	0	0	0		0	0	-			0	.321
Apr 06, 2009 at Arkansas	Apr 04, 2009 at	Washington	*	4	0	1	1	0	0	0	0	0	0	0	0	1	0	0	2	5	0	0	.316
Apr 10, 2009 Mashington State	Apr 07, 2009 at	Arkansas	*	3	0	1	0	0	0	0	1	0	0	0	0	0	0	0	1	9	0	0	.317
Apr 11, 2009 Washington State	Apr 08, 2009 at	Arkansas		1	0	0	0	0	0	0	0	0	0	0	0	0	0	0	1	0	0	0	.311
Apr 12, 2009 Washington State	Apr 10, 2009	Washington State	*	4	1	2	2	0	0	1	0	0	0	0	0	0	0	0	2	10		0	.323
Apr 17, 2009 Stanford Cardinal * 4 1 0 0 0 0 0 0 1 0 0 0 0 0 0 0 1 1 5 0 0 0 301 Apr 18, 2009 Stanford Cardinal * 3 0 1 0 0 0 0 0 0 0 0 0 0 0 0 0 0 0 0 0	Apr 11, 2009	Washington State		2	0	0	0	0	0	0	0	0	0	0	0	0	0	0	1	0	0	0	.313
Apr 18, 2009 Stanford Cardinal * 3 0 1 0 0 0 0 0 0 0 0 0 0 0 0 0 0 0 0 0	Apr 12, 2009	Washington State	*	2	1	1	0	0	0	0	0	0	0	0	0	0	0	0	0	7	0	0	.319
Apr 21, 2009	Apr 17, 2009	Stanford Cardinal	*	4	1	0	0	0	0	0	1	0	0	0	0	0	0	1	1	5	0	0	.301
Apr 25, 2009 at Cal Golden Bears	Apr 18, 2009	Stanford Cardinal	*	3	0	1	0	0	0	0	0	0	0	0	0	0	0	0	2	4	1	0	.303
Apr 26, 2009 at Cal Golden Bears	Apr 21, 2009	Hawai'i Rainbows		1	1	1	3	0	0	1	0	0	0	0	0	0	0	0	0	0	1	0	.312
Apr 29, 2009 at Arizona Wildcats	Apr 25, 2009 at	Cal Golden Bears		3	0	0	0	0	0	0	0	0	0	0	0	0	0	1	1	3	1	0	.300
May 01, 2009 at Oregon State	Apr 26, 2009 at	Cal Golden Bears	*	2	0		1	1	0	0	2	0	0	0	0	0	0	0	0	4		0	.305
May 02, 2009 at Oregon State	Apr 29, 2009 at	Arizona Wildcats	*	4	1	1	4	0	0	1	0	0	0	0	0	0	0	0	1	9	1	0	.302
May 03, 2009 at Oregon State	May 01, 2009 at	Oregon State	*	_	0			0	0		0	0	0	0		0		0				0	
May 05, 2009 San Diego Toreros * 2 0 0 0 0 0 0 0 0 0 0 0 0 0 0 0 0 0 0	May 02, 2009 at	Oregon State	*	_	0	-	-	0	0	-	0	0	0	0	-	0	-	1	0	11		0	.287
May 06, 2009 San Diego Toreros 2 1 1 1 1 1 0 0 0 0 0 0 0 0 0 0 0 0 0 0	May 03, 2009 at	Oregon State	*	-	2	_	_	1	0	-	0	0	0	0	0	0	-	0	0	12		0	
May 15, 2009 Oregon Ducks	May 05, 2009	San Diego Toreros	*	2	0	0	0	0	0	0	0	0	0	0	0	0	0	0	0	3	0	0	.287
May 16, 2009 Oregon Ducks * 3 2 2 2 0 0 1 2 0<	May 06, 2009	San Diego Toreros		2	1	1	1	1	0	0	0	0	0	0	0	0	0	0	0	4	0	1	.291
May 17, 2009 Oregon Ducks * 2 0 0 0 0 0 0 2 0 0 0 1 0 0 0 1 13 1 0 .292 May 20, 2009 at Arizona Wildcats * 4 1 3 4 0 0 1 1 0 0 0 0 0 0 0 0 0 0 1 1 0 0 308 May 22, 2009 UCLA Bruins * 3 1 0 1 0 0 0 0 1 0 0 0 0 0 0 0 0 0 2 12 1 0 .308 May 23, 2009 UCLA Bruins * 3 0 1 0 0 0 0 0 0 0 0 0 0 0 0 0 0 0 1 1 0 0 .3001 May 24, 2009 UCLA Bruins * 2 0 1 1 0 0 0 0 0 0 0 0 0 0 0 0 0 0 1 1 0 0 .3011 May 24, 2009 UCLA Bruins * 2 0 1 1 0 0 0 0 0 0 0 0 0 0 0 0 0 1 1 0 0 .3011 May 29, 2009 Kent State * 4 1 1 1 1 0 0 0 0 0 0 0 0 0 0 1 1 0 0 5 0 0 .3022 May 30, 2009 Oral Roberts * 3 1 0 0 0 0 0 0 0 0 0 0 0 0 1 1 0 0 5 0 0 .3022 May 31, 2009 Oral Roberts * 4 1 1 1 1 0 0 0 0 0 0 0 0 0 0 0 0 0 0 0	May 15, 2009	Oregon Ducks	*					0	0		-	•	1									-	
May 20, 2009 at Arizona Wildcats	May 16, 2009	Oregon Ducks	*		2			0	0			0	0			0		-		8		-	
May 22, 2009 UCLA Bruins * 3 1 0 1 0 0 0 1 0 0 0 0 0 0 0 0 2 12 1 0 .300 May 23, 2009 UCLA Bruins * 3 0 1 0 0 0 0 0 0 0 0 0 0 0 0 0 0 0 1 0 .301 May 24, 2009 UCLA Bruins * 2 0 1 1 0 0 0 0 0 0 0 0 1 1 0 0 0 0 1 1 0 0 .301 May 29, 2009 Kent State * 4 1 1 1 1 0 0 0 0 0 0 0 0 1 1 0 0 1 7 0 0 .302 May 30, 2009 Oral Roberts * 3 1 0 0 0 0 0 0 0 0 0 0 0 1 1 0 0 1 7 0 0 .295 May 31, 2009 Oral Roberts * 4 1 1 1 0 0 0 0 0 0 0 0 0 0 0 0 0 0 0 0	May 17, 2009	Oregon Ducks	*	2	0	-	0	0	0	-	2	0	0	0		0	-	0	_	13		0	.292
May 23, 2009 UCLA Bruins * 3 0 1 0 0 0 0 0 0 0 0 0 0 0 0 0 0 0 10 1 0 .301 May 24, 2009 UCLA Bruins * 2 0 1 1 0 0 0 0 0 0 0 0 1 1 0 0 0 13 0 0 .304 May 29, 2009 Kent State * 4 1 1 1 0 0 0 0 0 0 0 0 0 1 1 0 0 5 0 0 .302 May 30, 2009 Oral Roberts * 3 1 0 0 0 0 0 0 0 0 0 0 0 1 0 0 1 7 0 0 .295 May 31, 2009 Oral Roberts * 4 1 1 1 0 0 0 0 0 0 0 0 0 0 0 0 0 0 0 0	May 20, 2009 at	Arizona Wildcats	*	4	1	3	4	0	0	1	1	0	0	0	0	0	0	0	0	10	1	0	.308
May 24, 2009 UCLA Bruins * 2 0 1 1 0 0 0 0 0 0 0 0 0 0 0 0 0 1 1 0 0 0 0 304 May 29, 2009 Kent State * 4 1 1 1 0 0 0 0 0 0 0 0 0 0 0 0 0 0 0 1 1 0 0 5 0 0 302 May 30, 2009 Oral Roberts * 3 1 0 0 0 0 0 0 0 0 0 0 0 0 0 0 0 0 1 7 0 0 0 295 May 31, 2009 Oral Roberts * 4 1 1 1 0 0 0 0 0 0 0 0 0 0 0 0 0 0 0 0	May 22, 2009	UCLA Bruins	*	3	1	0	1	0	0	0	1	0	0	0	0	0	0	0	2	12	1	0	.300
May 29, 2009 Kent State	May 23, 2009	UCLA Bruins	*		0		0	0	0		0	0	0	0				0	0	10		0	.301
May 30, 2009 Oral Roberts * 3 1 0 0 0 0 0 0 0 0 0 0 0 0 0 1 7 0 0 0.295 May 31, 2009 Oral Roberts * 4 1 1 1 1 0 0 0 0 0 0 0 0 0 0 0 0 1 5 0 0 .294 Jun 07, 2009 Clemson * 5 0 2 1 0 0 0 0 0 1 0 0 0 0 0 0 0 9 0 0 .298	May 24, 2009	UCLA Bruins	*	2	0	1	1	0	0	0	0	0	0	0	1	1	0	0	0	13	0	0	.304
May 31, 2009 Oral Roberts * 4 1 1 1 0 0 0 0 0 0 0 0 0 0 0 0 1 5 0 0.294 Jun 07, 2009 Clemson * 5 0 2 1 0 0 0 0 0 1 0 0 0 0 0 0 0 9 0 0.298	May 29, 2009	Kent State	*	4	1	1	1	0	0	0	0	0	0	0	0	0	1	1	0	5	0	0	.302
<u>Jun 07, 2009 Clemson * 5 0 2 1 0 0 0 0 0 1 0 0 0 0 0 9 0 0 .298</u>	May 30, 2009	Oral Roberts	*	3	1	0	0	0	0	0	0	0	0	0	0	1	0	0	1	7	0	0	.295
	May 31, 2009	Oral Roberts	*	4	1	1	1	0	0	0	0	0	0	0	0	0	0	0	1	5	0	0	.294
Totals 38 141 24 42 37 8 2 6 16 0 4 0 6 5 2 5 34 276 25 5 .298	Jun 07, 2009	Clemson	*	5	0	2	1		0		0	0	1	0					0	9	0	0	.298
	Totals		38	141	24	42	37	8	2	6	16	0	4	0	6	5	2	5	34	276	25	5	.298









#25 • Zach Wilson

INF • Freshman-HS • R/R • 6-1 • 200 • Long Beach, Calif. • Wilson

2009 Regular Season Game-By-Game Statistics:

Date Opponent	GS	AB	R	н	RBI	2B	3B	HR	BB	IBB	SB	CS	HBP	SAC	SF	GDP	K	PO	A	E	Avg
Feb 20, 2009 Wisconsin-Milwauk	ee	1	0	0	0	0	0	0	0	0	0	0	0	0	0	0	0	0	0	0	.000
Feb 21, 2009 Wisconsin-Milwauk	ee-1	1	0	0	0	0	0	0	0	0	0	0	0	0	0	0	0	0	0	0	.000
Feb 21, 2009 Wisconsin-Milwauk	ee-2	2	1	2	0	0	1	0	0	0	0	0	0	0	0	0	0	0	0	0	.500
Feb 22, 2009 Wisconsin-Milwauk	ee *	1	0	0	0	0	0	0	1	0	0	0	0	0	0	0	1	0	0	0	.400
Feb 27, 2009 Northern Illinois		1	0	0	0	0	0	0	0	0	0	0	0	0	0	0	1	0	0	0	.333
Feb 28, 2009 Oregon State	*	2	1	2	0	0	0	0	1	0	0	0	0	1	0	0	0	0	0	0	.500
Mar 01, 2009 Missouri Tigers	*	2	0	0	0	0	0	0	1	0	0	0	0	0	0	0	1	0	0	0	.400
Mar 05, 2009 Holy Cross	*	2	0	2	2	0	0	0	1	0	0	0	0	0	0	0	0	0	0	0	.500
Mar 06, 2009 Holy Cross	*	4	1	1	2	1	0	0	0	0	0	0	0	0	0	0	1	0	0	0	.438
Mar 07, 2009 Holy Cross	*	1	0	0	0	0	0	0	0	0	0	0	0	0	0	0	0	0	0	0	.412
Mar 10, 2009 vs Kansas State		1	0	0	0	0	0	0	0	0	0	0	0	0	0	0	0	0	0	0	.389
Mar 11, 2009 vs Kansas State	*	2	0	1	0	0	0	0	0	0	0	0	0	0	0	0	0	0	0	0	.400
Mar 13, 2009 vs Kansas Jayhawks	*	4	0	1	0	0	0	0	0	0	0	0	0	0	0	0	1	0	0	0	.375
Mar 14, 2009 vs Kansas Jayhawks	*	3	0	0	0	0	0	0	0	0	0	0	0	0	0	0	1	0	0	0	.333
Mar 15, 2009 vs Kansas Jayhawks	*	2	0	1	0	0	0	0	0	0	0	0	0	0	0	0	0	0	0	0	.345
Mar 20, 2009 Arizona Wildcats	*	3	1	1	0	0	0	0	0	0	0	0	1	0	0	1	1	0	0	0	.344
Mar 21, 2009 Arizona Wildcats	*	1	0	1	0	0	0	0	1	0	0	0	0	0	0	0	0	0	0	0	.364
Mar 22, 2009 Arizona Wildcats	*	4	1	1	2	1	0	0	1	0	0	0	0	0	0	0	1	0	0	0	.351
Mar 27, 2009 at USC Trojans	*	2	0	0	0	0	0	0	0	0	0	0	0	0	0	0	0	0	0	0	.333
Mar 28, 2009 at USC Trojans	*	4	0	1	0	0	0	0	0	0	0	0	0	0	0	0	0	0	0	0	.326
Mar 29, 2009 at USC Trojans	*	2	0	1	0	1	0	0	0	0	0	0	1	0	0	0	1	0	0	0	.333
Mar 31, 2009 Cal State Fullert	on	1	0	0	0	0	0	0	0	0	0	0	0	0	0	0	0	0	0	0	.326
Apr 01, 2009 Cal State Fullert	on *	3	0	0	0	0	0	0	0	0	0	0	1	0	0	0	1	0	0	0	.306
Apr 03, 2009 at Washington		3	0	0	0	0	0	0	0	0	0	0	0	0	0	0	0	0	0	0	.288
Apr 07, 2009 at Arkansas	*	3	0	1	0	0	0	0	0	0	0	0	0	0	0	0	1	0	0	0	.291
Apr 12, 2009 Washington State	*	2	1	1	0	0	0	0	0	0	0	0	0	0	0	0	0	0	0	0	.298
Apr 18, 2009 Stanford Cardinal	. *	3	0	0	0	0	0	0	0	0	0	0	0	0	0	0	0	0	0	0	.283
Apr 19, 2009 Stanford Cardinal	. *	2	0	1	0	0	0	0	0	0	0	0	0	0	0	0	0	0	0	0	.290
Apr 21, 2009 Hawai'i Rainbows		1	0	0	0	0	0	0	0	0	0	0	0	0	0	0	0	0	0	0	.286
Apr 26, 2009 at Cal Golden Bears		1	0	0	0	0	0	0	0	0	0	0	0	0	0	0	1	0	0	0	.281
May 01, 2009 at Oregon State	*	3	0	1	1	0	0	0	0	0	0	0	0	0	1	0	1	0	0	0	.284
May 02, 2009 at Oregon State		1	0	0	0	0	0	0	0	0	0	0	0	0	0	0	1	0	0	0	.279
May 05, 2009 San Diego Toreros	*	1	1	1	0	0	0	0	0	0	0	0	0	0	0	0	0	0	0	0	.290
May 10, 2009 Winthrop Eagles	*	4	0	1	1	0	0	0	0	0	0	0	0	0	0	0	1	0	0	0	.288
May 20, 2009 at Arizona Wildcats	*	2	0	0	0	0	0	0	0	0	0	0	0	0	0	0	1	0	0	0	.280
May 22, 2009 UCLA Bruins	*	3	0	0	0	0	0	0	0	0	0	0	0	0	0	0	2	0	0	0	.269
Totals	26	78	7	21	8	3	1	0	6	0	0	0	3	1	1	1	18	0	0	0	.269










#46 • Andy Workman

OF • Sophomore-1V • R/R • 6-2 • 195 • Chandler, Ariz. • Hamilton HS

First Team Academic All Pac-10

2009 Regular Season Game-By-Game Statistics:

Date Opponent	GS	AB	R	н	RBI	2B	3В	HR	BB	IBB	SB	CS	HBP	SAC	SF	GDP	K	PO	A	E	Avg
Feb 20, 2009 Wisconsin-Milwaukee		0	0	0	0	0	0	0	0	0	0	0	1	0	0	0	0	0	0	0	.000
Feb 21, 2009 Wisconsin-Milwaukee-	1	0	1	0	0	0	0	0	0	0	0	0	1	0	0	0	0	0	0	0	.000
Feb 21, 2009 Wisconsin-Milwaukee-	2	1	0	0	0	0	0	0	0	0	0	0	1	0	0	0	1	0	0	0	.000
Feb 22, 2009 Wisconsin-Milwaukee		1	0	0	0	0	0	0	0	0	0	0	0	0	0	0	0	0	0	0	.000
Feb 27, 2009 Northern Illinois		1	0	0	0	0	0	0	0	0	0	0	0	0	0	0	1	0	0	0	.000
Mar 01, 2009 Missouri Tigers		0	0	0	0	0	0	0	0	0	0	0	0	0	0	0	0	0	0	0	.000
Mar 05, 2009 Holy Cross		1	0	0	1	0	0	0	1	0	0	0	0	0	0	0	0	0	0	0	.000
Mar 06, 2009 Holy Cross	*	5	0	3	4	1	0	0	0	0	0	0	0	0	0	0	0	1	0	0	.333
Mar 07, 2009 Holy Cross	*	4	2	2	1	1	0	0	1	0	0	0	0	0	0	0	0	2	0	0	.385
Mar 10, 2009 vs Kansas State	*	4	0	1	0	0	0	0	0	0	0	0	0	0	0	0	0	0	0	0	.353
Mar 11, 2009 vs Kansas State	*	4	0	1	0	0	0	0	0	0	0	0	0	0	0	0	2	1	0	0	.333
Mar 13, 2009 vs Kansas Jayhawks		1	1	1	1	0	0	0	0	0	0	0	0	0	0	0	0	0	0	0	.364
Mar 22, 2009 Arizona Wildcats	*	2	1	0	0	0	0	0	0	0	0	0	1	0	0	0	1	1	0	0	.333
Mar 29, 2009 at USC Trojans		1	0	0	0	0	0	0	0	0	0	0	0	0	0	0	0	0	0	0	.320
Mar 31, 2009 Cal State Fullerton		0	0	0	0	0	0	0	0	0	0	0	0	0	0	0	0	0	0	0	.320
Apr 01, 2009 Cal State Fullerton	*	2	1	2	0	1	0	0	1	0	0	0	0	0	0	0	0	0	0	0	.370
Apr 04, 2009 at Washington	*	1	1	1	0	1	0	0	1	0	0	0	0	0	0	0	0	0	0	0	.393
Apr 05, 2009 at Washington	*	3	2	1	0	0	0	0	1	0	1	0	0	0	0	0	0	1	0	0	.387
Apr 07, 2009 at Arkansas		1	0	0	0	0	0	0	0	0	0	0	0	0	0	0	1	1	0	0	.375
Apr 12, 2009 Washington State	*	2	0	0	0	0	0	0	0	0	0	1	0	0	0	1	0	0	0	0	.353
Apr 18, 2009 Stanford Cardinal		0	0	0	0	0	0	0	1	0	0	0	0	0	0	0	0	0	0	0	.353
Apr 19, 2009 Stanford Cardinal	*	1	0	0	0	0	0	0	2	0	0	0	0	0	0	0	0	1	0	0	.343
Apr 21, 2009 Hawai'i Rainbows		1	0	0	0	0	0	0	0	0	0	0	0	0	0	0	1	0	0	0	.333
Apr 24, 2009 at Cal Golden Bears		1	0	0	0	0	0	0	0	0	0	0	0	0	0	0	1	0	0	0	.324
Apr 25, 2009 at Cal Golden Bears		1	0	0	0	0	0	0	1	0	0	0	0	0	0	0	0	0	0	0	.316
Apr 26, 2009 at Cal Golden Bears		1	1	0	0	0	0	0	1	0	0	0	0	0	0	0	1	0	0	0	.308
Apr 29, 2009 at Arizona Wildcats	*	1	0	0	0	0	0	0	0	0	0	0	0	0	0	0	0	1	0	0	.300
May 01, 2009 at Oregon State	*	2	0	0	0	0	0	0	0	0	0	0	0	0	0	0	0	1	0	0	.286
May 02, 2009 at Oregon State		0	0	0	0	0	0	0	0	0	0	0	0	0	0	0	0	1	0	0	.286
May 09, 2009 Winthrop Eagles		1	0	1	0	0	0	0	0	0	0	1	0	0	0	0	0	0	0	1	.302
May 20, 2009 at Arizona Wildcats	*	5	1	1	0	0	0	0	0	0	1	0	0	0	0	0	0	3	0	1	.292
May 23, 2009 UCLA Bruins		0	0	0	0	0	0	0	0	0	0	0	0	0	0	0	0	0	0	0	.292
Totals	13	48	11	14	7	4	0	0	10	0	2	2	4	0	0	1	9	14	0	2	.292



#15 • Brandon Magee OF • Freshman-HS • L/R • 6-0 • 230 • Corona, Calif. • Centennial

2009 Regular Season Game-By-Game Statistics:

Date	Opponent	GS	AB	R	H	RBI	2B	3B	HR	BB	IBB	SB	CS	HBP	SAC	SF	GDP	K	PO	A	E	Avg
Feb 20, 2009	Wisconsin-Milwaukee		2	0	0	0	0	0	0	0	0	0	0	0	0	0	0	1	0	0	0	.000
Feb 21, 2009	Wisconsin-Milwaukee-2		0	1	0	0	0	0	0	0	0	0	0	1	0	0	0	0	0	0	0	.000
Feb 22, 2009	Wisconsin-Milwaukee		1	0	0	0	0	0	0	0	0	0	0	0	0	0	0	1	0	0	0	.000
Mar 05, 2009	Holy Cross		1	0	0	0	0	0	0	0	0	0	0	0	0	0	0	1	0	0	0	.000
Mar 06, 2009	Holy Cross		1	0	0	0	0	0	0	1	0	0	0	0	0	0	0	1	0	0	0	.000
Mar 07, 2009	Holy Cross		1	0	0	0	0	0	0	0	0	0	0	0	0	0	0	0	0	0	0	.000
Mar 13, 2009 vs	Kansas Jayhawks		1	0	0	0	0	0	0	0	0	0	0	0	0	0	0	1	0	0	0	.000
Mar 22, 2009	Arizona Wildcats		0	1	0	0	0	0	0	1	0	0	0	0	0	0	0	0	0	0	0	.000
Mar 29, 2009 at	USC Trojans		1	0	0	0	0	0	0	0	0	0	0	0	0	0	0	1	0	0	0	.000
Mar 31, 2009	Cal State Fullerton		1	0	0	0	0	0	0	0	0	0	0	0	0	0	0	1	0	0	0	.000
May 08, 2009	Winthrop Eagles		1	1	0	0	0	0	0	0	0	0	0	1	0	0	0	1	0	0	0	.000
May 09, 2009	Winthrop Eagles		1	0	0	0	0	0	0	0	0	0	0	0	0	0	0	1	0	0	0	.000
May 23, 2009	UCLA Bruins		1	0	0	0	0	0	0	0	0	0	0	0	0	0	0	1	0	0	0	.000
Totals		0	12	3	0	0	0	0	0	2	0	0	0	2	0	0	0	10	0	0	0	.000

